# CLAREMONT FOOTBALL CLUB

SULLIVAN

Hertz

# 2024 ANATUAL REPORT FINANCIAL REPORT & BALANCE SHEET



# **REVO** FITNESS STADIUM



# **Claremont Football Club (Inc) 2024 Annual General Meeting**

Financial Statements and Balance Sheet to be presented to the Members at the Annual General Meeting. This will be held at the Claremont Football Club (3 Davies Road, Claremont) on Thursday 12th December 2024 at 5:00pm

- 1. WELCOME & APOLOGIES
- 2. MINUTES OF PREVIOUS MEETING
- 3. PRESIDENT'S REPORT
- 4. RETURNING OFFICER'S REPORT
- 5. FINANCE REPORT

- 6. APPOINTMENT OF AUDITOR FOR NEXT FINANCIAL YEAR
- 7. FOOTBALL REPORT
- 8. RECOMMENDATIONS FOR AWARDS
- 9. GENERAL BUSINESS

# 2024 CLAREMONT FOOTBALL CLUB BOARD



**Darcy Coffey** CEO



**Grant Povey** President



**Brian Beresford** Vice President



**Tim Sullivan** Director



**Rachel Asquith** Director



**Tony Evans** Director

# 2024 BOARD MEMBERS

From 2024 AGM Meeting - Total of 11 Monthly Meetings

- Grant Povey (P) Brian Beresford (VP) **Rachel Asquith Tony Evans Jenny Rogers Jeremy Sims** Tim Sullivan
- 11 Meetings 10 Meetings 9 Meetings 9 Meetings 10 Meetings 10 Meetings

# **CLUB OFFICE STAFF**

**Darcy Coffey** Chief Executive Officer

Lisa MacNeill Finance Manager

**Kepler Bradley** Football Operations Manager

Jordan Smith Talent Manager

10 Meetings

Lucinda Fransen Administration

Emma Woods Functions & Events

Callum O'Sullivan Bar Manager

Pat Coffey **Facilities Manager** 



**Jenny Rogers** Director

**Jeremy Sims** Director

PATRONAGE

PATRON

- **VICE PATRONS**
- Ken Casellas Sue Knowles Anne Kyle Ross Ledger AM Errol Marron John O'Connell
- Peter Laurance A.O
- Ian Oldfield David Pye **Kevin Somes** 
  - Paul Sullivan
  - Ken Venables

April Carey Marketing & Partnerships

Jack Schwarze WAFLW & Youth Programs

Lachlan Davis Talent Pathway Assistant

Alex Zulberti Participation Officer (WAFC)

# FOOTBALL STAFF

LEAGUE HEAD COACH	Ashley Prescott	WAFLW HEAD COACH		Jack Schwarze		
LEAGUE ASSISTANT COACHES	Anthony Jones Glen McCallum Tony Walters Ben Dyer	WAFLW ASSISTANT COACHES		Beau McCormack Kate Orme Claire Ortlepp Amanda Robertson Charmaine Rogers		
RESERVES HEAD COACH	Darren Harper	ROGERS CUP HEAD COACH		Natalie Szelid		
RESERVES ASSISTANT COACHES	Damien Crimmins Mark Cossom	ROGERS CUP ASSISTANT COACHES		Jasmine Cookson Lucinda Fransen		
COLTS HEAD COACH	Ricki Smith	S&C STAFF		Daniel Kadlec		
COLTS ASSISTANT COACHES	Sam Bevan Jack Bradshaw Andie Fagan Ritchie Hore	MEDICAL STAFF		Rhianna Burgess Teagan Headley Dr Claire Plint		
	Adam Spencer Owen Thomas	& TRAINERS	TRAINERS		Elly Crowhurst Ben Darcy-Evans Jess Loxton	
S&C STAFF	Jake Shaw Michael Dobbin Mika Berman Maya Burnett	SUPPORT STAFF		Julian Piz Alice Sun Alana Bai	nmerscales	
	Lucinda Fransen	JULI OKT JIAN		Paige Hamilton-Smith Cindy Farosini		
MEDICAL STAFF & TRAINERS	Dr Lionel Lim Anthony McEvoy Chloe Phelps Bon Buchforth	Jodi Mills Darren Rosenberg Zoe Spanghero			osenberg	
	Ben Rushforth Katie Hanrahan Beth Ewens Elly Crowhurst Ebony Jones Christian Kerr Sophie Miller Lauren Prosser Lily Quinlivan Alan Seager Paige Walley	MONDAY CREW - Keith Byers Pat Coffey Ed Coyle Ron Dingwall Bob Edmiston Dale Edwards John Fairbrass Bev Gascoigne Garry Gascoigne Ian Haggerty	Tom James Phil McGann Malcolm McKercher Shirley Medcalf Carol Millband Keith Millband Trevor Naulls Frank O'Connell e John O'Connell Pam O'Connell		Wayne Reynolds Helen Rutherford Peter Scanlan Jeremy Sims Kerry Sprigg Don Sutherland Phil Sutton Geoffrey Thomas Ken Venables Andrew Webster Graemme Weston	
SUPPORT STAFF	Steve Allsop Matthew Angus Matthew Arthurson	Garry Hill	TEE Heidi Hardisty Pam Case Marani Hutton Vicki Eng Vicki McClements Anne Ma Ann Willis Kaye Mas Gabrielle Woodcock ND OFFICIALS ASSOCIATION Warren Ralph Barry Beecroft REASURER Graham Moss		Murray Willis	
	Ryan Clune Ed Coyle Jack Denton Jason Kneebone Keith Millband Trevor Naulls Stephen Platt Jacob Shaw Bern Willett Leon Wilson Shane Yardley	Carol Millband Bev Gascoinge Garry Gascoinge Carole Presnell Helen Rutherford <b>PAST PLAYERS AN</b> PRESIDENT VICE PRESIDENT CO-PATRON & TR SECRETARY/REGIS CO-PATRON COMMITEE			alph croft Aoss y onnell	

Ē



# **PRESIDENT'S REPORT** GRANT POVEY

When I reflect on what makes the Claremont Football Club so special and when we think about the season gone by, one word that stands out to me is resilience. Every single stakeholder-players, coaches, staff, supporters and volunteers — have demonstrated resilience in ways that are truly remarkable. Whether it was fighting through tough games, pushing through injuries, or bouncing back from disappointments, this club doesn't give up. We were bottom of the ladder after 5 rounds. It's in our DNA to rise again.

What makes Claremont strong is the connection we share. The bond between teammates, the sense of unity in the locker room, and the unwavering support from our community—all of these are what drive our success on and off the field. Football may be the reason we come together, but it's this connection that makes us a family. That connection isn't something you can fake, and it's something we're deeply proud of.

And what a calibre of people we have at this club. What stands out even more is the character of the individuals who represent the Board, who are employees, who wear the guernsey in our Women's and Men's coaches, sides, our medical staff, volunteers. It's the way everyone carries yourselves when no one's watching, how we encourage a teammate when they're down, or how we represent this club with pride in the community. We set the standard high, we play our role.

Care is at the heart of everything we do. We care about each other as teammates, as individuals, and as a community. When we talk about winning, we don't just mean on the scoreboard. We mean winning by the way we look out for each other, by making sure we're all doing our best—whether it's on the field, or in life. That's what makes Claremont different. This isn't just a football club; it's a place where people genuinely care about one another.

And these are the values that will continue to drive this club forward.





I would like to make special mention to my fellow Board members for their support, not only of me, but each other. We encourage strong opinions; we encourage to think outside the square. We are committed to the Club's values.

A massive thanks to Darcy our CEO and the staff for their magnificent contributions during the season. We had record sponsorship this year, which helped the Club to achieve an outstanding financial result, with an operating surplus of approximately \$240,000, which significantly exceeded our budget.

Well done to our Senior Coach, Ash Prescott, for nearly getting us there and being prepared to change a few things, which turned the season around.

Congratulations to Darren Harper and the Development Team for getting to a Grand Final with a group of very young players. To Jack and our entire WAFLW program we are certainly industry leaders in this space and well done on a nail-biting premiership win.

Congrats to Ricki Smith and the Colts boys on their flag also. We had 5 players drafted into the AFL in '24, congratulations to Cody Angove, Hugh Boxshall, Will Hayes, Hamish Davis and Aiden Riddle. Claremont is the ranked 4th nation wide in producing AFL players. To be one of the strongest clubs in Australia in providing AFL talent is something we are very proud of.

And last but not least, the Club was able to claim the Rodriguez shield in 2024 for the best cumulative results across all our men's and women's programs. This is yet another strong indicator we are in a fantastic position as an organisation.

I look forward to seeing you at the Club in 2025

# LOOKING FOR THE PERFECT SPACE TO HIRE?

The expansive club rooms have panoramic views over the Tigers home ground. The venue is purpose built to host a wise range of different event types from

#### **CONFERENCES TO BOARD MEETINGS TO SUNDOWNERS TO BIRTHDAYS**

The main room can be fully partitioned by the built-in concertina walls to create a variety of configurations to suit all occasions. Large numbers can be accommodated for special events in cocktail mode and exclusive sit down premium events can be hosted in a private space away from the main bar. Claremont Football Club is conveniently located on Davies Road, near to the Claremont Quarter and train station



CEO'S REPORT DARCY COFFEY

2024 has been an extraordinary year for Claremont Football Club. Reflecting on this season, I'm reminded of the passion, hard work, and commitment shown by everyone connected to our Club. From players and coaches to staff, volunteers, and supporters – each of you has played a part in a year full of achievements and milestones.

We're incredibly proud of Jayme Harken and Callan England, who took out the Dhara Kerr and Sandover Medals as the best players in WAFLW and WAFL, respectively. These awards reflect not only their individual talent but also the strength of our Club's development programs. This year, we also won the prestigious Rodriguez Shield, which now includes WAFLW and Rogers Cup in its calculation. Taking home the WAFLW and Colts premierships and securing this award highlights the depth of talent and teamwork at Claremont across all levels.

Our connection to the community has never been stronger. Nearly 20,000 people attended our home games this season, and our social media following grew to over 33,500, showing the impact we're having both locally and beyond. We held our first Hall of Fame event this year, recognizing 38 individuals who have shaped Claremont's history. The pride and camaraderie at that event were a powerful reminder of the legacy we're building together.

This year also saw nearly 30 clinics and workshops delivered across regional areas, strengthening our ties with communities and offering young players valuable exposure to our Club. Programs like Great Southern Storm and Kimberley Spirit continue to flourish, providing opportunities for talent development throughout WA.

Our facilities remain a priority, and I'd like to thank Pat Coffey for his dedication in managing this area. Ensuring we have a topquality environment is no small feat, but it's essential for our continued success.

Financially, we're in a solid position, thanks to our sponsors, members, and partners. Special appreciation goes to Revo Fitness for renewing their Stadium Partnership, along with Foodies, Euroz Hartley, H&M Tracey, Maxima, and Hertz. Their support allows us to keep investing in our Club's growth and stability.

Finally, I want to acknowledge everyone who makes Claremont what it is. To our dedicated staff, to the Board, to our loyal patrons, and to every player who puts on the jumper – thank you. Your commitment and hard work make all of this possible.

As we move forward, our values of Care, Connection, and Calibre will remain at the heart of everything we do. Together, let's keep building on the foundation we've set and make the future even brighter.



# WELSHPOOL | OSBORNE PARK | MELVILLE | MANDURAH BUNBURY | BUSSELTON | GERALDTON | KALGOORLIE



# PHONE: (08) 94511244 PROUD SPONSOR OF THE CLAREMONT FOOTBALL CLUB

# FAST FLEXIBLE FLEET SOLUTIONS hertz.com.au



## FOOTBALL OPERATIONS KEPLER BRADLEY

Darren Harper did a great job helping our young Reserves group finish on top of the ladder only losing 1 game in the home & away season.

Beating Subiaco by 10 points in the second semi-final saw us make our way into the grand final where we eventually played East Fremantle. The game was played with a high tempo but unfortunately East Fremantle worked harder with and without the ball to see them 7 goals up at 3 quarter time. We fought back in the last quarter kicking the first 3 goals, but we ran out of time to eventually go down by 29 points. Kai Dehavilland was our best with his hardness at the ball a feature.

We have a really exciting future with a number of young players developing their games and knocking on the door of league selection. Menno Inverarity had an outstanding year with his running a real feature, Max Rohr showed how flexible he is playing a variety of roles and making the WA state 18's squad, Sam Van Rooyen provided a target up forward and Bailey Banfield, Kai Dehavilland and Mitch Barron continue to develop as inside midfielders.

For the 7th year in a row our League side made the finals after winning 11 home & away games to finish 5th on the ladder. We started the season very slow losing our first 5 out of 6 games leaving us on the bottom of the ladder after round 7. The turnaround for the remainder of the season was simply incredible, we won 10 of our next 12 games to make finals yet again, something which our club should be very proud of. Injuries to key players throughout the year really tested our depth and provided opportunities to players and they didn't let the club down.

We turned our attention to East Fremantle in the first final at Revo Fitness Stadium. The first quarter saw East Freo lock it in their front half and have multiple shots on goal. Inaccuracy kept us in the game and in the second quarter we were able to get momentum and capitalise opening up an 18 point lead at half time. The second half was a very even contest with both teams throwing everything they had but we were able to stretch the lead to 24 points when the final siren went. Hamish Davis was outstanding with 4 goals and showing recruiters his running capacity, while Rogers, England and Eastland dominated the midfield.

We then headed to Rushton Park to play Peel Thunder. Full of confidence we matched a Peel side littered with AFL players. We opened up a 17 point lead in the last quarter only to see it slowly get eaten into by an experienced Peel side. It was a heartbreaking loss with Peel winning the game with only seconds remaining. The result will certainly motivate players and coaches in the preseason. Bailey Rogers was voted Claremont's best player while Zac Mainwaring's pressure was a real highlight all day.



A lot of positives came out of the year with a number of young players making the most of league opportunities. Jack Musika became a potent small forward, Hamish Davis showed the football world what he's capable of, Joshua Howard and Jasper Peace have big futures in defence, Sam Alvarez and Ben Elliott became a top line winger and inside midfielder. Zac Mainwaring built on his 2023 season with another great year while our midfield was arguably the best in the comp after round 7 led by Bailey Rogers, Callan England, Jye Bolton and Oliver Eastland.

Some key facts and highlights of Season 2024

- We played 34 players in the League side with 11 players making their League debuts
- 84% of players were local zoned, once again leading the WAFL competition
- Callan England won the Sandover medal and Menno Inverarity won the Prendergast medal
- Claremont won the Rodriguez shield for the most accumulated points across the men's and women's programs
- Top 3 in this year's League B&F was Bailey Rogers, Callan England and Oliver Eastland
- Top 3 in this year's Reserves B&F was Menno Inverarity, Ashton Bryant and Kai Dehavilland
- We had 2 state representatives Oliver Eastland & Bailey Rogers
- Milestones achieved: Bailey Rogers 150 games, Oliver Eastland - 100 games, Lachie Martinis - 100 games, Oliver Sheldrick - 50 games, and Ben Elliott - 50 games





A big thanks to all of our wonderful football support staff who contribute countless hours and truly have the club's best interest at heart. League Coaches Ashley Prescott, Anthony Jones, Glenn McCallum, Ben Dyer & Tony Walters did another terrific job; Darren Harper for coaching the Reserves and getting them to another finals series was outstanding with the assistance of Damian Crimmins, Mark Cossom & Shane Yardley helping on game day; Keith Millband and Matthew Arthurson as team managers; Jake Shaw and Michael Dobbin for leading our S&C; Katie Hanrahan and the wonderful trainers; Chloe Phelps and Anthony McEvoy leading physio; Lionel Lim as matchday doctor; Leon Wilson and Ryan Clune as our match day runners; Steve Allsop who runs our Life Skills sessions; Jacob Shaw our nutritionist; Jason Kneebone as our boxing coach; Jack Denton and Trevor Naulls in your work with the property; Jeremy Sims for filming our training sessions; Matthew Angus for facilitating our leadership program; Ian Haggerty, Pat Coffey and the Monday Crew; and of course Carol Millband & the Ladies Committee who not only came to the rescue for match day catering but have also supported the football department for decades.

The club is what the people make it, and the people we have are incredible. I look forward to getting stuck into 2025!



## TALENT MANAGER REPORT JORDAN SMITH

Another successful season is in the books for the Claremont talent programs with plenty to reflect on as the club continues to prepare its young brigade for their futures at Tigerland.

#### WAFL COLTS

2024 was an amazing season for our Colts, and not just because of the club's 18th Premiership in the grade. Exposing 64 young men to the level within a 16-game season (plus 2 finals) is also amazing. It's the highest number of players I can find recorded data of the club calling upon in a single Colts season, and indeed this dual pursuit of maximising opportunities while achieving on-field success is something the program continues to do well.

This season saw parallels to last as we again only suffered two losses and won the 2nd Semi Final to progress straight through to the Grand Final. However, unlike in 2023, this year we had the "challenge" of finishing on top of the ladder, which, with the way the finals structure works, does mean a lack of football being played at the back end of the season. This was definitely a concern for a team that had endured so much weekly turnover throughout the year – not only through the usual unavailability of PSA players, but also by virtue of having an unprecedented number of boys away on State 18s duty. Ultimately though, the rocksolid connection of the playing group (another parallel with 2023's premiership winners) ensured this lack of continuity was not a barrier to our success.

While this year, more than ever, was a "squad effort", I do want to acknowledge the Top 3 in our Fairest & Best – Austin van der Struyf, Aiden Riddle and Hugh Boxshall - for their outstanding seasons. Austin (Interchange) was also named in the WAFL Colts Team of the Year alongside Clancy Dennis (Back Pocket), Jett Sibosado (Half Back Flank), Hamish Davis (Half Forward Flank) and Lucas Ravenhill (Full Forward). All other individual accolades are listed later in this publication, but just finally, I want to wish our AFL Draft hopefuls all the very best. At the time of writing, a number of boys have recently performed strongly at the AFL National & State Draft Combines, and hopefully some of them will achieve their dreams later in the year by finding their way onto an AFL list.

a fantastic Ricki Smith has proven appointment as Colts Coach - it's never easy taking over a program that won a premiership the year prior, but Ricki quickly put his own spin on things and did a brilliant job throughout the season. Ably supporting Ricki were Ritchie Hore, Adam Spencer, Andie Fagan, Sam Bevan, Jack Bradshaw and Owen Thomas - thanks gents for your dedication throughout the season. We also owe a lot to our support staff, namely Team Manager Bern Willett (this was Bern's sixth Colts premiership as Team Manager); Property Managers Jack Denton and Trevor

Naulls; S&C Coach Mika Berman; Physiotherapist Ben Rushforth; Dr Lionel Lim; Head Trainer Beth Ewens and the entire club trainer group; Wellbeing Staff Shane Yardley, Dr Steve Allsop and Ryan Clune; and Nutritionist Jacob Shaw.




#### **FUTURES & DEVELOPMENT SQUADS**

Our Futures squad performed strongly in their carnival early in the year, emphasised by the fact that five boys managed to progress up and make their Colts debuts in the months that followed - the most we have had do this in a single season for a long time. Congratulations to our 2024 Futures award winners: Tiger Award -Harper Banfield, Most Consistent Award -George Gale, Developing Talent Award -Heath Mellody, Emerging Talent Award -Damien Newry and MVP Award - Tom Brown. George, Damien and Tom also earned selection in the WA State 16s squad alongside Futures teammates Elijah Dennis and Benji van Rooyen - well done boys. Thank you to outgoing Futures Coach Ben Willett for three years of wonderful service in the role and his Assistant Coaches Alec Waterman, Brett Wenn and Andie Fagan and Head S&C Coach Ben Thomasian.

Thanks also to our Development Squad Coaches Jack Schwarze, Brett Wenn, Andie Fagan, Chris Tan, Cody Angove, Leon Wilson, Chris Bandy and S&C Coaches Bessie Milios and Tegan Headley. These people, together with Lachie Davis who was a valuable addition in administering the programs this year, oversaw a strong block of learning and growth for both our 14s & 15s groups, with their journeys at the club only just beginning.

#### **REGIONAL DEVELOPMENT**

2024 was another strong year for our regional academies, with both the Great Southern Storm and the Kimberley Spirit again fielding teams in the CBH Country Colts Championships, while five Spirit players slotted into the Storm team that represented Claremont in the WAFC Regional 15s Carnival. After a hiatus due to COVID and last year's floods, it was great to have the Kimberley Colts Championships back up and running this year for what was a big day of activities both on and off the footy field in Kununurra – thanks to Garnduwa for their efforts in bringing the carnival back to life. Our annual Colts fixture in Albany was another huge success – in fact the massive win had the boys asking if we could play down there every week! A big thank you to the Albany Sharks Football Club who, as always, were amazing hosts.



#### THANK YOU

The support that Grant Povey and the board, Talent Advisor Bec Davis, CEO Darcy Coffey, FOM Kepler Bradley and Senior Coach Ashley Prescott continue to provide to our talent programs is greatly appreciated. Thanks also to our office staff at the club who all assist with the running of our programs in one way or another throughout the year – Luci, Lisa, Jack, April, Emma, Pat and Callum.

To the Monday Crew and the Ladies Committee, the heartbeat of the club, thank you as always for your support and assistance throughout the year, and lastly, thanks to all the players and parents from within our talent programs for the time and energy that you all commit to being part of something special.

Finally, on a personal note, I have penned the above in mid-October as my time at this great club comes to an end. I feel privileged to have been involved in the club's talent pathway since 2016, first in coaching, before spending the last five seasons as Talent Manager. The opportunity to have played a small part in building the club's onfield future is something I will always cherish.

I'd like to thank everyone at the club for creating such an enjoyable environment to work in, and must make special mention of Darcy Coffey, Kepler Bradley, Darrell Panizza and Matt Angus for their support and guidance throughout the entirety of my time in this role.

If I can leave the Tigers faithful with one thing – our back-to-back Colts premierships clearly reflect a high level of talent coming through, but I am proud to say that what also exists within those last two cohorts is a plethora of quality young men of outstanding character who I'm sure will drive this club forward for years to come.

All the best.



GIVE OUR PROFESSIONAL TEAM A CALL AND SEE WHY WE ARE THE BUILDER WITH A DIFFERENCE.

# RESIDENTIAL. COMMERCIAL. INDUSTRIAL.

L. ZMASREL

H & M Tracey has been successfully delivering residential, commercial and industrial projects throughout Broome and the Kimberley region for over 20 years.

As a family-owned business, we prioritise supporting our local community and enjoy giving back to the town in which we operate.









SUPPORT THE COMPANY THAT SUPPORTS

AZ



FIND US ON SOCIAL MEDIA





CALL NOW (08) 9192 1437

SALES @HMTRACEY.COM.AU

WWW.HMTRACEY.COM.AU




## SENIOR COACH'S REPORT ASHLEY PRESCOTT

2024 was really the season of two halves, at the end of Round 8 we were 2 wins and 5 losses and on the bottom of the WAFL ladder. It is how clubs and individuals behave in challenging times that matters, and the way the playing group, coaches and support staff stuck together, collectively took responsibility, realigned our key priorities, narrowed our focus, and raised our accountability was a credit to everyone involved.

Through this shift in mindset and effort from Round 9 onwards we gained the respect of our members, supporters and the broader football community for the brand of football we played. Our defensive intensity suffocated the opposition, tackling numbers increased, trust grew through being more team orientated, and the harder we worked for each other and attacked the opposition, the more fun we had. Ultimately, we fell short, but we became a more connected and united team.

I understand how people can think about the 'what if's' if our season continued, but I do not live in, or entertain these thoughts for one second, we won 12 games, lost 8, and finished 5th after the home and away seasons. You cannot win a premiership in March and April but you can lose one, so we learn our lessons, solidify our blueprint, and get to work. In 2024 we had 10 debutants for the Claremont Football Club, of which 6 of these young men played in the 2023 Colts Premiership team. We are and will continue to be a club committed to our talent pathway and provide opportunities for those that are good enough and earn it. Congratulations to Josh Howard, Ashton Bryant, Jasper Peace, Sam Van Rooyen, Hamish Davis and Bailey Banfield, all outstanding people with such bright futures ahead of them. The 4 others were Eric Benning who returned from his AFL stint at the Fremantle Dockers, West Love from University, Jack Musika from North Fremantle and Marty Frederick from Norwood in the SANFL. Well done to all those lads.

We celebrated some wonderful milestones achieved by some great Claremont people, Bailey Rogers played his 150th game for the club, earning him an extremely well-deserved life membership, what a champion person and champion footballer. Lachie Martinis played his 100th game before he could not push his body any longer and succumbed to a season ending groin injury, what Lachie has done on the field is equally important as the example he sets off the field with his work ethic and training standards. Tough as nails, total team first utilities Ben Elliott and Ollie Sheldrick continued to improve their games, develop as leaders and chalked up their 50 game milestones for the club.



Alex Manuel has made the decision to retire from WAFL football to prioritise his next stage of life, the standing ovation from his teammates at the E.B Cook Medal, and the wonderful words spoken by Darcy Coffey, showed how much respect he has earned not only by his outstanding on-field deeds but how he placed the development and betterment of others, the club and his teammates ahead of himself. Unless you are in the inner sanctum or ask the right questions, you never truly know the positive influence certain individuals make. In my time playing, coaching and in life, Alex ranks among the top echelon of humans I have had the privlidge of meeting. I hope one day we see him officially back at the football club.

I would like to take this opportunity to mention some outstanding individual achievements amongst the playing group, Callan England capped off a brilliant year of elite preparation, improvement and on field performances that earnt him the Sandover Medal. Our system relies on playing your role, with the ball, without the ball, and within that we bring our weapons. Cal did this week in and week out, embraced every challenge thrown at him, and accepted every role asked of him. Menno Inverarity claimed the Prendergast Medal in the Development competition, а model of consistency, knocking on the door of senior selection, running hard 2 ways, working hard on his skills, and searching to continually improve. These habits will see him reap great rewards in the future.





Representing Western Australia is a great honour, the club had Ollie Eastland and Bailey Rogers at senior level against South Australia at Optus Oval. Max Rohr was selected out of the Development team into the State 18's and Jasper Peace and Sam Van Rooyen represented WA State Under 21's. Congratulation to those lads on this fine achievement.

We are so privileged to have such quality coaches, conditioners, medical team, support staff, trainers, the Ladies Committee, Past Players and Officials Association, Monday Crew and volunteers that give so much time and effort. Our priority at Claremont is to provide the players with every resource to be the best they can be. Our club's values are Calibre, Care & Connection, I am proud to say we genuinely and authentically live these values on a day-today basis. I won't individualise all these people but on behalf of the players and coaching team thank you so much; Callan England was talking directly to you and the environment we have created when he said "the Claremont Football Club is the greatest place on earth".

Winning the Rodriguez Shield is one we need to all celebrate and really value, having the WAFLW and Rogers Cup involved in the points tally makes it truly a One Club outcome, to Jack and your wonderful group of women, you are just awesome, as I write this it's great to see the men's and women's players lifting together in the gym, boxing together on the ground, it makes me so proud that we can exist together and have a safe and inclusive club for everyone. To Development Coach Darren Harper and his assistants Damien Crimmins and Mark Cossom, thank you for an amazing year of coaching and guiding the development team, the individual and collective improvement across the group was outstanding and will hold the club in great stead in the coming years.

Our administration team in Darcy, Kepler, April, Luci, Emma, Lisa, Jordan and Pat, you all go above and beyond in everything you do and create such a vibrant, fun and professional environment. Thank you.

Thanks to Matty Angus who helped facilitate and develop our team identity and values.

The personal support and guidance you provide to me is greatly appreciated.

To Grant Povey and the CFC Board of directors, thank you for your guidance and unwavering support, the stability you provide allows everyone to focus on their core roles with freedom and clarity.

In closing I want to tell you that within days of our last game the players have been working hard together to get fitter, stronger, faster and more skilful with the ball. We unfortunately had a very large group of players that suffered season ending injuries who are working hard in rehab and getting healthy. Everyone is very dialled in and ready to attack preseason and 2025 with vigour.

Eat Em Alive

Ashley Prescott



### Nexus Advisernet provides innovative business insurance and risk management solutions to clients across WA.

Our services cover an extensive range of industry sectors, including manufacturing, engineering, construction, transport, retail, property, leisure, hospitality and sporting clubs and associations.

Greg Norrish | Jason Norrish | Bailey Rogers

Level 3, 50 Kings Park Road, West Perth 6005

9340 3444

www.nexusadviser.net

PERTH | BUNBURY | ALBANY | GERALDTON | KATANNING



# **PROUD MAJOR SPONSOR OF CLAREMONT FOOTBALL CLUB**



# VALUE NESTLED IN YOUR COMMUNITY







# COLTS COACH'S REPORT RICKI SMITH

In 2024 the colts squad was able to maintain some fantastic continuity for the entire season. Recording 14 wins from 16 games, and securing top spot. This meant that within the last part of the year we only played 3 games in the final 6 weeks, some would say that's refreshing for the group, but it also meant that as a playing group, we had to focus on our end goal and a willingness to continue to work extremely hard at training to make sure come grand final that we had not dropped off.

First week of the finals we had secured the bye, this meant we would face Subiaco in the second round of finals after they had a fantastic win over the strong West Perth outfit. The boys came to play down at Lane Group Stadium. In the second half, we kicked away and secured a convincing 63 point victory to move to the Grand Final. Cody Curtin provided a strong target up forward finishing with 6 goals and Rory Luscombe finishing with 5 goals. Riddle, Boxshall and Sibosado continually winning the ball out of the middle to give our forwards every chance. The team played as one and were extremely focused after half time.

The great win allowed us another weekend off, this followed in a solid week on the track and a hard hit out on the Saturday where we played the reserves who had also had been rewarded with a bye before the Grand Final. The Grand Final had arrived and we were to face the Swans, who just continued to grow every week and were going to challenge us in every aspect. They had nothing to lose with some fantastic finals wins against Perth, and then Subiaco to get themselves into the 2024 Colts Grand Final. The Swans had really challenged us in the last encounter in the home and away season, so this game was destined to be a challenge for our group after having only played two games in five weeks.

The game started as we expected; fast, tough and challenging warm conditions. Swans were bringing a level of intensity that we needed to withstand. Only 6 points separated the two teams at half time. The second half saw the Claremont group stand up and really test Swans fitness and ability to defend. Some sharp ball movement and players like Hayes, Davis, Boxshall, Riddle and Grahame getting their hands on the ball at stoppages meant we were in great shape to hit scoreboard and apply pressure they had not felt so far. Austin Van der Struyf and Cody Angove came alive in the second half and our defenders as a group really started to win their 1v1s and this meant Swans were defending hard to stop our attacking style of play. At the completion of the game, the excitement was on another level. It was so rewarding to see the players celebrating together with the entire squad. We knew that this achievement would not have been possible without the entire squad of 66 players, and the something emotion was that will be remembered forever.





The season really highlighted the strong work ethic amongst all the stakeholders, our country zones, our volunteers and our staff. The club continues to deliver and develop from within and this is what puts our club in a position with squads that drive professionalism and standards that are at the very high end.

The club in 2024 had a large number of players selected in the state squad, 12 in all. This was a great achievement and great reward for the hours and years of training that these players have put in to get the best out of themselves. This also leaves the program in a great position heading into the 2025 program with a large number of players now coming through for the second year and this experience will drive the squad to achieve great results once again.

I would also like to thank Jordan Smith for his support throughout the year, Jordan drove the program with great organisational skills and a willingness to achieve great results for the club. His knowledge and commitment were a massive contributing factor in the success of the program over the last five years, he supported me always and I will be forever grateful for our time together and I wish him all the best in 2025 in his new role.

Thank you to my coaching and medical team. Fages, Spence, Owey, Ritchie, Bradders, Bevo. The fun and commitment you have shown, these results would not have been possible without your time and effort. Coming into the club is so beneficial on so many levels, but knowing you have staff and friends of this calibre, makes it all the more enjoyable. To Mika and Rushy; thank you. Your assessments and knowledge have really pushed our players on all levels and also meant that the program had players on the park, which was crucial due to the large number of players away at different times. I would also like to thank Ash Prescott, his support and ability to mentor me, always willing to give advice whenever I have asked, this was very comforting knowing I have someone of this experience to call on when needed.

Lastly, to the Claremont Football Club. The experiences, friendships and opportunities you have provided me as a person and as a coach. I came to the club back in 2009, different roles in this time, but all with the same thing at stake, to develop and support our players so that they can grow and become better. I am truly grateful, I love this club and all that work and play within. I will continue to do everything in my power, with the support of my coaching group to develop and drive the colts program. I have been very blessed with the coaches I have worked under and learnt from. I look forward to what sits ahead in 2025.

Ricki Smith





# WOMEN'S FOOTBALL REPORT RACHEL ASQUITH

2024 has been a landmark year for the Claremont Football Club Women's Program. It is with immense pride that we reflect on an incredible season that saw us reach the pinnacle of success: winning the WAFLW Grand Final. This victory was not just the culmination of a year's hard work, but the result of years of dedication, growth, and vision from all involved with the club.

This season will forever be remembered as a defining moment for the Claremont Women's Program. From individual accolades to collective achievements, it has been a year of milestones — and one that sets the stage for even greater things to come.

#### 2024: A Year of Triumph and Growth

Our journey to the WAFLW Grand Final victory was nothing short of extraordinary. The team, under the guidance of our Head Coach Jack Schwarze, played with determination, resilience, and a hunger to be the best. The win marks the culmination of a season where our players not only showed exceptional skill but also worked tirelessly to support one another as a team. The sense of unity and commitment that resonated throughout the group was truly special.

This Grand Final victory is a testament to the entire club's efforts — from our coaching and support staff to our players, volunteers, and supporters. Together, we've achieved something remarkable, and we will continue to build on this success for years to come.

Several players had standout seasons, and we are proud to highlight their individual achievements:

- Jayme Harken, our star midfielder, was crowned the WAFLW Dhara Kerr Medalist, awarded to the fairest and best player in the competition. Jayme's leadership, work ethic, and exceptional skills on the field were integral to our success this season, and were also recognised by the West Coast Eagles, who signed her for the 2024 AFLW Season.
- Eight players from Claremont were selected for the WA State Team, a testament to the quality and depth of our squad. Congratulations to Jayme Harken, Emily Bonser, Jacinta Valentini, Kate Orme, Claire Ortlepp, Anjelique Raison, Claudia Wright and Adele Arnup for earning this honour. Their selection speaks to the strength of our program and the calibre of talent we are developing at Claremont.
- Kate Orme and Adele Arnup both reached significant career milestones, each playing 50 WAFLW games for Claremont, this season. These two players have been invaluable to the team, contributing both on and off the field. Their commitment to the club and their teammates is exemplary, and we celebrate their achievements as key pillars of our team.

# Leadership from the Top: Jack Schwarze and the Coaching Staff

Under the expert leadership of Jack Schwarze, our Head Coach, we not only claimed the ultimate prize but also saw the program take





significant steps forward in terms of professionalism and preparation. Jack's vision for women's football has been a key driver of our success, and his ability to bring out the best in every player has been exceptional.

Jack's role extended beyond Claremont this season as he was also appointed as the WA Head Coach. His influence on the state program is a proud moment for the club, and we are fortunate to have him leading our team. We look forward to seeing the impact of his continued work with both Claremont and the state team in the seasons to come.

#### **Farewells and Thanks**

As we celebrate our success, we also take a moment to thank those who will no longer be part of the playing squad. Adele Arnup, Emily Bonser and Kobi Nichols have all announced their retirements. Their contributions to the club have been invaluable, and their leadership, passion, and dedication will be missed. We wish them all the very best in the next chapters of their lives and thank them for their commitment to the Claremont Football Club.

#### Looking to the Future

As we reflect on the incredible achievements of 2024, it's important to remember that this is just the beginning. Our women's program is growing, and we are determined to keep building on this success.

We have retained the core of our squad, and with new players joining the ranks, the competition for spots is fiercer than ever. This will push everyone to keep striving for excellence.

Our 2024 success also extends beyond the field. The club continues to invest in its facilities, resources, and community initiatives. The merger of the women's program into the club's constitution in 2023 set the stage for long-term growth, and 2024 saw that vision come to life with continued support from our sponsors, volunteers, and members. We are also excited about upcoming infrastructure projects that will provide our women's program with the best possible environment for success.

#### **Sponsors and Supporters**

We would like to extend our heartfelt thanks to our sponsors, particularly Maxima Opportunity Group, our Major Support Sponsor, whose ongoing support has been instrumental in helping us achieve our goals. Their dedication to the growth of women's football at Claremont is invaluable, and we look forward to continuing this partnership.

To all our supporters — thank you for your unwavering loyalty. Your passion, energy, and belief in our program have helped propel us to this incredible achievement. We can't wait to see you at the footy in 2025.





# **PAST PLAYERS & OFFICIALS ASSOCIATION REPORT**

As the President of the CFC PPOA, it is my pleasure to present the 2024 Annual Report for our Association. May I say thank you to our members for not only being Financial Members but also coming along to our half time get together in the Graham Moss Room.

We have increased our paid up members by approximately 40% (predominantly made up of actual past players). We currently have 187 members. Our Current committee of Myself, Barry Beecroft, Graham Moss, Peter Higgins, Pat Coffey, David Airey and outgoing President Buzz Parkinson have endeavoured to increase membership and also raise monies to donate to the Club. David is resigning from the committee after many years of Service, Thanks David. We will require a couple of new faces for the committee going forward . Please think about this and put your name forward.

We had a great day in the Marquee catching up with a lot of guys we don't see week to week at the footy. We will be endeavouring to have 2 marquee days next year. This year's quiz night was a great success, raising \$6500.00. Thanks to all concerned on the night, especially Emma Woods for your expert organising skills.

Financially we are currently in a good position for us to be able to donate the following to the club: \$1200 - Milestone plaques. \$1000 - Reunion Lunches. \$5000 - Annual donation to the Club.

I would like to take this opportunity to thank Carol Millband and her Ladies Committee for providing delicious sandwiches, party pies and sausage rolls at our half time fraternisation gatherings.

It has been my pleasure to serve the CFC PPOA as your President for the last year. Going forward we need to actively encourage younger past players and officials to join the Association and continue to support the Claremont Football Club which has given so much to us all over its nearly 100 years of existence. I encourage all members to sign up at least one new "younger" past player or official next year, and help double the Association's membership numbers in 2025.

I look forward to catching up with you at our great Football Club in the 2025 season.

Best Regards

Warren Ralph President





# LADIES COMITTEE REPORT

This year, as I was on holidays for the first 8 weeks, Vicki stepped up and led the team with help from Gabby and all the crew and they did an amazing job. The only issue was the league weren't winning while Keithy and I were away so obviously Keithy can't have holidays during football season.

Our darling Shirley Medcalf retired this year after 50 years on the Ladies Committee and we miss her, we had a lovely lunch during the year to thank her.

The Ladies Committee caters for the players in all three grades, Coaches and Support Staff, PPOA half time event and afternoon tea for the sponsors, rolls for the kiosk downstairs, rolls for the upstairs Tiger Tucker, Football Clinic lunch time rolls and juice for the School Kids during July School Holidays. Our small surplus this year will again go to helping support the footballers and Kepler will direct us on how to spend the money.

None of this happens without our volunteers doing their bit and I would like to thank those who made pasta, cakes etc. Kaye Maskiell, Pam Casellas, Vicki England, Anne Manuel, and Fiona Mountford who helped out when she was in Perth.

My amazing regulars who come on Saturday morning home games; Heidi Hardisty, Mariana Hutton and Ann Willis, these girls have got things running like clockwork.

Vicki McClements and Gabby Woodcock again did the meet and greet for the sponsors lunch (along with myself) and also if I needed any extra help they were both there to lend a hand, so thank you very much.

My biggest thanks again this year to my devoted core committee members Bev and Garry, Helen, Carole and Trevor, such devoted volunteers always willing to help out and I couldn't do anything without their support and hard work. Thank you also to my hubby Keithy who helped with picking up things and lifting heavy boxes and putting up with me when I get stressed.

Congratulations to the Colts on their 2nd Premiership win, great effort from all the players, Ricki, Jordan, and support staff. All the best to Jordan in the next stage of his football career.

Apologies if I have missed anyone and commiserations to the players, coaches and support staff of the Senior Squad, close again but I am sure it will happen this year. All the best to our retiring/leaving players and thank you for all you have done for the Claremont Football Club.

Thanks to Lisa, Emma, April and Lucinda for your support and you are all such a pleasure to work with and doing the most amazing job, great team. Thanks to Darcy and Kepler who do an amazing job running the club and football department.

All the best for the festive season, have a safe and happy New Year and hope to see you again in 2025.



Go Tigers.

Carol Millband

## **ROGERS IS AN INSPIRATION**

by Ken Casellas

"Bailey Rogers has turned into a genuine leader on and off the field and he inspires his teammates not only with his deeds, but with his character and the way he embraces any role."

That was Claremont league coach Ash Prescott's observation after Rogers was awarded the E. B. Cook Medal as the club's fairest-and-best player in 2024.

The 27-year-old Rogers, a driving force in the midfield throughout the season, received 262 votes to win the award from Callan England (255), Ollie Eastland (229) and Jye Bolton (82). This was his second Cook Medal, following his success in 2021 when he also won the Sandover Medal.

Rogers began at Claremont as a 16-year-old and he lined up in a back pocket in the colts side which won the premiership that year, beating South Fremantle by a goal in the grand final. The colts side lost to Swan Districts in the 2014 grand final before Rogers was captain of the side which beat Swans by 70 points in the 2015 colts grand final.





Rogers, who was a prominent performer for Western Australia in the 16s and 18s national carnivals, enjoyed a splendid apprenticeship, playing 33 matches for the colts in three seasons before making his league debut in the round 21 match against East Fremantle at the Showgrounds in 2015.

He excelled as a fearless, uncompromising lockdown defender for several seasons before making the switch into the midfield in 2021, a role which saw him quickly develop into a champion.

"My view on Bailey is that he is without doubt in my time in football the best player I have seen not to go on to the next level (AFL)," said Prescott. "He is an out and out superstar. What I reckon he added to his game this year was he became a genuine midfielder.

"I worked closely with him, along with the midfield coaches. He has come a long way, just the way he moves around the ground, his balance, his offence and defence. He has grown enormously as a footballer, and he has a lot more improvement left in him. He is a goalkicker and you can also put him back behind the ball where he adds stability. There's nowhere he can't play."



Rogers, who has played for WA in interstate matches in 2019, 2021, 2022 and 2024, became a life member of Claremont in July this year when he notched his 150th league appearance in the match against East Perth at Revo Fitness Stadium. This was a pinnacle of a distinguished football journey which has seen him dogged by a series of debilitating injuries, and it is a measure of the man who has steadfastly refused to utter a complaining word.

He simply gets on with the job with a minimum of fuss despite his injury misfortunes, which include multiple fractures in his left femur and knee, suffering from sesamoiditis, a painful affliction of the foot, and Achilles problems in both legs. Rogers has been a shining light with Claremont for more than a decade, during which he has played 156 league matches and scored 84 goals.

Apart from his two E. B. Cook Medals, he has finished third in the award behind Kane Mitchell and Declan Mountford in 2019, and second to Jye Bolton in 2022.

Rogers describes his time at Claremont as "a great place to be," and he would dearly love to be part of a Tigers premiership side following the disappointment of losing grand finals to South Fremantle by three points in 2020 and by two goals by West Perth two years later.



Follow us on Instagram @suggstimberjoinery

## **ENGLAND JOINS EXCLUSIVE CLUB**

by Ken Casellas



Smooth-moving midfielder Callan England was rewarded for an outstanding season in 2024 when he was awarded the Sandover Medal in September, a richly deserved honour which enabled him to join an exclusive club as the 14th Claremont footballer to win the medal as the fairestand-best player in the WAFL league competition.

This accolade came after England had experienced the highs and lows in a roller coaster career which included being a member of Hale School's winning Alcock Cup team in 2015 and 2017, shining with the State 16s and 18s teams and playing in three colts grand finals for Claremont and being in the winning side in 2015 and 2017.

He was selected in October 2017 by the West Coast Eagles in the AFL rookie draft before the major disappointment of being delisted at the end of the following year without having the opportunity to play in an AFL fixture. He lost his passion for the game when he returned to Claremont and played in only eight of Claremont's 21 league matches in 2019.

However, England produced an outstanding individual performance in the reserves grand final in a three-point loss to West Perth, taking six marks and having 28 disposals, including seven inside 50s.

He had well and truly tuned the corner and bounced back in 2020 when he thoroughly enjoyed playing with his mates, and he appeared in all of the league side's ten matches in a reduced season due to the coronavirus pandemic. The season ended with a heart-breaking three-point loss to South Fremantle at Fremantle Oval. He finished fifth in the voting for the fairestand-best award and was named in the WAFL Team of the Year as a half-forward flanker.

Then in the following four years England missed only two matches, one due to Covid and the other when he had a fractured bone in a hand. He made his interstate debut when he played as a half-forward flanker for WA against South Australia at Adelaide Oval in 2021.



Two highlights stood out in 2024 --- when he appeared in his 100th WAFL league match against East Perth in July and when he was the joint winner of the Sandover Medal with Swan Districts' midfielder Nik Rokahr. A splendid all-round record as an athlete helped England to develop into a quality footballer. Between the ages of 11 and 15, he won several gold medals as a long jumper and in sprints over 100, 200 and 400 metres in State athletic championships.

He does not conform to typical modern-day midfielders, many of whom are muscular and menacing. He is cool, calm, composed, calculating and canny, and he glides around the field as graceful as a cheetah in full flight. He declares he is not a big-and-bash midfielder, preferring to use his pace and agility to advantage.



England is primarily an outside midfielder, whose ability to get into the open and then make use of his precise disposal constantly sets up successful attacking moves. But he also gets involved in plenty of tough midfield tussles, and his tally of 87 tackles this year saw him finish in fourth spot in that category at Claremont, behind Ollie Eastland (112), Zac Mainwaring (97) and Bailey Rogers (93).

"Callan has had a great year," said coach Ash Prescott. "He is a legitimate two-way midfielder and what he does with the ball is wonderful. What he does without the ball is equally as good. His defensive running, his patterns to close down opposition exits, the way he defends and forces turnovers and the way he works at stoppages is outstanding."





ALSO AVAILABLE IS OUR 'TIGRESS TERRACE' FOR CLAREMONT WOMEN'S HOME GAMES

### **REWARDS FOR CLAREMONT'S WOMEN**

by Ken Casellas

"It's incredible and a major breakthrough," declared Jack Schwarze, when explaining the news that the members of Claremont's WAFL women's side will receive match payments for the first time ever, in 2025.

Schwarze, coach of Claremont's WAFLW side, is rejoicing at the WAFL's decision to begin paying players from all clubs, starting with instituting a salary cap of a base \$20,000 for the Tigers, while some other clubs will receive a little more for competitive balance.

Claremont's salary cap will increase to \$25,000 in 2026 and \$30,000 the following year.

Schwarze is currently drawing up contracts for his players. Only players 19 years and over and those turning 19 next year will be eligible to be contracted. All eligible players must receive a payment, with a maximum of \$250, for every match in which they play in the WAFLW league competition.

Claremont will have a tier system with scope to adjust some contracts.

Schwarze, who has led the Tigers to the premiership in two of the last three seasons, explained that Claremont would receive





\$7500 from the WAFL, meaning that the club would have to find sponsors to make up the balance of the \$20,000 salary cap.

"If the funds were there, I would say that our players deserve more," he said. "Players will be paid purely on appearances in the league side".

"I'm sure that the decision to pay our players will help them with their passion and the feeling of respect. Our players have an off-season program where they are expected to complete four to six sessions per week.

"Once the pre-season starts, they will attend three training sessions a week, as well as three sessions in the gym. The ability to pay senior players is a huge step in recognising their level of commitment."

Rachel Ortlepp, captain of the Claremont league side for the past three seasons, who kicked the winning goal late in the Grand Final against East Fremantle at Joondalup in July this year, said: "It's a pinch yourself moment because I never thought we would be paid to play footy.



"It is more symbolic, and I'm sure match payments will have a financial impact with some of our players who are students."

Jacinta Valentini, who is studying a Bachelor of Education at ECU Joondalup as well as working part-time in retail, said: "It is good that we're finally getting recognition, even though I'm not here for the money. I just like playing the sport, and I'm more than happy that I switched from netball to football several years ago."

Valentini (24) has played 66 WAFLW games since joining the Tigers in 2019. She had an outstanding year in 2024, finishing as runner-up for the fairest-and-best award, representing WA in the match against South Australia and then playing in the premiership side.

One of Claremont's star players is 18-yearold Eva O'Donnell, a slightly-built rangy player who impressed with her pace, endurance and all-round skills as a winger and a half-forward.

"The prospect of being paid is amazing," she said. "It was not a possibility when I started, and it is awesome to get paid to do sport. I like to run away (from my opponents) with the ball, and I like scoring goals.

"I have been playing football since AusKick when I was seven. And at Rosalie Primary school I didn't know what to do at lunchtime, and the teachers suggested I go out and kick the football. So, they got one of the Year Six boys to teach me, and I got to join their junior football club.

"I have played 21 league games with Claremont over the past two years. I used to play wing before moving forward. In 2023 I fractured my left collarbone in a match at Fremantle Oval. I was tackled and it snapped in half, and this forced me to miss the grand final.



"This year I injured my right ankle in the preliminary final against West Perth and missed another grand final."

Ortlepp (27) was Claremont's fairest-andbest player in 2021 and is currently working at the Melalueca Women's Prison in Canning Vale. Like her teammates she enjoys the professionalism at Claremont, the excellent facilities, and especially the respect shown to all female players at the club.

# **CLUB FAIREST & BEST - LEAGUE**



**BAILEY ROGERS** Fairest & Best 'E.B. Cook Medal' 262 Votes



**CALLAN ENGLAND** Runner Up 'Kevin Sullivan Memorial Trophy' 'Sir Charles Court Trophy' 255 Votes

- 82 BOLTON, Jye 69 MAINWARING, Zac 64 MAIBAUM, Jack 55 WATERMAN, Alec **51** HARDISTY, Declan **46** FREDERICK, Manguru
- 43 ELLIOTT, Ben
- 42 ALVAREZ, Samuel 40 GOWDIE, Kieran 38 MANUEL, Alex
- 34 MUSIKA, Jack **33** DELACEY, Talon
- 31 SHELDRICK, Oliver
- 28 MARTINIS, Lachlan

**OLIVER EASTLAND** Third Place 229 Votes

23 DAVIS, Anthony

**21** PEACE, Jasper

18 WESTERN, Joel

**12** DAVIS, Hamish

5 BENNING, Eric

4 PASSERA, Louis

5 MOUNTFORD, Declan

#### **LEAGUE VOTING**

by 5 Votes are awarded members of the League Match Committee.

5 Match Committee The members vote for their top 5 players in each match.

5 votes are awarded to the best player, 4 to the 2nd best, 3 to the 3rd best and so on.

The best possible score per match is 25.

- 4 SMALLWOOD, Tyron
- 2 BRYANT, Ashton
- 2 HOWARD, Joshua

**RESERVES VOTING** 

Votes are

Committee.

match is 25.

5

players in each match.

the 3rd best and so on.

The

1 JACKMAN, Coen

awarded

members of the Reserves Match

members vote for their top 5

5 votes are awarded to the best player, 4 to the 2nd best, 3 to

The best possible score per

Match

by 5

Committee

CLUB FAIREST & BEST - RESERVES



**MENNO INVERARITY** Fairest & Best 'Denis Marshall Trophy' 143 Votes

89 ROGERS, Felix **69** BANFIELD, Bailey 61 MULLIGAN, Dylan

- 59 BARRON, Mitchell
- 58 DISISTO, Riley
- 45 GILBEY, Samuel
- 45 LOVE, West
- 43 ROHR, Max
- 38 BENNING, Eric 38 SMALLWOOD, Tyron



**ASHTON BRYANT** Runner Up 'Ross & Fran Ledger Trophy' 'Kevin Somes Trophy' 117 Votes

- 35 SHELDRICK, Oliver
- 33 MATTHEWS, Joe
- 29 SUMICH, Zane
- 27 BALLARD, Tristan
- 27 JACKMAN, Coen
- 26 GREENAWAY, Edward
- 25 O'CONNOR, Ronin
- 24 ELLIOTT, Benjamin
- 24 MUSIKA, Jack
- 23 WILLIAMS, Sean



**KAI DEHAVILLAND 3rd Place** 

- **22** PEACE, Jasper
- 20 PASSERA, Louis
- 19 MOODY, Sullivan
- **19** TREACY, Anthony
- 14 EVANS, Benjamin
- **14** GOWDIE, Kieran
- 12 GUELFI, Logan
- 12 VAN ROOYEN, Sam
- 10 VERBRUGGEN, Zane
- 7 ROGERS, Bailey

- 5 KANTILLA, Kim
- 5 VAN DER STRUYF, Bailey
- 4 MAIBAUM, Jack
- 2 EVANS, Lawrence
- 2 MARTINIS, Lachlan
- 2 MOUNTFORD, Declan
- 1 WILSON, Louis

2024 ANNUAL REPORT 32



102 Votes

# **CLUB FAIREST & BEST - COLTS**



AUSTIN VAN DER STRUYF Fairest & Best 'Tom Richardson Trophy' 119 Votes



AIDEN RIDDLE Runner Up 'Roy Sanders Memorial Sportsmanship Trophy' 108 Votes

- 93 BANFIELD, Bailey
  83 SIBOSADO, Jett
  80 DAVIS, Hamish
  80 MOODY, Sullivan
  66 WILDBERGER, Will
  60 DOUGLAS, Jaxon
  56 MALAJCZUK, Will
  47 LUSCOMBE, Rory
- **43** RAVENHILL, Lucas
- **42** DENNIS, Clancy **42** HAYES, Will
- **41** ANGOVE, Cody
- 41 CURTIN, Cody
- **38** COSSOM, Tom
- 32 WILLIS, Oscar
- 28 CATTALINI, Lachlan

## **CLUB FAIREST & BEST - WOMENS**



JAYME HARKEN Fairest & Best 126 Votes

88 CAMPO, Eva86 WRIGHT, Claudia

85 ARNUP, Adele

85 RITCHIE, Jess

84 O'DONNELL, Eva

81 ORTLEPP, Claire

80 NICHOLS, Kobi

80 KELLY, Juliet

77 ORZEL, Taylah



JACINTA VALENTINI Runner Up 99 Votes

- 68 RAISON, Anjelique
- 67 ANDERSON, Bec
- 62 TUCKEY, Rebecca
- 61 TOMPKIN, Charlotte
- 60 HUTTON, Lauren
- 60 GARLICK, Bridie
- 51 CINANNI, Laura46 VINEY, Sarah
- 40 VINET, Salall
- **44** BONSER, Emily



KATE ORME Third Place 91 Votes

#### **COLTS VOTING**

Votes are awarded by 5 members of the Colts Match Committee.

The 5 Match Committee members vote for their top 5 players in each match.

5 votes are awarded to the best player, 4 to the 2nd best, 3 to the 3rd best and so on.

The best possible score per match is 25.

- 22 GRAHAME, Joshua
- 22 HANSEN-KNARHOI, Max
- **19** BANFIELD, Charlie
- 18 COSSOM, Charlie
- **15** PENTONY, Oliver
- **15** PYNES, Luke
- **11** BURBURY, Max
- 11 KEANE, Reuben

- 4 BALACKY, Jezurahn
- 4 MICHAEL, Clay
- 4 THOMAS, William
- 2 KATAUSKAS, Kody
- 1 BROGAN, Hamish
- 1 TAYLOR, Harvey

#### WOMENS VOTING

Two pairs of coaches discuss and rate each player in the team based on their impact on the match.

The scale is 0-5 with 0 being no impact and 5 being maximum impact. The maximum votes any player can receive per match is 10 (from 2 sets of votes).

This system is aimed at rewarding all positions for their impact on the game.

- 40 ADAMS, Charlotte
- 38 MAYNARD, Abby
- 31 HUSBAND, Matilda
- 26 GILBEY, Ella
- 26 ORTLEPP, Rachel
- 22 WEBB, Mackenzie
- 21 EVANS, Amy
- 20 WEBB, Georgia
- 19 ELKINGTON, Emily

- 16 HUTSON, Tazma
- 14 LOW, Jess
- **12** MOE, Amalie
- 12 FREAME, Jess
- **11** COLVIN, Hayley
- 10 WHYTE, Brooke
- 10 MUIR-THOMPSON, Savannah
- 8 NICHOLSON, May





Third Place

'Hugh Buxton

Memorial Trophy'

102 Votes

# **CLUB FAIREST & BEST - ROGERS CUP**



**JEMIMAH PORT** Fairest & Best 90 Votes

HARPER GAMBLE Runner Up 89 Votes



JAYDE MUSIKA Third Place 85 Votes

#### **ROGERS CUP VOTING**

Two pairs of coaches discuss and rate each player in the team based on their impact on the match.

The scale is 0-5 with 0 being no impact and 5 being maximum impact. The maximum votes any player can receive per match is 10 (from 2 sets of votes).

This system is aimed at rewarding all positions for their impact on the game.

- 81 NICHOLSON, May 78 BREEZE, Lucy
- 68 RAVA, Jess
- 67 FREAME, Jess
- 67 KING, Angel
- 65 EVANS, Amy
- 60 SEABORN, Hannah
- 59 BELL, Ruby
- 58 ANGUS, Rio
- 54 MUIR-THOMPSON, Savannah 29 BENNETT, Cailyn

- 52 GILBEY, Ella
- 50 COONEY, Esther
- 50 SUTHERLAND, Skye
- 46 MARKEY, Mabel
- 46 OSBORNE, Amberly
- 36 GILBEY, Lucy

- 29 McCARTHY, Jessie
- 28 WEIR, Estella
- 26 KELLY, Juliet
- **25** CROFT, Nevada
- **25** LAWRANCE, Elle
- 25 McLAREN, Sienna
- 24 NARDI, Sophia
- 21 FASOLO, Sophia
- 19 ANDERSON, Bec
- 16 ARMSTRONG, April

- 16 FEILDING, Annalise
- 13 HENDERSON, Emma 9 WALTHO, Samantha
- 7 NEWRY, Shakara
- **4** ASHTON, Marlee
- 4 NELSON, Brytiah
- 3 BAGLEY, Stella
- 3 HART, Mickeysha

# **2024 CLUB AWARD WINNERS & RECOGNITION**

#### **SENIOR AWARDS**

MOST VOTES ACROSS ALL GRADES 'George & Stan Mell Memorial Trophy' Hamish Davis

**BEST EMERGING TALENT** 'Les McClements Memorial Trophy' Joshua Howard

LEADING GOAL KICKER 'Warren Ralph Trophy' Alex Manuel

SACRIFICIAL TIGER Oliver Eastland

LEAGUE PLAYERS' PLAYER Jack Maibaum

**RESERVES PLAYERS' PLAYER** Kai Dehavilland

WA STATE MENS Oliver Eastland **Bailey Rogers** 

#### **COLTS AWARDS**

COLTS MVP 'Tony Evans Trophy' Hamish Davis

**COLTS PLAYERS' PLAYER** Aiden Riddle

**COMBINED PPOA** Joseph Hopkyns

#### WA STATE 18S

Cody Angove Charlie Banfield Hugh Boxshall Cody Curtin Hamish Davis **Clancy Dennis** Jaxon Douglas Will Haves Aiden Riddle Max Rohr Austin van der Struyf Oscar Willis

**U18 ALL AUSTRALIAN Clancy Dennis** 

#### WOMENS AWARDS

LEADING GOAL KICKER Adele Arnup

**ROOKIE OF THE YEAR** Lauren Hutton

**PIRANHA** (Most Courageous) Bridie Garlick

PLAYERS' PLAYER Juliet Kelly

TIGER OF THE YEAR Adele Arnup

ENGINE ROOM AWARD Mia Jackson

#### WA STATE TEAM

Kate Orme (C) Adele Arnup Emily Bonser Jayme Harken Claire Ortlepp Anjelique Raison Jacinta Valentini

#### **ROGERS CUP AWARDS**

LEADING GOAL KICKER **Rio Angus** 

**MOST IMPROVED** Lucy Breeze

**PIRANHA** (Most Courageous) Skye Sutherland

PLAYERS' PLAYER Amy Evans

WA SSG 15s Lucy Gilbey Amberly Osborne

WA STATE 16s Hannah Seaborn

WA STATE 18s Juliet Kelly Mia Jackson Claudia Wright

AFL NATIONAL ACADEMY Claudia Wright

- 33 EDWARDS, Evie
- 33 GIBBS, Georgie
- 32 SMITH, Isabella

# ULTIMO

# he deficious BUSSINESS of FOOD SINCE 1997

DELIVERING MEMORABLE CATERING & EVENT EXPERIENCES

**GOOGLE SEARCH 'ULTIMO CATERING'** 

# **2024 CLAREMONT MILESTONES**

### **MENS**

LEAGUE DEBUT	ROUND	VS.	50 GAMES	ROUND	VS.	
Eric Benning	1	West Perth	Oliver Sheldrick	20	West Coast	
Manguru Frederick	1	West Perth	Benjamin Elliott	EF	East Fremantle	
Joshua Howard	1	West Perth				
West Love	1	West Perth	100 GAMES	ROUND	VS.	
Ashton Bryant	2	East Fremantle	Oliver Eastland	3	South Fremantle	
Jack Musika	3	South Fremantle	Lachlan Martinis	6	Swan Districts	
Jasper Peace	3	South Fremantle				
Mitchell Barron	7	Perth	150 GAMES	ROUND	VS.	
Samuel van Rooyen	8	West Coast	Bailey Rogers	17	East Perth	
Hamish Davis	17	East Perth				
Bailey Banfield	20	West Coast				

## **WOMENS**

LEAGUE DEBUT	ROUND	VS.	50 GAMES	ROUND	VS.
Laura Cinanni	1	East Fremantle	Kate Orme	7	Subiaco
Lauren Hutton	2	South Fremantle	Adele Arnup	14	Peel
Abby Maynard	4	East Perth			
Ella Gilbey	6	West Perth			
Savannah Muir-Thomps	on 6	West Perth			
Jess Freame	11	South Fremantle			
May Nicholson	11	South Fremantle			

# **CLAREMONT BALL LEGENDS**

The WAFL Match Ball initiative began in 2001, giving each club the opportunity to produce a special ball for their home games. Every year a player that is considered to have made a significant contribution to the club is placed on the ball. Selection is conducted by the CFC directors of the time by mutual agreement.

2001	Graham MOSS	2011	John O'CONNELL	2021	Anthony JONES
2002	Denis MARSHALL	2012	Wayne HARVEY	2022	Steve MALAXOS
2003	Les MUMME	2013	George MOLONEY	2023	Luke BLACKWELL
2004	Kevin CLUNE	2014	John PARKINSON	2024	Dale KICKETT
2005	Ken CAPORN	2015	Keith HOUGH	WAFLW	BALL LEGENDS
2006	John MCINTOSH	2016	Michael MITCHELL	2021	Isabella LEWIS
2007	Darrell PANIZZA	2017	Jaxon CRABB		Amanda ROBERTSON
2008	Les MCCLEMENTS	2018	Sonny MAFFINA	2023	Charmaine ROGERS
2009	Gerard NEESHAM	2019	Warren RALPH		
2010	Lorne COOK	2020	Sammy CLARKE		



### 2024 WAFL LADDERS

as of the end of the 2024 Home and Away season

#### LEAGUE

	Team	Р	W	L	D	For	Against	%	Pts
1	East Perth	18	14	4	0	1345	1108	121.39%	56
2	Peel Thunder	18	13	5	0	1479	1087	136.06%	52
3	Swan Districts	18	11	6	1	1428	1254	113.88%	46
4	East Fremantle	18	12	6	0	1505	1061	141.85%	44
5	Claremont	18	11	7	0	1304	1126	115.81%	44
6	South Fremantle	18	10	7	1	1274	1189	107.15%	42
7	Subiaco	18	6	12	0	1230	1418	86.74%	24
8	West Perth	18	4	14	0	1330	1549	85.86%	16
9	Perth	18	4	14	0	1080	1364	79.18%	16
10	West Coast	18	4	14	0	1096	1915	57.23%	16

#### RESERVES

	Team	Р	W	L	D	For	Against	%	Pts
1	Claremont	16	15	1	0	1298	880	147.5%	60
2	East Fremantle	16	11	5	0	1295	1086	119.25%	44
3	Subiaco	16	10	6	0	1260	1082	116.45%	40
4	South Fremantle	16	9	7	0	1204	949	126.87%	36
5	Perth	16	9	7	0	1145	1124	101.87%	36
6	East Perth	16	8	8	0	1086	1051	103.33%	32
7	Peel Thunder	16	4	12	0	1152	1274	90.42%	16
8	Swan Districts	16	4	12	0	920	1174	78.36%	16
9	West Perth	16	2	14	0	810	1550	52.26%	8

#### COLTS

	Team	Р	W	L	D	For	Against	%	Pts
1	Claremont	16	14	2	0	1294	785	164.84%	56
2	West Perth	16	12	3	1	1129	833	135.53%	50
3	Subiaco	16	11	5	0	950	905	104.97%	44
4	Swan Districts	16	9	7	0	1074	996	107.83%	36
5	Perth	16	8	7	1	973	928	104.85%	34
6	East Fremantle	16	5	11	0	941	1089	86.41%	20
7	South Fremantle	16	5	11	0	833	1064	78.29%	20
8	East Perth	16	4	12	0	813	1233	65.94%	16
9	Peel Thunder	16	3	13	0	847	1021	82.96%	12

#### WAFLW

	Team	Р	W	L	D	For	Against	%	Pts
1	East Fremantle	14	13	1	0	698	272	256.62%	52
2	Claremont	14	11	3	0	607	323	187.93%	44
3	West Perth	14	9	5	0	635	416	152.64%	36
4	Swan Districts	14	8	6	0	669	463	144.49%	32
5	Subiaco	14	6	8	0	637	430	148.14%	24
6	South Fremantle	14	6	8	0	517	478	108.16%	24
7	East Perth	14	2	12	0	231	953	24.24%	8
8	Peel Thunder	14	1	13	0	205	864	23.73%	4

#### **ROGERS CUP**

	Team	Р	W	L	D	For	Against	%	Pts
1	West Perth	14	14	0	0	887	213	416.43%	56
2	East Fremantle	14	11	3	0	717	439	163.33%	44
3	Subiaco	14	9	5	0	620	493	125.76%	36
4	Swan Districts	14	8	6	0	569	542	104.98%	32
5	South Fremantle	14	7	7	0	479	587	81.6%	28
6	Perth	14	6	8	0	586	561	104.46%	24
7	Claremont	14	5	9	0	511	609	83.91%	20
8	Peel Thunder	14	2	12	0	384	758	50.66%	8
9	East Perth	14	1	13	0	216	767	28.16%	4

### **CFC AWARD WINNERS**

### SANDOVER MEDAL

WAFL F	airest & Best	
1932	K Hough	32 votes
1933	S Clarke	15 votes
1934	S Clarke	24 votes
1936	G Moloney	30 votes
1949	G Maffina	17 votes
1967	J Parkinson	19 votes
1984	S Malaxos	17 votes
1984	M Mitchell	17 votes
2005	J Crabb	39 votes
2007	A Jones	29 votes
2011	L Blackwell	42 votes
2012	K Mitchell	58 votes
2016	J Bolton	49 votes
2018	J Bolton	52 votes
2021	B Rogers	30 votes
2024	C England	19 votes

#### PRENDERGAST MEDAL

WAFL Re	eserves Fairest & Best
1952	G Moss
1982	A Partington
1984	I Rakich
1987	P Owens
1990	D Ham
	K Holmes
	S Gibson
	L Wilson
2006	T Greaney
2008	J Staples
2021	R Morgan
2024	M Inverarity
JACK	CLARKE MEDAL
WAFL C	olts Fairest & Best
1960	B Ham
1969	R Becker
1981	D O'Connell
1987	D O'Connell N Yarran R Malone
1988	R Malone
	D Ham
	B Hendry
	P Leuba
1995	M Dimmock
	H Bokhari
1997	M Pell
1998	J Christopher A Ruck
2004	A Ruck
	R Brabazon
	l Richardson
2010	T Ledger
DHAR	A KERR MEDAL
WAFLW	Fairest & Best
2021	E Smith
2023	J Harken J Harken
2024	J Harken
ROGE	RS CUP FAIREST &
	E O'Donnell

#### SIMPSON MEDAL

BEST

	rand Final or State Gan	ne Best on Ground
1950	G Maffina	AFC Brisbane
	J McIntosh	AFC Hobart
	G Moss	WA vs SA
1981		WA vs SA
	G Shaw	Grand Final
-	P Thorne	
		Grand Final
	B Allan	WA vs SA
	P Thorne	WA vs SA
	B Allan	Grand Final
	B Allan	WA vs SA
1991		Grand Final
	D Kickett	Grand Final
	T Ridley	Grand Final
2008	I Richardson	WA vs QLD
2010	L Blackwell	WA vs VIC
2011	B Wilkes	Grand Final
2012	P Medhurst	Grand Final
	J Bolton	WA vs TAS
2018	J Bolton	WA vs SA
2020	J Bolton	Grand Final
2021		WA vs SA
	McINTOSH MEDA	
	eserves Grand Final Bes	st on Ground
	B Edwards	
	K Mitchell	
	L Broome	
	A Gillespie	
2016	J Richardson	
	HINNEN MEDAL	
	olts Grand Final Best or	n Ground
2009	L Broome	
	A Waterman	
	T Gajewski	
2016	J Waterman	
2010	1 Coolov	
2019	J Cooley Z Zakostolsky	
2023	Z Zakostelsky	
2023 2024	Z Zakostelsky H Davis	
2023 2024 LOU K	Z Zakostelsky H Davis NITTER MEDAL	
2023 2024 LOU K WAFLW	Z Zakostelsky H Davis <b>NITTER MEDAL</b> Grand Final Best on Gr	round
2023 2024 LOU K WAFLW 2022	Z Zakostelsky H Davis NITTER MEDAL Grand Final Best on Gr J Stewart	ound
2023 2024 LOU K WAFLW	Z Zakostelsky H Davis <b>NITTER MEDAL</b> Grand Final Best on Gr	ound
2023 2024 LOU K WAFLW 2022 2024	Z Zakostelsky H Davis NITTER MEDAL Grand Final Best on Gr J Stewart	
2023 2024 LOU K WAFLW 2022 2024 BERNI	Z Zakostelsky H Davis <b>NITTER MEDAL</b> Grand Final Best on Gr J Stewart J Harken	
2023 2024 LOU K WAFLW 2022 2024 BERNI	Z Zakostelsky H Davis NITTER MEDAL Grand Final Best on Gr J Stewart J Harken E NAYLOR MEDA eading Goal Kicker	L
2023 2024 LOU K WAFLW 2022 2024 BERNI WAFL L	Z Zakostelsky H Davis NITTER MEDAL Grand Final Best on Gr J Stewart J Harken E NAYLOR MEDA eading Goal Kicker G Moloney	L 129 goals
2023 2024 LOU K WAFLW 2022 2024 BERNI WAFL La 1940	Z Zakostelsky H Davis NITTER MEDAL Grand Final Best on Gr J Stewart J Harken E NAYLOR MEDA eading Goal Kicker G Moloney R Farmer	L 129 goals 97 goals
2023 2024 LOU K WAFLW 2022 2024 BERNI WAFL La 1940 1943 1976	Z Zakostelsky H Davis NITTER MEDAL Grand Final Best on Gr J Stewart J Harken E NAYLOR MEDA eading Goal Kicker G Moloney R Farmer N Uncle	L 129 goals 97 goals 91 goals
2023 2024 LOU K WAFLW 2022 2024 BERNI WAFL La 1940 1943 1976 1980	Z Zakostelsky H Davis NITTER MEDAL Grand Final Best on Gr J Stewart J Harken E NAYLOR MEDA eading Goal Kicker G Moloney R Farmer N Uncle W Ralph	L 129 goals 97 goals 91 goals 85 goals
2023 2024 LOU K WAFLW 2022 2024 BERNI WAFL La 1940 1943 1976 1980 1981	Z Zakostelsky H Davis NITTER MEDAL Grand Final Best on Gr J Stewart J Harken E NAYLOR MEDA eading Goal Kicker G Moloney R Farmer N Uncle W Ralph W Ralph	L 129 goals 97 goals 91 goals 85 goals 127 goals
2023 2024 LOU K WAFLW 2022 2024 BERNI WAFL La 1940 1943 1976 1980 1981 1982	Z Zakostelsky H Davis NITTER MEDAL Grand Final Best on Gr J Stewart J Harken E NAYLOR MEDA eading Goal Kicker G Moloney R Farmer N Uncle W Ralph W Ralph W Ralph W Ralph	L 129 goals 97 goals 91 goals 85 goals 127 goals 115 goals
2023 2024 LOU K WAFLW 2022 2024 BERNI WAFL La 1940 1943 1976 1980 1981 1982 1983	Z Zakostelsky H Davis NITTER MEDAL Grand Final Best on Gr J Stewart J Harken E NAYLOR MEDA eading Goal Kicker G Moloney R Farmer N Uncle W Ralph W Ralph W Ralph W Ralph W Ralph	L 129 goals 97 goals 91 goals 85 goals 127 goals 115 goals 128 goals
2023 2024 LOU K WAFLW 2022 2024 BERNI WAFL La 1940 1943 1976 1980 1981 1982 1983 1991	Z Zakostelsky H Davis NITTER MEDAL Grand Final Best on Gr J Stewart J Harken E NAYLOR MEDA eading Goal Kicker G Moloney R Farmer N Uncle W Ralph W Ralph W Ralph W Ralph J Hutton	L 129 goals 97 goals 91 goals 85 goals 127 goals 115 goals 128 goals 100 goals
2023 2024 LOU K WAFLW 2022 2024 BERNII WAFL Le 1940 1943 1976 1980 1981 1982 1983 1991 2001	Z Zakostelsky H Davis NITTER MEDAL Grand Final Best on Gr J Stewart J Harken E NAYLOR MEDA eading Goal Kicker G Moloney R Farmer N Uncle W Ralph W Ralph W Ralph W Ralph J Hutton P Medhurst	L 129 goals 97 goals 91 goals 85 goals 127 goals 115 goals 128 goals 100 goals 78 goals
2023 2024 LOU K WAFLW 2022 2024 BERNI WAFL La 1940 1943 1976 1980 1981 1982 1983 1991 2001 2009	Z Zakostelsky H Davis NITTER MEDAL Grand Final Best on Gr J Stewart J Harken E NAYLOR MEDA eading Goal Kicker G Moloney R Farmer N Uncle W Ralph W Ralph W Ralph W Ralph W Ralph J Hutton P Medhurst C Jones	L 129 goals 97 goals 91 goals 85 goals 127 goals 115 goals 128 goals 100 goals 78 goals 77 goals
2023 2024 LOU K WAFLW 2022 2024 BERNII WAFL Le 1940 1943 1976 1980 1981 1982 1983 1991 2001	Z Zakostelsky H Davis NITTER MEDAL Grand Final Best on Gr J Stewart J Harken E NAYLOR MEDA eading Goal Kicker G Moloney R Farmer N Uncle W Ralph W Ralph W Ralph W Ralph J Hutton P Medhurst	L 129 goals 97 goals 91 goals 85 goals 127 goals 115 goals 128 goals 100 goals 78 goals
2023 2024 LOU K WAFLW 2022 2024 BERNI WAFL La 1940 1943 1976 1980 1981 1982 1983 1991 2001 2009	Z Zakostelsky H Davis NITTER MEDAL Grand Final Best on Gr J Stewart J Harken E NAYLOR MEDA eading Goal Kicker G Moloney R Farmer N Uncle W Ralph W Ralph W Ralph W Ralph W Ralph J Hutton P Medhurst C Jones	L 129 goals 97 goals 91 goals 85 goals 127 goals 115 goals 128 goals 100 goals 78 goals 77 goals

#### **BROWNLOW MEDAL**

AFL Fairest &	x best	
<b>1976</b> Gr	aham Moss	Essendon
2015 Na	nt Fyfe	Fremantle
2018 To	m Mitchell	Hawthorn
<b>2019</b> Na	nt Fyfe	Fremantle

#### AFL/VFL TEAM OF THE YEAR

1983	K Hunter K Hunter W Blackwell J Krakouer J Krakouer G McKenna			
1990	C Lewis			
AFL A	LL AUSTRALIAN			
1966	J McIntosh D Marshall			
1969	J McIntosh			
	K Hunter			
1980	B Duperouzel			
1700	K Hunter			
1984	S Malaxos			
	A Daniels			
1985	M Mitchell			
1986	S Malaxos			
	M Mitchell			
1988	S Malaxos			
1991	G McKenna			
1993	B Allan			
	G McKenna			
1994	B Allan			
	G McKenna			
1998	A McIntosh			
	M Gardiner			
	P Medhurst			
2010	H O'Brien			
2014	N Fyfe			
2015	N Fyfe			
2016	J McGovern			
2017	J McGovern			
2010	T Mitchell			
2018	J McGovern T Mitchell			
2019	J McGovern			
	N Fyfe			
2024	J Hogan			
	J McGovern			
	J Waterman			
AFL RISING STAR				

2015 Jesse Hogan

#### JOANNE HUGGINS AWARD

WAFLW Leading Goal Kicker 2023 A Arnup

### THE RP RODRIGUEZ SHIELD

Named after renowned former West Australian football administrator Pat Rodriguez, the Rodriguez Shield was introduced in 1957 to reward the team with the best combined record at league, reserves and senior, colts level. In season 2024, the WAFLW and Rogers Cup competitions were added to the overall calculation of the award. 10 Points are awarded for a WAFL league win with 4 points allocated for colts and reserves wins and 5 points awarded for a WAFLW league win, and 2 points awarded for a Rogers Cup win.

1957 1958	East Fremantle Fast Perth
	Edot i ortin
1959	East Perth
1960	West Perth
1961	East Perth
1962	Swan Districts
1963	Perth
1964	Perth
1965	Swan Districts
1966	East Perth
1967	East Perth
1968	Perth
1969	East Perth
1970	Subiaco

 East Perth Claremont **1973** Subiaco Swan Districts Swan Districts East Perth East Fremantle 1978 Perth Claremont 1980 Swan Districts 1981 Claremont 1982 Claremont South Fremantle **1997** East Fremantle

**1985** East Fremantle 1986 Subiaco 1987 Claremont **1988** Claremont **1989** Claremont **1990** Claremont 1991 Claremont 1992 South Fremantle 2 1993 Claremont 1994 Claremont 1995 Subiaco **1996** East Fremantle **1984** South Fremantle **1998** East Fremantle



Grant Povey accepts the 2024 Rodriguez Shield

1999	West Perth	2013	Claremont
2000	East Perth	2014	Subiaco
2001	South Fremantle	2015	Subiaco
2002	West Perth	2016	South Fremantle
2003	Subiaco	2017	Subiaco
2004	South Fremantle	2018	Subiaco
2005	Subiaco	2019	Subiaco
2006	Subiaco	2020	Claremont
2007	Claremont	2021	Claremont
2008	Subiaco	2022	Subiaco
2009	South Fremantle	2023	East Fremantle
2010	Claremont	2024	Claremont
2011	Claremont		
2012	Claremont		



Claremont Football Club Combined Training Session 2024



### **100 PLUS GAMES FOR CFC**

163 A Hamp

274 D Panizza 273 K Caporn 254 G Moss 231 K Clune 229 L Cook 224 I Richardson 217 W Harvey 204 L Mumme 200 D Crawford 190 G Moloney 189 T Handley 188 J Crabb 183 A Steward 175 D Marshall 172 M Bridgwood 172 R Briggs 171 J Bolton\* 171 N Morton 170 C Rudeforth 168 M Smart 166 M Hann 164 R Harvey

162 CJ Hooper 157 J Dethridge 157 E Lovegrove 156 J O'Connell 156 J Parkinson 156 B Rogers\* 154 B Maister 153 N Salomons 152 R I im 151 S Malaxos 151 R Melville 150 M Elphick 150 N Lee 149 D Idle 147 S Moloney 147 A Jones 147 K Mitchell 146 M Cousens 146 L Kanther 146 J McIntosh 145 D Gooding

142 J Edmeades 141 W Sutherland 140 L Carroll 139 G Pearce 138 B Reynolds 135 P Kyle 134 T Matson 134 J Murphy 133 S Clarke 133 M Quinn 130 J Scott 129 C Jones 128 B Franz 126 S Edwards 125 | Grieve 125 D Hardisty\* 125 K Mann 125 V Orr 124 J Bridgwood 123 W Ralph 122 S Goulding 122 P Jago

122 B Wira 121 L Spencer 121 A Manuel 120 K Hough 119 F Batt 119 B Fairclough 119 M Orzel 118 A Browne 118 T Carlon 118 J Munro 117 L Blackwell 117 M Kuhlmann 116 B Harper 115 M Andrews 115 B Green 115 R Walton **114** *H* Boys 114 J Bradshaw 114 G Maffina 114 W Reynolds 114 D Ringholt 113 B Beecroft

113 B Beresford 113 K Mitchell 113 M Warren 112 W Blackwell 112 G Smith 111 K Guard 110 M Brayshaw 110 R Ditchburn 109 S Scott 109 J Stewart 109 P Thorne **108** L McClements 107 M Aitken 107 A Beers 107 A Daniels 107 D O'Connell 107 J Reid 106 P Burton 106 HJ Compton 106 A Skinner 105 J Crisp 105 L Dwyer

105 D Kowal
105 D Soutar
104 R Moloney
104 S Nimmo
103 M Carlon
103 K Yu
102 J Guard
102 K Worthington
101 P Lushey
101 L Martinis\*
100 R Neates
100 E Sanders
100 N Roberts
100 S Young
\*denotes still playing

### **CFC FAIREST & BEST WINNERS**

1962 L Mumme

1926 No Award 1927 A Stewart 1928 K Hough 1929 E Lovegrove 1930 R Nott 1931 R Cooper 1932 K Hough 1933 S Clarke 1934 S Clarke 1935 J Hooper 1936 G Moloney 1937 S Headon 1938 G Moloney 1939 J Reid 1940 J Reid 1941 H Guthrie 1942 R Farmer 1943 R Sandover 1944 G Russell 1945 W Sutherland 1946 L McClements 1947 W O'Neill 1948 L McClements 1949 G Maffina 1950 L McClements 1951 K Caporn 1952 E Slayford 1953 J Munro 1954 K Caporn 1955 J Hyde 1956 K Allsop 1957 L Mumme 1958 J Hilton 1959 D Marshall 1960 K Clune 1961 D Marshall

1963 D Marshall 1964 K Clune 1965 D Edwards 1966 J McIntosh 1967 J Parkinson 1968 L Cook 1969 J McIntosh 1970 D Marshall 1971 B Duperouzel 1972 V Orr 1973 J lewis 1974 R Melville 1975 D Gooding 1976 A Orr 1977 G Moss 1978 G Moss 1979 G Moss 1980 G Moss 1981 J Krakouer 1982 G Shaw 1983 S Malaxos 1984 S Malaxos 1985 P Davidson 1986 D Panizza 1987 P Thorne 1988 D Pyke 1989 P Thorne 1990 M Hann 1991 D Panizza 1992 D Panizza 1993 D Kickett 1994 Q Leach 1995 R Croxford 1996 B Green 1997 J Guard

1998 C Gardiner 1999 P McKenzie 2000 M Gale 2001 J Crabb 2002 M Quinn 2003 G Harding 2004 M Quinn 2005 J Crabb 2006 D Bandy 2007 J Crabb 2008 I Richardson 2009 L Blackwell 2010 L Blackwell 2011 L Blackwell 2012 K Mitchell 2013 J Murphy 2014 L Blackwell 2015 M Davies 2016 J Bolton 2017 B Banfield 2018 J Bolton 2019 K Mitchell 2020 A Waterman 2021 B Rogers 2022 J Bolton 2023 O Eastland 2024 B Rogers **CFCW** 

# 2019 E Bonser 2020 S Goranova 2021 R Ortlepp 2022 P Hamilton-Smith 2023 C Ortlepp 2024 J Harken



Bailey Rogers and Callan England are chaired off after Bailey's 150th CFC League Game, and Callan's 100th WAFL League Game



Jayme Harken is declared the 2024 Club Champion



Bailey Rogers is awarded the 2024 E.B Cook Medal



## FINANCE YOUR FUTURE BY PARTNERING WITH PACIFIC WA SPECIALISTS IN EQUIPMENT & COMMERCIAL FINANCE



### CONTACT TIM EDWARDS

- M 0433 030 544
- E time@pacificfinance.com.au
- A L2, 1109 Hay Street, West Perth WA 6005W pacificfinance.com.au



•						
CFC PREI	MIERSHIP	TEAMS				
1938 PREMIERSH	ΗΡ ΤΕΔΜ					
		5.0	<u> </u>			
W Sutherland	N Hunt	E Reeves	C Hooper	l Grieve	M Gibson	L Menhennett
S Moloney	J Edmeades	T Serjeant	J Compton	S Headon	H Lovegrove	J Reid
K O'Rielly	W O'Neill	R Heusler	F Hopkins	G Moloney		
Captain: G Molor	New Coach	Leonard	President: HW Me	arcor		
	ont 14.17 (101) defe			ercer		
Result: Clarent	ont 14.17 (101) dele	aleu East Freman	lue 11.13 (77)			
1939 PREMIERSH						
W Sutherland	N Hunt	E Reeves	C Hooper	l Grieve	S Clarke	M Gibson
S Moloney	B Kenworthy	T Serjeant	B Bermingham	S Headon	H Lovegrove	T Julian
G Moloney	W O'Neill	R Heusler	H Guthrie	J Baker	· ·	
-						
Captain: G Molor	5	Leonard	President: HW M	ercer		
Result: Claremo	ont 14.11 (95) defea	ted East Fremantl	e 9.20 (76)			
1940 PREMIERSI	HIP TEAM					
W Sutherland	N Hunt	E Reeves	C Hooper	l Grieve	S Clarke	H Compton
W O'Neill	J Edmeades	T Serjeant	G Moloney	A Byfield	H Lovegrove	J Reid
			T Julian	-	TI LOVEGIOVE	5 Kela
H Maitland	A Shaw	H Guthrie	i Julian	R Kemp		
Captain: G Molo	ney Coach: J	l Leonard	President: HW M	ercer		
Result: Claremo	ont 13.13 (91) defea	ted South Fremar	ntle 9.20 (74)			
1964 PREMIERS	HIP TEAM					
Malatash	I Dathridge	I Provebow	l Brewer	J Parkinson	1 Musack	l Lewis
J McIntosh	J Dethridge	l Brayshaw			A Mycock	
B Fairclough	D Edwards	K Mann	J Rogers	K Clune^	l Fisher	L Mumme
J Fairbrass	M Smart	G Wilson	W Harvey	K Guard	J Grieve	
Captain: L Mumr	ne Coach	J Conway	President: RJ Kyl	e		
	ont 14.18 (102) defe				AK Cluna player	his 200th game
Result. Clarente	JIIL 14.10 (102) Gele	ealeu Last Fremai	Tue 15.0 (70)		A Clune played	i nis 200tri game
1981 PREMIERS	ΗΙΡ ΤΕΔΜ					
G Shaw*	B Farmer	L Kanther	T Pearce	P Krakouer	S Malaxos	G Betts
J Krakouer	N Morton	P Jamieson	W Blackwell	D Panizza	M Aitken	B Beecroft
R Smith	A Daniels	W Ralph	B Harper	M Watson	G Moss	
Captain: G Moss	Coach:		President: W Ma			
				skiell		
Result: Clarem	ont 16.15 (111) defe	eated South Frem	antle 12.24 (96)		*G Shaw awarde	d the Simpson Medal
1987 PREMIERS						
P Thorne*	T Beers	D Klemm	G Neesham	D Kickett	W Ralph	J Scott
C Lewis	P Melesso	P Higgins	D O'Connell	P Owens	S Goulding	G McKenna
B Sutherland	D Pyke	C Shepherd	G Povey	M Hann	B Allan	
	•		•		DAllall	
Captain: G Nees		G Neesham	President: S Scot	tt		
Result: Clarem	ont 20.20 (140) def	eated Subiaco 10.	9 (69)		*P Thorne warde	ed the Simpson Medal
1989 PREMIERS	HIP TEAM					
P Melesso	T Beers	J Scott	G Neesham	S Rowland	W Ralph	M Hann
C Lewis	M Brayshaw	N Park	B Beresford	B Allan*	B Barrows	S Edwards
	-					3 Edwards
K Mitchell	T Evans	P Thorne	D Kickett	P Mann	R Turnbull	
Captain: J Scott	Coach:	G Neesham	President: RP Ky	le		
	ont 15.16 (106) def	eated South Frem			*B Allan warded	the Simpson Medal
						- I
1991 PREMIERS	SHIP TEAM					
		D Kielestt	CMalf	DPaning	GMiles	T Evans
P Gilbert	A McGovern	D Kickett*	C Wolf	D Panizza	G Miles	
P Burton	M Hann	J Guard	D Ballantyne	J Norrish	J Hutton	B Beresford
M Hepburn	A Clark	D Kowal	R Malone	K Mitchell	S Edwards	
Captain: M Han	n Coach	G Neesham	President: LR M	utch		
	iont 19.18 (132) def				*D Kickott award	led the Simpson Medal
Result. Claren	iont 17.10 (152) del	eated Sublaco 6.7	(33)			ied the simpson wedal

1993 PREMIERSI B Beresford C Gerreyn D Klemm Captain: D Panni Result: Claremo	M Hann Q Leach D Muir	K Mitchell J Smith M Brayshaw G Neesham ated West Perth 8.	G Symonds S Edwards^ B Hendry <b>President</b> : JE O'C 12 (60)	B Green D Kickett* P Morgan Connell		D Southern G Edwards led the Simpson Medal ed his 100th game
						ea ne reen game
<b>1996 PREMIERS</b> P Gilbert T johnston D Tovarello <b>Captain</b> : J Guard <b>Result</b> : Claremo	R Harvey A McGovern J Guard	D Muir^ M Gale J Merillo D Panizza ated East Fremantl	C Lewis L Spencer N Stone <b>President</b> : JE O'( e 9.20 (76)	M Gauci G Egan J Ferguson Connell		T Ridley* S Edwards D Pyke ed the Simpson Medal ith played their 50th game
2011 PREMIERS	ΗΙΡ ΤΕΔΜ					
A Browne L Blackwell T Handley <b>Captain</b> : C Rude	B Franz C Rudeforth M Andrews	D Crawford A Foster C McLernon S McPhee eated Subiaco 10.1	B Jones B Wilkes* T Swift <b>President</b> : K Ven I1 (71)	T Lee B Schammer J Murphy ables	L Stevenson I Richardson A Gilligan *B Wilkes award	K Mitchell C Jones G Weedon J Laurie ed the Simpson Medal
2012 PREMIERS T Handley T Swift K Mitchell Captain: L Black Result: Clarem	J Thomson N Suban I Richardson	M Andrews A Foster A Holt M Webb eated East Freman	J McGovern L Stevenson L Blackwell <b>President</b> : K Ven atle 15.8 (98)	D Crawford G Weedon P Medhurst* ables	T Lee R Walton B Nisbett *P Medhurst awa	C Jones B Schammer J Murphy J Laurie arded the Simpson Medal
			•			
2022 PREMIERS J Stewart* A Arnup M Scanlon Captain: R Ortle	M Western R Ortlepp B Hongell	S Garstone P Hamilton-Smit K Bennett J Schwarze	K Orme h B Whyte S Viney <b>President</b> : G Pov	M Dyke K Nichols M Carter vey	T Blackburn C Ortlepp M Webb *J Stewart awarc	J Elisseou T Thoroughgood E Slocombe led the Lou Knitter Medal
2024 PREMIERS K Orme A Arnup E Bonser Captain: A Arnu	R Ortlepp J Harken* J Valentini	K Nichols J Ritchie L Hutton J Schwarze	E Campo M Husband S Viney <b>President</b> : G Pov	B Anderson C Adams R Tuckey vey	C Wright C Ortlepp B Garlick	J Kelly L Cinanni T Orzel

Captain: A ArnupCoach: J SchwarzePresident: G PoveyResult:Claremont 3.2 (20) defeated East Fremantle 2.5 (17)

\*J Harken awarded the Lou Knitter Medal

### **2024 WAFL FIXTURES AND RESULTS**

Round 1         Threaday March 20         West Perth         11.9.(7)         Claremont         9.9.(3)           Round 1         Saturday March 30         South Fremandle         6.7.(43)         East Fremandle         9.9.(3)           Round 1         Saturday March 30         South Fremandle         6.7.(43)         East Frem         11.2.(0.82)           Round 1         Saturday March 30         Swen Districts         21.11.1137)         West Coast         8.8.(54)           Round 2         Saturday April 6         East Frem         6.9.(45)         East Fremantle         22.11.1132)           Round 2         Saturday April 6         Claremont         6.9.(45)         East Fremantle         22.11.1133           Round 3         Saturday April 3         Peel Thunder         10.9.(69)         East Fremantle         9.12.(64)           Round 3         Saturday April 13         Sublaco         10.9.(69)         West Perth         8.17.(65)           Round 3         Saturday April 13         Sublaco         10.10.(70)         Claremont         9.15.(69)           Round 4         Saturday April 13         Sublaco         10.10.(70)         Claremont         9.11.(71)           Round 3         Saturday April 20         West Coast         1.3.1.7.(73)         Su						
Round 1         Saturday March 30         South Fremantle         6.7 (43)         East Perth         12.10 (82)           Round 1         Saturday March 30         Swan Districts         21.11 (137)         West Coast         10.13 (73)           Round 2         Saturday March 30         Perth         10.10 (70)         Subiaco         8.8 (56)           Round 2         Saturday April 6         Claremont         6.9 (45)         East Fremantle         22.11 (143)           Round 2         Saturday April 6         West Coast         8.7 (55)         South Fremantle         21.9 (135)           Round 3         Saturday April 7         Subiaco         14.8 (92)         Peel Thunder         9.12 (66)           Round 3         Saturday April 13         Subiaco         10.9 (69)         East Perth         8.5 (53)           Round 3         Saturday April 13         Subiaco         10.10 (70)         Claremont         9.15 (69)           Round 3         Saturday April 13         Subiaco         10.10 (70)         East Fremantle         11.7 (59)           Round 3         Saturday April 20         Claremont         11.12 (78)         Subiaco         8.9 (73)           Round 4         Saturday April 22         Perth         10.10 (70)         East Fremantle	Round 1	Thursday March 28	West Perth	11.9 (75)	Claremont	11.7 (73)
Round 1         Saturday March 30         Swen Districts         21.11 (137)         West Coast         10.13 (73)           Round 2         Saturday April 6         Perth         10.10 (70)         Subiaco         8.8 (56)           Round 2         Saturday April 6         Claremont         6.7 (55)         South Fremantle         22.11 (133)           Round 2         Saturday April 6         Claremont         6.7 (45)         East Fremantle         22.9 (133)           Round 3         Saturday April 3         East Perth         18.11 (119)         Swan Districts         9.12 (66)           Round 3         Saturday April 3         Peel Thunder         10.9 (67)         East Perth         8.5 (53)           Round 3         Saturday April 13         South Fremantle         10.10 (70)         Claremont         9.7 (65)           Round 3         Saturday April 13         Porth         9.1 (26)         Swan Districts         9.9 (63)           Round 4         Saturday April 20         West Coast         7.3 (55)         Peel Thunder         18.15 (123)           Round 4         Saturday April 20         Claremont         11.12 (78)         Subiaco         8.9 (57)           Round 4         Saturday April 28         Saturday April 28         Sounday April 28	Round 1	Saturday March 30	Peel Thunder	12.10 (82)	East Fremantle	9.9 (63)
Round 1         Saturday March 30         Perth         10.10 (70)         Subiaco         8.8 (54)           Round 2         Saturday April 6         West Coast         8.7 (55)         South Fremantle         22.11 (143)           Round 2         Saturday April 6         East Perth         18.11 (119)         Swan Districts         11.16 (82)           Round 2         Saturday April 6         East Perth         17.14 (116)         Perth         9.14 (68)           Round 3         Saturday April 7         Subiaco         10.9 (69)         East Perth         8.5 (53)           Round 3         Saturday April 13         Subiaco         10.9 (69)         West Perth         8.5 (59)           Round 3         Saturday April 13         Subiaco         10.9 (64)         East Perth         8.5 (59)           Round 3         Saturday April 13         Perth         9.12 (66)         Swan Districts         9.9 (63)           Round 4         Saturday April 20         West Coast         7.13 (55)         Pert Hunder         18.5 (123)           Round 4         Saturday April 21         West Coast         7.11 (53)         South Fremantle         10.11 (71)           Round 5         Sturday April 22         West Perth         7.11 (53)         South Fremantle	Round 1	Saturday March 30	South Fremantle	6.7 (43)	East Perth	12.10 (82)
Round 2         Saturday April 6         West Coast         8.7 (55)         South Fremantle         22.11 (143)           Round 2         Saturday April 6         Claremont         6.9 (45)         East Fremantle         21.9 (133)           Round 2         Saturday April 6         West Perth         13.11 (119)         Swan Districts         11.1.6 (82)           Round 3         Saturday April 13         Subiaco         14.8 (92)         Peel Thunder         9.12 (66)           Round 3         Saturday April 13         South Fremantle         10.9 (69)         East Perth         8.3 (53)           Round 3         Saturday April 13         South Fremantle         10.10 (70)         Claremont         9.15 (69)           Round 3         Saturday April 14         West Coast         13.7 (95)         East Fremantle         14.7 (91)           Round 4         Saturday April 20         West Coast         13.1 (93)         South Fremantle         10.11 (71)           Round 4         Saturday April 20         West Coast         7.13 (55)         East Fremantle         10.11 (71)           Round 5         Thuraday April 20         West Coast         7.13 (55)         South Fremantle         10.11 (71)           Round 5         Saturday April 25         Perth         7.0 (52	Round 1	Saturday March 30	Swan Districts	21.11 (137)	West Coast	10.13 (73)
Round 2         Saturday April 6         Claremont         6.9 (45)         East Fremantle         21.9 (135)           Round 2         Saturday April 6         East Perth         18.11 (119)         Swan Districts         11.16 (82)           Round 2         Saturday April 7         Subiaco         14.8 (92)         Peel Thunder         9.12 (60)           Round 3         Saturday April 13         Subiaco         10.9 (69)         East Perth         8.5 (3)           Round 3         Saturday April 13         Subiaco         10.9 (69)         East Perth         8.5 (3)           Round 3         Saturday April 13         Suth Fremantle         10.10 (70)         Claremont         9.15 (69)           Round 3         Saturday April 14         West Coast         7.13 (55)         Peel Thunder         18.15 (123)           Round 4         Saturday April 20         Claremont         11.12 (78)         Subiaco         8.9 (57)           Round 5         Saturday April 20         Claremont         11.12 (78)         Subiaco         8.9 (67)           Round 5         Saturday April 22         West Perth         7.11 (53)         Subt Fremantle         11.10 (70)           Round 5         Saturday May 4         Subiaco         7.10 (52)         East Perth	Round 1	Saturday March 30	Perth	10.10 (70)	Subiaco	8.8 (56)
Round 2         Saturday April 6         East Perth         18.11 (119)         Swan Districts         11.16 (82)           Round 2         Saturday April 7         Subiaco         14.8 (92)         Peel Thunder         9.12 (66)           Round 3         Saturday April 13         Subiaco         10.9 (69)         East Perth         8.5 (53)           Round 3         Saturday April 13         Subiaco         10.9 (69)         West Perth         8.7 (65)           Round 3         Saturday April 13         Subiaco         10.9 (69)         West Perth         8.7 (65)           Round 3         Saturday April 14         West Coast         13.7 (95)         East Fermantle         14.7 (91)           Round 4         Saturday April 20         Claremont         11.12 (78)         Subiaco         8.9 (57)           Round 5         Sturday April 28         Perth         10.10 (70)         East Perth         10.11 (71)           Round 5         Suday April 28         Swan Districts         11.8 (74)         East Fermantle         11.10 (76)           Round 6         Saturday May 4         Subiaco         7.10 (52)         East Fermantle         17.1 (153)           Round 6         Saturday May 4         Subiaco         10.14 (74)         Perth         4.3 (37	Round 2	Saturday April 6	West Coast	8.7 (55)	South Fremantle	22.11 (143)
Round 2         Saturday April 6         West Parth         17.14 (116)         Parth         9.14 (68)           Round 3         Saturday April 13         Subiaco         114.8 (92)         Peel Thunder         9.12 (66)           Round 3         Saturday April 13         Subiaco         10.9 (69)         East Perth         8.5 (53)           Round 3         Saturday April 13         South Fermantle         10.10 (70)         Claremont         9.15 (69)           Round 3         Saturday April 13         Perth         9.12 (66)         Swan Districts         9.9 (63)           Round 3         Saturday April 20         Claremont         11.12 (78)         Subiaco         8.9 (57)           Round 4         Saturday April 22         West Porth         7.11 (53)         South Fremantle         10.11 (71)           Round 5         Sunday April 28         Swan Districts         11.8 (74)         East Perth         17.11 (79)           Round 6         Saturday May 4         Subiaco         7.10 (52)         East Premantle         10.11 (71)           Round 6         Saturday May 4         Claremont         6.10 (46)         Swan Districts         9.9 (63)           Round 6         Saturday May 4         Claremont         6.10 (46)         Swan Districts	Round 2	Saturday April 6	Claremont	6.9 (45)	East Fremantle	21.9 (135)
Round 2         Sunday April 7         Subiaco         14.8 (92)         Peel Thunder         9.12 (66)           Round 3         Saturday April 13         Peel Thunder         10.9 (69)         East Perth         8.5 (53)           Round 3         Saturday April 13         Subiaco         10.9 (69)         West Perth         8.17 (65)           Round 3         Saturday April 13         Perth         9.12 (66)         Swan Districts         9.9 (63)           Round 4         Saturday April 20         West Coast         7.13 (55)         Peel Thunder         18.15 (123)           Round 4         Saturday April 20         Claremont         11.12 (78)         Subiaco         8.9 (57)           Round 5         Sturday April 28         Perth         7.10 (70)         East Fremantle         10.11 (71)           Round 5         Saturday April 28         Swan Districts         11.18 (74)         East Fremantle         10.11 (70)           Round 6         Saturday May 4         Sobaico         7.10 (52)         East Fremantle         10.11 (76)           Round 6         Saturday May 4         Sobaico         7.10 (52)         East Fremantle         10.11 (76)           Round 6         Saturday May 1         Subiaco         10.12 (72)         South Fremantle	Round 2	Saturday April 6	East Perth	18.11 (119)	Swan Districts	11.16 (82)
Round 3         Saturday April 13         Peel Thunder         10.9 (69)         East Perth         8.5 (53)           Round 3         Saturday April 13         Sublaco         10.9 (69)         West Perth         8.17 (65)           Round 3         Saturday April 13         South Fremantle         10.10 (70)         Claremont         9.15 (69)           Round 3         Saturday April 14         West Coast         13.7 (95)         East Fremantle         14.7 (91)           Round 4         Saturday April 20         West Coast         7.13 (55)         Peel Thunder         18.15 (123)           Round 4         Saturday April 20         Claremont         11.12 (78)         Sublaco         8.9 (57)           Round 5         Thursday April 20         Claremont         11.12 (78)         South Fremantle         11.11 (71)           Round 5         Saturday April 27         West Perth         7.11 (53)         South Fremantle         11.10 (76)           Round 6         Saturday May 4         Subiaco         7.10 (52)         East Fremantle         17.7 (109)           Round 6         Saturday May 4         Subiaco         7.10 (52)         East Fremantle         1.7.7 (109)           Round 7         Saturday May 1         Subiaco         10.14 (74)         Perth	Round 2	Saturday April 6	West Perth	17.14 (116)	Perth	9.14 (68)
Round 3         Saturday April 13         Subjaco         10.9 (69)         West Perth         8.17 (65)           Round 3         Saturday April 13         South Fremantle         10.10 (70)         Clarmont         9.15 (69)           Round 3         Saturday April 14         West Coast         13.7 (95)         East Fremantle         14.7 (91)           Round 4         Saturday April 20         West Coast         7.13 (55)         Peel Thunder         18.15 (123)           Round 4         Saturday April 20         Claremont         11.12 (78)         Subjaco         8.9 (57)           Round 5         Saturday April 27         West Perth         7.11 (53)         South Fremantle         10.11 (71)           Round 5         Sunday April 28         Swan Districts         11.8 (74)         East Fremantle         11.10 (76)           Round 6         Saturday May 4         Subjaco         7.10 (52)         East Fremantle         11.10 (76)           Round 6         Saturday May 4         South Fremantle         10.14 (74)         West Perth         7.2 (51)           Round 6         Saturday May 11         Subjaco         10.12 (72)         South Fremantle         12.7 (79)           Round 7         Saturday May 11         Subjaco         10.12 (72)         So	Round 2	Sunday April 7	Subiaco	14.8 (92)	Peel Thunder	9.12 (66)
Round 3         Saturday April 13         South Fremantle         10.10 (70)         Claremont         9.15 (69)           Round 3         Saturday April 13         Perth         9.12 (66)         Swan Districts         9.9 (63)           Round 4         Saturday April 20         West Coast         13.7 (95)         East Fremantle         14.7 (91)           Round 4         Saturday April 20         Claremont         11.12 (78)         Subiaco         8.9 (57)           Round 5         Thursday April 25         Perth         10.10 (70)         East Fremantle         11.11 (76)           Round 5         Saturday April 28         Swan Districts         11.18 (74)         East Fremantle         11.11 (76)           Round 6         Saturday May 4         Subiaco         7.10 (52)         East Fremantle         11.10 (76)           Round 6         Saturday May 4         South Fremantle         10.14 (74)         West Perth         7.10 (52)           Round 6         Saturday May 11         Swan Districts         9.16 (63)         Swan Districts         9.9 (63)           Round 6         Saturday May 11         Swan Districts         9.16 (64)         Claremont         12.7 (79)           Round 7         Saturday May 11         Swan Districts         9.16 (63)	Round 3	Saturday April 13	Peel Thunder	10.9 (69)	East Perth	8.5 (53)
Round 3         Saturday April 13         Perth         9.12 (64)         Swan Districts         9.9 (63)           Round 3         Sunday April 14         West Coast         13.7 (95)         East Fremantle         14.7 (91)           Round 4         Saturday April 20         West Coast         7.13 (55)         Peel Thunder         18.15 (123)           Round 4         Saturday April 20         Claremont         11.12 (78)         Subiaco         8.9 (57)           Round 5         Thursday April 25         Perth         10.10 (70)         East Perth         13.13 (91)           Round 5         Sunday April 27         West Perth         7.11 (53)         South Fremantle         11.11 (76)           Round 6         Saturday May 4         Subiaco         7.10 (52)         East Fremantle         17.7 (109)           Round 6         Saturday May 4         Claremont         6.10 (46)         Swan Districts         9.9 (63)           Round 6         Saturday May 4         Claremont         6.10 (46)         Swan Districts         9.9 (63)           Round 6         Saturday May 11         Subiaco         10.12 (72)         South Fremantle         12.7 (79)           Round 7         Saturday May 11         Swan Districts         9.16 (63)         East Fremantle <th>Round 3</th> <th>Saturday April 13</th> <th>Subiaco</th> <th>10.9 (69)</th> <th>West Perth</th> <th>8.17 (65)</th>	Round 3	Saturday April 13	Subiaco	10.9 (69)	West Perth	8.17 (65)
Round 3         Sunday April 14         West Coast         13.7 (95)         East Fremantle         14.7 (91)           Round 4         Saturday April 20         West Coast         7.13 (55)         Peel Thunder         18.15 (123)           Round 5         Thursday April 25         Perth         10.10 (70)         East Perth         13.3 (91)           Round 5         Saturday April 27         West Perth         7.11 (53)         South Fremantle         10.11 (71)           Round 6         Saturday April 28         Swan Districts         11.8 (74)         East Fremantle         11.0 (76)           Round 6         Saturday May 4         Subiaco         7.10 (52)         East Fremantle         17.7 (109)           Round 6         Saturday May 4         South Fremantle         10.14 (74)         Perth         4.13 (37)           Round 6         Saturday May 1         Subiaco         10.12 (72)         South Fremantle         12.7 (79)           Round 7         Saturday May 11         Subiaco         10.12 (72)         South Fremantle         12.2 (79)           Round 7         Saturday May 11         Subiaco         10.12 (72)         South Fremantle         12.6 (64)           Round 7         Saturday May 11         Dereth         6.10 (46)         Claremont	Round 3	Saturday April 13	South Fremantle	10.10 (70)	Claremont	9.15 (69)
Round 4         Saturday April 20         West Coast         7.13 (55)         Peel Thunder         18.15 (123)           Round 5         Thursday April 20         Claremont         11.12 (78)         Subiaco         8.9 (57)           Round 5         Thursday April 28         Perth         10.10 (70)         East Perth         13.13 (91)           Round 5         Saturday April 28         Even Perth         7.11 (53)         South Fremantle         10.11 (71)           Round 6         Saturday May 4         Subiaco         7.10 (52)         East Fremantle         11.10 (76)           Round 6         Saturday May 4         Peel Thunder         25.14 (164)         West Perth         7.9 (51)           Round 6         Saturday May 4         Claremont         6.10 (46)         Swan Districts         9.9 (63)           Round 7         Saturday May 11         Subiaco         10.12 (72)         South Fremantle         12.7 (79)           Round 7         Saturday May 11         Subiaco         10.12 (72)         South Fremantle         12.7 (79)           Round 7         Saturday May 11         Subiaco         10.12 (72)         South Fremantle         12.7 (79)           Round 7         Saturday May 11         East Perth         16.0 (64)         Claremont	Round 3	Saturday April 13	Perth	9.12 (66)	Swan Districts	9.9 (63)
Round 4         Saturday April 20         Claremont         11.12 (78)         Subiaco         8.9 (57)           Round 5         Thursday April 25         Perth         10.10 (70)         East Perth         13.13 (91)           Round 5         Saturday April 27         West Perth         7.11 (53)         Soubi Fremantle         10.11 (70)           Round 6         Saturday Mayi 28         Swan Districts         11.8 (74)         East Fremantle         17.7 (109)           Round 6         Saturday May 4         Subiaco         7.10 (52)         East Fremantle         17.7 (109)           Round 6         Saturday May 4         Claremont         6.10 (46)         Swan Districts         9.9 (63)           Round 6         Saturday May 4         Claremont         6.10 (46)         Swan Districts         9.9 (63)           Round 6         Saturday May 4         South Fremantle         10.14 (74)         Perth         4.13 (37)           Round 7         Saturday May 11         Subiaco         10.12 (72)         South Fremantle         12.7 (79)           Round 7         Saturday May 11         Subiaco         10.12 (72)         South Fremantle         10.4 (64)           Round 7         Saturday May 11         Beast Perth         6.10 (46)         Claremont	Round 3	Sunday April 14	West Coast	13.7 (95)	East Fremantle	14.7 (91)
Round 5         Thursday April 25         Perth         10.10 (70)         East Perth         13.13 (91)           Round 5         Saturday April 27         West Perth         7.11 (53)         South Fremantle         10.11 (71)           Round 5         Sunday April 28         Swan Districts         11.8 (74)         East Fremantle         11.10 (76)           Round 6         Saturday May 4         Subiaco         7.10 (52)         East Fremantle         17.7 (109)           Round 6         Saturday May 4         Peel Thunder         25.14 (164)         West Perth         7.9 (51)           Round 6         Saturday May 4         Claremont         6.10 (46)         Swan Districts         9.9 (63)           Round 6         Saturday May 11         Subiaco         10.12 (72)         South Fremantle         12.7 (79)           Round 7         Saturday May 11         Subiaco         10.12 (72)         South Fremantle         12.7 (79)           Round 7         Saturday May 11         Subiaco         10.12 (72)         South Fremantle         12.7 (79)           Round 7         Saturday May 11         Perth         6.10 (46)         Claremont         15.13 (103)           Round 7         Saturday May 11         West Perth         24.12 (156)         West Coast <th>Round 4</th> <th>Saturday April 20</th> <th>West Coast</th> <th>7.13 (55)</th> <th>Peel Thunder</th> <th>18.15 (123)</th>	Round 4	Saturday April 20	West Coast	7.13 (55)	Peel Thunder	18.15 (123)
Round 5         Saturday April 27         West Perth         7.11 (53)         South Fremantle         10.11 (71)           Round 5         Sunday April 28         Swan Districts         11.8 (74)         East Fremantle         11.10 (76)           Round 6         Saturday May 4         Subiaco         7.10 (52)         East Fremantle         17.7 (109)           Round 6         Saturday May 4         Peel Thunder         25.14 (164)         West Perth         7.9 (51)           Round 6         Saturday May 4         Claremont         6.10 (44)         Swan Districts         9.9 (63)           Round 6         Saturday May 4         South Fremantle         10.14 (74)         Perth         4.13 (37)           Round 7         Saturday May 11         Subiaco         10.12 (72)         South Fremantle         12.7 (79)           Round 7         Saturday May 11         Subiaco         10.12 (72)         South Fremantle         12.4 (48)           Round 7         Saturday May 11         Perth         6.10 (46)         Claremont         15.13 (103)           Round 7         Saturday May 11         West Perth         24.12 (156)         West Coast         10.4 (44)           Round 8         Saturday May 25         Peel Thunder         12.14 (84)         South Freman	Round 4	Saturday April 20	Claremont	11.12 (78)	Subiaco	8.9 (57)
Round 5Sunday April 28Swan Districts11.8 (74)East Fremantle11.10 (76)Round 6Saturday May 4Subiaco7.10 (52)East Fremantle17.7 (109)Round 6Saturday May 4Peel Thunder25.14 (164)West Perth7.9 (51)Round 6Saturday May 4Claremont6.10 (46)Swan Districts9.9 (63)Round 6Saturday May 4South Fremantle10.14 (74)Perth4.13 (37)Round 6Sunday May 5East Perth10.14 (74)Perth4.13 (37)Round 7Saturday May 11Subiaco10.12 (72)South Fremantle12.7 (79)Round 7Saturday May 11Swan Districts9.15 (69)Peel Thunder14.4 (88)Round 7Saturday May 11Perth6.10 (46)Claremont15.13 (103)Round 7Saturday May 11West Perth24.12 (156)West Coast10.4 (64)Round 8Saturday May 25West Coast13.10 (88)Claremont9.13 (67)Round 8Saturday May 25East Perth12.14 (86)South Fremantle6.6 (42)Round 8Saturday May 25East Perth12.11 (83)Subiaco8.11 (59)Round 8Saturday May 25East Fremantle11.17 (7)Perth10.13 (73)Round 8Saturday May 25Saturday May 25East Fremantle13.9 (87)West Perth10.13 (73)Round 8Saturday May 25Saturday May 25Saturday May 25Saturday MaySaturday May 25Saturda	Round 5	Thursday April 25	Perth	10.10 (70)	East Perth	13.13 (91)
Round 6         Saturday May 4         Subiaco         7.10 (52)         East Fremantle         17.7 (109)           Round 6         Saturday May 4         Peel Thunder         25.14 (164)         West Perth         7.9 (51)           Round 6         Saturday May 4         Claremont         6.10 (46)         Swan Districts         9.9 (63)           Round 6         Saturday May 5         South Fremantle         10.14 (74)         Perth         4.13 (37)           Round 7         Saturday May 5         East Perth         18.7 (115)         West Coast         6.5 (41)           Round 7         Saturday May 11         Subiaco         10.12 (72)         South Fremantle         12.7 (79)           Round 7         Saturday May 11         Subiaco         10.12 (72)         South Fremantle         12.7 (79)           Round 7         Saturday May 11         Perth         6.10 (46)         Claremont         15.13 (103)           Round 7         Saturday May 11         West Perth         24.12 (156)         West Coast         10.4 (64)           Round 8         Saturday May 25         Peel Thunder         12.14 (86)         South Fremantle         6.6 (42)           Round 8         Saturday May 25         East Perth         12.11 (83)         Subiaco	Round 5	Saturday April 27	West Perth	7.11 (53)	South Fremantle	10.11 (71)
Round 6Saturday May 4Peel Thunder25.14 (164)West Perth7.9 (51)Round 6Saturday May 4Claremont6.10 (46)Swan Districts9.9 (63)Round 6Saturday May 4South Fremantle10.14 (74)Perth4.13 (37)Round 6Sunday May 5East Perth18.7 (115)West Coast6.5 (41)Round 7Saturday May 11Subiaco10.12 (72)South Fremantle12.7 (79)Round 7Saturday May 11Swan Districts9.9 (63)East Perth14.4 (88)Round 7Saturday May 11Perth6.10 (46)Claremont15.13 (103)Round 7Saturday May 11West Perth24.12 (156)West Coast10.4 (64)Round 8Saturday May 25West Coast13.10 (88)Claremont9.13 (67)Round 8Saturday May 25Peel Thunder12.14 (86)South Fremantle6.6 (42)Round 8Saturday May 25East Perth11.11 (77)Perth10.13 (73)Round 8Saturday May 25East Perth10.12 (72)Peel Thunder5.13 (43)Round 8Saturday May 25Swan Districts13.9 (87)West Coast10.11 (74)Round 8Saturday May 25Swan Districts13.9 (87)West Coast10.11 (74)Round 9Saturday June 1Claremont10.12 (72)Peel Thunder5.13 (43)Round 9Saturday June 1Subiaco7.12 (54)Swan Districts9.11 (65)Round 9Saturday June 1 <t< th=""><th>Round 5</th><th>Sunday April 28</th><th>Swan Districts</th><th>11.8 (74)</th><th>East Fremantle</th><th>11.10 (76)</th></t<>	Round 5	Sunday April 28	Swan Districts	11.8 (74)	East Fremantle	11.10 (76)
Round 6Saturday May 4Claremont6.10 (46)Swan Districts9.9 (63)Round 6Saturday May 4South Fremantle10.14 (74)Perth4.13 (37)Round 6Sunday May 5East Perth18.7 (115)West Coast6.5 (41)Round 7Saturday May 11Subiaco10.12 (72)South Fremantle12.7 (79)Round 7Saturday May 11Swan Districts9.15 (69)Peel Thunder14.4 (88)Round 7Saturday May 11Perth6.10 (46)Claremont15.13 (103)Round 7Saturday May 11Perth24.12 (156)West Coast10.4 (64)Round 8Saturday May 25West Coast13.10 (88)Claremont9.13 (67)Round 8Saturday May 25Peel Thunder12.14 (86)South Fremantle6.6 (42)Round 8Saturday May 25East Perth12.11 (83)Subiaco8.11 (59)Round 8Saturday May 25East Perth11.11 (77)Perth10.13 (73)Round 8Saturday May 25Swan Districts13.9 (87)West Perth10.14 (74)Round 9Saturday June 1Claremont10.12 (72)Peel Thunder5.13 (43)Round 9Saturday June 1Claremont10.12 (72)Peel Thunder13.13 (80)Round 9Saturday June 2Perth10.9 (69)West Coast10.11 (71)Round 9Saturday June 3South Fremantle13.9 (87)East Fremantle10.13 (73)Round 9Monday June 3South	Round 6	Saturday May 4	Subiaco	7.10 (52)	East Fremantle	17.7 (109)
Round 6Saturday May 4South Fremantle10.14 (74)Perth4.13 (37)Round 6Sunday May 5East Perth18.7 (115)West Coast6.5 (41)Round 7Saturday May 11Subiaco10.12 (72)South Fremantle12.7 (79)Round 7Saturday May 11Swan Districts9.15 (69)Peel Thunder14.4 (88)Round 7Saturday May 11Perth6.10 (46)Claremont15.13 (103)Round 7Saturday May 11Perth24.12 (156)West Coast10.4 (64)Round 8Saturday May 25West Coast13.10 (88)Claremont9.13 (67)Round 8Saturday May 25Peel Thunder12.14 (86)South Fremantle6.6 (42)Round 8Saturday May 25Peel Thunder12.11 (83)Subiaco8.11 (59)Round 8Saturday May 25East Perth12.11 (83)Subiaco8.11 (59)Round 8Saturday May 25East Fremantle11.11 (77)Perth10.13 (73)Round 9Saturday June 1Claremont10.12 (72)Peel Thunder5.13 (43)Round 9Saturday June 1Claremont10.12 (72)Perth10.13 (73)Round 9Saturday June 1Claremont10.12 (72)Perth10.13 (73)Round 9Suturday June 1Claremont10.2 (72)Peel Thunder13.8 (80)Round 9Suturday June 3South Fremantle13.9 (87)East Fremantle10.13 (73)Round 9Suturday June 3South Freman	Round 6	Saturday May 4	Peel Thunder	25.14 (164)	West Perth	7.9 (51)
Round 6Sunday May 5East Perth18.7 (115)West Coast6.5 (41)Round 7Saturday May 11Subiaco10.12 (72)South Fremantle12.7 (79)Round 7Saturday May 11Swan Districts9.15 (69)Peel Thunder14.4 (88)Round 7Saturday May 11Perth6.10 (46)Claremont15.13 (103)Round 7Saturday May 11East Fremantle9.9 (63)East Perth10.6 (66)Round 7Saturday May 11West Perth24.12 (156)West Coast10.4 (64)Round 8Saturday May 25West Coast13.10 (88)Claremont9.13 (67)Round 8Saturday May 25Peel Thunder12.14 (86)South Fremantle6.6 (42)Round 8Saturday May 25East Frem11.11 (77)Perth10.13 (73)Round 8Saturday May 25Swan Districts13.9 (87)West Perth10.14 (74)Round 9Saturday June 1Claremont10.12 (72)Peel Thunder5.13 (43)Round 9Saturday June 1Subiaco7.12 (54)Swan Districts9.11 (65)Round 9Saturday June 1Subiaco11.17 (83)East Fremantle10.13 (73)Round 9Monday June 3South Fremantle13.9 (87)East Fremantle10.13 (73)Round 9Monday June 3South Fremantle13.9 (87)East Perth13.8 (86)Round 10Sunday June 8Subiaco16.16 (112)West Coast61.11 (47)Round 10Sunday June 9<	Round 6	Saturday May 4	Claremont	6.10 (46)	Swan Districts	9.9 (63)
Round 7         Saturday May 11         Subiaco         10.12 (72)         South Fremantle         12.7 (79)           Round 7         Saturday May 11         Swan Districts         9.15 (69)         Peel Thunder         14.4 (88)           Round 7         Saturday May 11         Perth         6.10 (46)         Claremont         15.13 (103)           Round 7         Saturday May 11         Perth         6.10 (46)         Claremont         15.13 (103)           Round 7         Saturday May 11         West Perth         24.12 (156)         West Coast         10.4 (64)           Round 8         Saturday May 25         West Coast         13.10 (88)         Claremont         9.13 (67)           Round 8         Saturday May 25         Peel Thunder         12.14 (86)         South Fremantle         6.6 (42)           Round 8         Saturday May 25         East Perth         12.11 (83)         Subiaco         8.11 (59)           Round 8         Saturday May 25         East Fremantle         11.11 (77)         Perth         10.13 (73)           Round 9         Saturday June 1         Claremont         10.12 (72)         Peel Thunder         5.13 (43)           Round 9         Saturday June 1         Subiaco         7.12 (54)         Swan Districts	Round 6	Saturday May 4	South Fremantle	10.14 (74)	Perth	4.13 (37)
Round 7Saturday May 11Swan Districts9.15 (69)Peel Thunder14.4 (88)Round 7Saturday May 11Perth6.10 (46)Claremont15.13 (103)Round 7Saturday May 11East Fremantle9.9 (63)East Perth10.6 (66)Round 7Saturday May 11West Perth24.12 (156)West Coast10.4 (64)Round 8Saturday May 25West Coast13.10 (88)Claremont9.13 (67)Round 8Saturday May 25Peel Thunder12.14 (86)South Fremantle6.6 (42)Round 8Saturday May 25East Perth12.11 (83)Subiaco8.11 (59)Round 8Saturday May 25East Fremantle11.11 (77)Perth10.13 (73)Round 8Saturday May 25Swan Districts13.9 (87)West Perth10.14 (74)Round 9Saturday June 1Claremont10.12 (72)Peel Thunder5.13 (43)Round 9Saturday June 1Subiaco7.12 (54)Swan Districts9.11 (65)Round 9Monday June 2Perth10.9 (87)East Fremantle10.11 (71)Round 9Monday June 3South Fremantle13.9 (87)East Fremantle10.13 (73)Round 9Monday June 3South Fremantle13.9 (87)East Perth13.8 (86)Round 9Monday June 3South Fremantle13.9 (87)East Perth13.8 (86)Round 9Monday June 8Subiaco16.16 (112)West Coast6.11 (47)Round 10Sunday June 9 </th <th>Round 6</th> <th>Sunday May 5</th> <th>East Perth</th> <th>18.7 (115)</th> <th>West Coast</th> <th>6.5 (41)</th>	Round 6	Sunday May 5	East Perth	18.7 (115)	West Coast	6.5 (41)
Round 7         Saturday May 11         Perth         6.10 (46)         Claremont         15.13 (103)           Round 7         Saturday May 11         East Fremantle         9.9 (63)         East Perth         10.6 (66)           Round 7         Saturday May 11         West Perth         24.12 (156)         West Coast         10.4 (64)           Round 8         Saturday May 25         West Coast         13.10 (88)         Claremont         9.13 (67)           Round 8         Saturday May 25         Peel Thunder         12.14 (86)         South Fremantle         6.6 (42)           Round 8         Saturday May 25         East Perth         12.11 (83)         Subiaco         8.11 (59)           Round 8         Saturday May 25         East Fremantle         11.11 (77)         Perth         10.13 (73)           Round 9         Saturday June 1         Claremont         10.12 (72)         Peel Thunder         5.13 (43)           Round 9         Saturday June 1         Subiaco         7.12 (54)         Swan Districts         9.11 (65)           Round 9         Monday June 3         South Fremantle         13.9 (87)         East Fremantle         10.13 (73)           Round 9         Monday June 3         South Fremantle         13.9 (87)         East Fremantle	Round 7	Saturday May 11	Subiaco	10.12 (72)	South Fremantle	12.7 (79)
Round 7Saturday May 11East Fremantle9.9 (63)East Perth10.6 (6)Round 7Saturday May 11West Perth24.12 (156)West Coast10.4 (64)Round 8Saturday May 25West Coast13.10 (88)Claremont9.13 (67)Round 8Saturday May 25Peel Thunder12.14 (86)South Fremantle6.6 (42)Round 8Saturday May 25East Perth12.11 (83)Subiaco8.11 (59)Round 8Saturday May 25East Fremantle11.11 (77)Perth10.13 (73)Round 8Saturday May 25Swan Districts13.9 (87)West Perth10.14 (74)Round 9Saturday June 1Claremont10.12 (72)Peel Thunder5.13 (43)Round 9Saturday June 1Subiaco7.12 (54)Swan Districts9.11 (65)Round 9Sunday June 2Perth10.9 (69)West Coast10.11 (71)Round 9Monday June 3South Fremantle13.9 (87)East Fremantle10.13 (73)Round 9Monday June 3South Fremantle13.9 (87)East Fremantle10.13 (73)Round 9Monday June 3South Fremantle13.9 (87)East Perth13.8 (86)Round 9Monday June 3South Fremantle13.9 (87)East Perth13.8 (86)Round 10Saturday June 8Subiaco16.16 (112)West Coast6.11 (47)Round 10Sunday June 9East Fremantle12.10 (82)West Perth5.10 (40)Round 11Saturda	Round 7	Saturday May 11	Swan Districts	9.15 (69)	Peel Thunder	14.4 (88)
Round 7Saturday May 11West Perth24.12 (156)West Coast10.4 (64)Round 8Saturday May 25West Coast13.10 (88)Claremont9.13 (67)Round 8Saturday May 25Peel Thunder12.14 (86)South Fremantle6.6 (42)Round 8Saturday May 25East Perth12.11 (83)Subiaco8.11 (59)Round 8Saturday May 25East Fremantle11.11 (77)Perth10.13 (73)Round 8Saturday May 25Swan Districts13.9 (87)West Perth10.14 (74)Round 9Saturday June 1Claremont10.12 (72)Peel Thunder5.13 (43)Round 9Saturday June 1Subiaco7.12 (54)Swan Districts9.11 (65)Round 9Sunday June 2Perth10.9 (69)West Coast10.11 (71)Round 9Monday June 3South Fremantle13.9 (87)East Fremantle10.13 (73)Round 9Monday June 3South Fremantle11.17 (78)East Perth10.14 (74)Round 9Monday June 3South Fremantle13.9 (87)East Fremantle10.14 (74)Round 9Monday June 3South Fremantle13.9 (87)East Fremantle10.11 (71)Round 9Monday June 3South Fremantle11.17 (73)East Fremantle10.11 (71)Round 9Monday June 3South Fremantle11.17 (83)East Perth13.8 (86)Round 10Sunday June 9East Fremantle12.10 (82)West Coast6.11 (47)Round	Round 7	Saturday May 11	Perth	6.10 (46)	Claremont	15.13 (103)
Round 8Saturday May 25West Coast13.10 (88)Claremont9.13 (67)Round 8Saturday May 25Peel Thunder12.14 (86)South Fremantle6.6 (42)Round 8Saturday May 25East Perth12.11 (83)Subiaco8.11 (59)Round 8Saturday May 25East Fremantle11.11 (77)Perth10.13 (73)Round 8Saturday May 25Swan Districts13.9 (87)West Perth10.14 (74)Round 9Saturday June 1Claremont10.12 (72)Peel Thunder5.13 (43)Round 9Saturday June 1Subiaco7.12 (54)Swan Districts9.11 (65)Round 9Saturday June 2Perth10.9 (69)West Coast10.11 (71)Round 9Monday June 3South Fremantle13.9 (87)East Fremantle10.13 (73)Round 9Monday June 3South Fremantle13.9 (87)East Fremantle10.11 (71)Round 10Saturday June 8Subiaco16.16 (112)West Coast6.11 (47)	Round 7	Saturday May 11	East Fremantle	9.9 (63)	East Perth	10.6 (66)
Round 8 Round 8Saturday May 25 Saturday May 25Peel Thunder12.14 (86) 12.11 (83)South Fremantle6.6 (42)Round 8 Round 8Saturday May 25East Perth12.11 (83)Subiaco8.11 (59)Round 8Saturday May 25East Fremantle11.11 (77)Perth10.13 (73)Round 8Saturday May 25Swan Districts13.9 (87)West Perth10.14 (74)Round 9Saturday June 1Claremont10.12 (72)Peel Thunder5.13 (43)Round 9Saturday June 1Subiaco7.12 (54)Swan Districts9.11 (65)Round 9Sunday June 2Perth10.9 (69)West Coast10.11 (71)Round 9Monday June 3South Fremantle13.9 (87)East Fremantle10.3 (73)Round 9Monday June 3South Fremantle11.17 (83)East Perth10.3 (73)Round 10Saturday June 8Subiaco16.16 (112)West Coast6.11 (47)Round 10Sunday June 9East Perth6.14 (50)Claremont9.5 (59)Round 10Sunday June 9East Fremantle12.10 (82)West Perth5.10 (40)Round 11Saturday June 15Peel Thunder12.12 (84)Perth6.9 (45)Round 11Sunday June 16East Fremantle17.14 (116)Subiaco4.6 (30)Round 11Sunday June 16East Fremantle17.14 (116)Subiaco4.6 (30)Round 11Sunday June 16East Fremantle17.14 (116)Subiaco4.6	Round 7	Saturday May 11	West Perth	24.12 (156)	West Coast	10.4 (64)
Round 8 Round 8Saturday May 25East Perth12.11 (83)Subiaco8.11 (59)Round 8Saturday May 25East Fremantle11.11 (77)Perth10.13 (73)Round 8Saturday May 25Swan Districts13.9 (87)West Perth10.14 (74)Round 9Saturday June 1Claremont10.12 (72)Peel Thunder5.13 (43)Round 9Saturday June 1Subiaco7.12 (54)Swan Districts9.11 (65)Round 9Sunday June 2Perth10.9 (69)West Coast10.11 (71)Round 9Monday June 3South Fremantle13.9 (87)East Fremantle10.13 (73)Round 9Monday June 3South Fremantle13.9 (87)East Fremantle10.13 (73)Round 9Monday June 3South Fremantle13.9 (87)East Fremantle10.11 (71)Round 9Monday June 3South Fremantle11.17 (83)East Perth13.8 (86)Round 10Saturday June 8Subiaco16.16 (112)West Coast6.11 (47)Round 10Sunday June 9East Perth6.14 (50)Claremont9.5 (59)Round 11Saturday June 15Peel Thunder12.12 (84)Perth5.10 (40)Round 11Saturday June 15Swan Districts10.12 (72)South Fremantle6.9 (45)Round 11Sunday June 16East Fremantle17.14 (116)Subiaco4.6 (30)Round 11Sunday June 16East Fremantle13.11 (89)West Coast5.6 (36) <th>Round 8</th> <th>Saturday May 25</th> <th>West Coast</th> <th>13.10 (88)</th> <th>Claremont</th> <th>9.13 (67)</th>	Round 8	Saturday May 25	West Coast	13.10 (88)	Claremont	9.13 (67)
Round 8 Round 8Saturday May 25 Saturday May 25East Fremantle Swan Districts11.11 (77)Perth10.13 (73)Round 8Saturday May 25Swan Districts13.9 (87)West Perth10.14 (74)Round 9Saturday June 1Claremont10.12 (72)Peel Thunder5.13 (43)Round 9Saturday June 1Subiaco7.12 (54)Swan Districts9.11 (65)Round 9Sunday June 2Perth10.9 (69)West Coast10.11 (71)Round 9Monday June 3South Fremantle13.9 (87)East Fremantle10.13 (73)Round 9Monday June 3South Fremantle13.9 (87)East Fremantle10.13 (73)Round 10Saturday June 3South Fremantle13.9 (87)East Fremantle10.13 (73)Round 10Saturday June 8Subiaco16.16 (112)West Coast6.11 (47)Round 10Sunday June 9East Perth6.14 (50)Claremont9.5 (59)Round 10Sunday June 9East Fremantle12.10 (82)West Perth5.10 (40)Round 11Saturday June 15Peel Thunder12.12 (84)Perth6.9 (45)Round 11Sunday June 16East Fremantle17.14 (116)Subiaco4.6 (30)Round 12Saturday June 12South Fremantle13.11 (89)West Coast5.6 (36)	Round 8	Saturday May 25	Peel Thunder	12.14 (86)	South Fremantle	6.6 (42)
Round 8Saturday May 25Swan Districts13.9 (87)West Perth10.14 (74)Round 9Saturday June 1Claremont10.12 (72)Peel Thunder5.13 (43)Round 9Saturday June 1Subiaco7.12 (54)Swan Districts9.11 (65)Round 9Sunday June 2Perth10.9 (69)West Coast10.11 (71)Round 9Monday June 3South Fremantle13.9 (87)East Fremantle10.13 (73)Round 9Monday June 3West Perth11.17 (83)East Perth13.8 (86)Round 10Saturday June 8Subiaco16.16 (112)West Coast6.11 (47)Round 10Sunday June 9East Perth6.14 (50)Claremont9.5 (59)Round 10Sunday June 9East Fremantle12.10 (82)West Perth5.10 (40)Round 11Saturday June 15Peel Thunder12.12 (84)Perth6.9 (45)Round 11Sunday June 15Swan Districts10.12 (72)South Fremantle6.9 (45)Round 11Sunday June 16East Fremantle17.14 (116)Subiaco4.6 (30)Round 12Saturday June 16East Fremantle17.14 (116)West Coast5.6 (36)	Round 8	Saturday May 25	East Perth	12.11 (83)	Subiaco	8.11 (59)
Round 9Saturday June 1Claremont10.12 (72)Peel Thunder5.13 (43)Round 9Saturday June 1Subiaco7.12 (54)Swan Districts9.11 (65)Round 9Sunday June 2Perth10.9 (69)West Coast10.11 (71)Round 9Monday June 3South Fremantle13.9 (87)East Fremantle10.13 (73)Round 9Monday June 3West Perth11.17 (83)East Perth13.8 (86)Round 10Saturday June 8Subiaco16.16 (112)West Coast6.11 (47)Round 10Sunday June 9East Perth6.14 (50)Claremont9.5 (59)Round 10Sunday June 9East Fremantle12.10 (82)West Perth5.10 (40)Round 11Saturday June 15Peel Thunder12.12 (84)Perth6.9 (45)Round 11Saturday June 16East Fremantle17.14 (116)Subiaco4.6 (30)Round 12Saturday June 22South Fremantle13.11 (89)West Coast5.6 (36)	Round 8	Saturday May 25	East Fremantle	11.11 (77)	Perth	10.13 (73)
Round 9Saturday June 1Subiaco7.12 (54)Swan Districts9.11 (65)Round 9Sunday June 2Perth10.9 (69)West Coast10.11 (71)Round 9Monday June 3South Fremantle13.9 (87)East Fremantle10.13 (73)Round 9Monday June 3West Perth11.17 (83)East Perth13.8 (86)Round 10Saturday June 8Subiaco16.16 (112)West Coast6.11 (47)Round 10Sunday June 9East Perth6.14 (50)Claremont9.5 (59)Round 10Sunday June 9East Fremantle12.10 (82)West Perth5.10 (40)Round 11Saturday June 15Peel Thunder12.12 (84)Perth6.9 (45)Round 11Saturday June 15Swan Districts10.12 (72)South Fremantle6.9 (45)Round 11Saturday June 16East Fremantle17.14 (116)Subiaco4.6 (30)Round 12Saturday June 22South Fremantle13.11 (89)West Coast5.6 (36)		Saturday May 25	Swan Districts	13.9 (87)		10.14 (74)
Round 9Sunday June 2Perth10.9 (69)West Coast10.11 (71)Round 9Monday June 3South Fremantle13.9 (87)East Fremantle10.13 (73)Round 9Monday June 3West Perth11.17 (83)East Perth13.8 (86)Round 10Saturday June 8Subiaco16.16 (112)West Coast6.11 (47)Round 10Sunday June 9East Perth6.14 (50)Claremont9.5 (59)Round 10Sunday June 9East Fremantle12.10 (82)West Perth5.10 (40)Round 11Saturday June 15Peel Thunder12.12 (84)Perth6.9 (45)Round 11Sunday June 16East Fremantle17.14 (116)Subiaco4.6 (30)Round 12Saturday June 22South Fremantle13.11 (89)West Coast5.6 (36)		-	Claremont	10.12 (72)	Peel Thunder	5.13 (43)
Round 9Monday June 3South Fremantle13.9 (87)East Fremantle10.13 (73)Round 9Monday June 3West Perth11.17 (83)East Perth13.8 (86)Round 10Saturday June 8Subiaco16.16 (112)West Coast6.11 (47)Round 10Sunday June 9East Perth6.14 (50)Claremont9.5 (59)Round 10Sunday June 9East Fremantle12.10 (82)West Perth5.10 (40)Round 11Saturday June 15Peel Thunder12.12 (84)Perth6.9 (45)Round 11Saturday June 16East Fremantle17.14 (116)Subiaco4.6 (30)Round 12Saturday June 22South Fremantle13.11 (89)West Coast5.6 (36)		,		7.12 (54)		9.11 (65)
Round 9Monday June 3West Perth11.17 (83)East Perth13.8 (86)Round 10Saturday June 8Subiaco16.16 (112)West Coast6.11 (47)Round 10Sunday June 9East Perth6.14 (50)Claremont9.5 (59)Round 10Sunday June 9East Fremantle12.10 (82)West Perth5.10 (40)Round 11Saturday June 15Peel Thunder12.12 (84)Perth6.9 (45)Round 11Saturday June 15Swan Districts10.12 (72)South Fremantle6.9 (45)Round 11Sunday June 16East Fremantle17.14 (116)Subiaco4.6 (30)Round 12Saturday June 22South Fremantle13.11 (89)West Coast5.6 (36)						
Round 10Saturday June 8Subiaco16.16 (112)West Coast6.11 (47)Round 10Sunday June 9East Perth6.14 (50)Claremont9.5 (59)Round 10Sunday June 9East Fremantle12.10 (82)West Perth5.10 (40)Round 11Saturday June 15Peel Thunder12.12 (84)Perth5.10 (40)Round 11Saturday June 15Swan Districts10.12 (72)South Fremantle6.9 (45)Round 11Sunday June 16East Fremantle17.14 (116)Subiaco4.6 (30)Round 12Saturday June 22South Fremantle13.11 (89)West Coast5.6 (36)						
Round 10Sunday June 9East Perth6.14 (50)Claremont9.5 (59)Round 10Sunday June 9East Fremantle12.10 (82)West Perth5.10 (40)Round 11Saturday June 15Peel Thunder12.12 (84)Perth5.10 (40)Round 11Saturday June 15Swan Districts10.12 (72)South Fremantle6.9 (45)Round 11Sunday June 16East Fremantle17.14 (116)Subjaco4.6 (30)Round 12Saturday June 22South Fremantle13.11 (89)West Coast5.6 (36)		-				
Round 10         Sunday June 9         East Fremantle         12.10 (82)         West Perth         5.10 (40)           Round 11         Saturday June 15         Peel Thunder         12.12 (84)         Perth         5.10 (40)           Round 11         Saturday June 15         Swan Districts         10.12 (72)         South Fremantle         6.9 (45)           Round 11         Sunday June 16         East Fremantle         17.14 (116)         Subjaco         4.6 (30)           Round 12         Saturday June 22         South Fremantle         13.11 (89)         West Coast         5.6 (36)		-				
Round 11Saturday June 15Peel Thunder12.12 (84)Perth5.10 (40)Round 11Saturday June 15Swan Districts10.12 (72)South Fremantle6.9 (45)Round 11Sunday June 16East Fremantle17.14 (116)Subiaco4.6 (30)Round 12Saturday June 22South Fremantle13.11 (89)West Coast5.6 (36)		-				
Round 11Saturday June 15Swan Districts10.12 (72)South Fremantle6.9 (45)Round 11Sunday June 16East Fremantle17.14 (116)Subiaco4.6 (30)Round 12Saturday June 22South Fremantle13.11 (89)West Coast5.6 (36)						
Round 11         Sunday June 16         East Fremantle         17.14 (116)         Subiaco         4.6 (30)           Round 12         Saturday June 22         South Fremantle         13.11 (89)         West Coast         5.6 (36)						
Round 12Saturday June 22South Fremantle13.11 (89)West Coast5.6 (36)		-				
Round 12         Saturday June 22         Swan Districts         12.7 (79)         East Perth         11.12 (78)		-				
	Round 12	Saturday June 22	Swan Districts	12.7 (79)	East Perth	11.12 (78)

Round 12	Saturday June 22	Claremont	8.13 (61)	Perth	6.6 (42)
Round 12	Saturday June 22	West Perth	11.10 (76)	Peel Thunder	12.8 (80)
Round 13	Saturday June 29	Peel Thunder	9.6 (60)	Subiaco	9.12 (66)
Round 13	Saturday June 29	Perth	16.4 (100)	West Perth	11.7 (73)
Round 13	Saturday June 29	East Perth	10.8 (68)	South Fremantle	10.5 (65)
Round 13	Sunday June 30	Swan Districts	16.8 (104)	West Coast	12.8 (80)
Round 13	Sunday June 30	East Fremantle	8.5 (53)	Claremont	9.8 (62)
Round 14	Saturday July 6	Peel Thunder	18.8 (116)	West Coast	6.6 (42)
Round 14	Saturday July 6	Claremont	10.8 (68)	South Fremantle	8.9 (57)
Round 14	Saturday July 6	Subiaco	11.9 (75)	East Perth	11.12 (78)
Round 14	Saturday July 6	Perth	7.9 (51)	East Fremantle	9.11 (65)
Round 14	Saturday July 6	West Perth	11.13 (79)	Swan Districts	21.16 (142)
Round 15	Saturday July 13	West Coast	17.12 (114)	West Perth	16.10 (106)
Round 15	Saturday July 13	East Fremantle	13.11 (89)	Peel Thunder	10.6 (66)
Round 15	Saturday July 13	Swan Districts	12.10 (82)	Claremont	10.15 (75)
Round 16	Saturday July 20	East Perth	11.15 (81)	Perth	11.8 (74)
Round 16	Saturday July 20	West Perth	9.6 (60)	East Fremantle	11.10 (76)
Round 16	Saturday July 20	South Fremantle	17.10 (112)	Subiaco	10.8 (68)
Round 17	Saturday July 27	Subiaco	16.11 (107)	West Coast	13.10 (88)
Round 17	Saturday July 27	South Fremantle	8.12 (60)	Swan Districts	8.12 (60)
Round 17	Saturday July 27	Claremont	13.9 (87)	East Perth	3.10 (28)
Round 17	Saturday July 27	Perth	10.7 (67)	Peel Thunder	13.8 (86)
Round 18	Saturday August 3	Perth	13.16 (94)	West Coast	6.10 (46)
Round 18	Saturday August 3	East Perth	10.7 (67)	West Perth	6.13 (49)
Round 18	Saturday August 3	Peel Thunder	17.10 (112)	Claremont	11.11 (77)
Round 18	Saturday August 3	Swan Districts	13.10 (88)	Subiaco	10.8 (68)
Round 18	Saturday August 3	East Fremantle	17.16 (118)	South Fremantle	7.10 (52)
Round 19	Saturday August 10	West Coast	7.9 (51)	East Perth	17.16 (118)
Round 19	Saturday August 10	Subiaco	16.4 (100)	Perth	8.8 (56)
Round 19	Saturday August 10	Claremont	11.17 (83)	West Perth	6.17 (53)
Round 19	Saturday August 10	South Fremantle	9.7 (61)	Peel Thunder	10.11 (71)
Round 19	Saturday August 10	East Fremantle	15.10 (100)	Swan Districts	9.10 (64)
Round 20	Saturday August 17	Peel Thunder	7.12 (54)	Swan Districts	3.5 (23)
Round 20	Saturday August 17	East Perth	4.9 (33)	East Fremantle	3.12 (30)
Round 20	Saturday August 17	Perth	6.2 (38)	South Fremantle	7.1 (43)
Round 20	Saturday August 17	Claremont	12.7 (79)	West Coast	3.3 (21)
Round 20	Saturday August 17	West Perth	8.10 (58)	Subiaco	5.12 (42)
Round 21	Saturday August 24	East Fremantle	12.17 (89)	West Coast	4.5 (29)
Round 21	Saturday August 24	Swan Districts	10.14 (74)	Perth	2.7 (19)
Round 21	Saturday August 24	South Fremantle	12.9 (81)	West Perth	9.9 (63)
Round 21	Saturday August 24	East Perth	6.13 (49)	Peel Thunder	4.5 (29)
Round 21	Sunday August 25	Subiaco	7.9 (51)	Claremont	14.16 (100)
Finals Week 1	Saturday August 31	Peel Thunder	7.6 (48)	Swan Districts	10.5 (65)
Finals Week 1	Sunday September 1	East Fremantle	7.13 (55)	Claremont	12.7 (79)
Finals Week 2	Saturday September 7	East Perth	11.6 (72)	Swan Districts	6.8 (44)
Finals Week 2	Sunday September 8	Peel Thunder	7.7 (49)	Claremont	6.12 (48)
Preliminary Final	Sunday September 15	Swan Districts	9.2 (56)	Peel Thunder	15.13 (103)
Grand Final	Sunday September 22	East Perth	8.11 (59)	Peel Thunder	14.8 (92)

 $\mathbf{F}$ 

### Ē

### **CLAREMONT RECORD OF FINALS APPEARANCE**

YEAR	FINISHED	СОАСН	FINAL	TEAMS & SCORES
1936	Runner-Up	RT (Dick) Lawn	2nd Semi	Claremont 11.13 (79) def East Fremantle 9.20 (74)
			Grand Final	East Perth 11.5 (71) def Claremont 9.6 (60)
1937	Runner-Up	RT (Dick) Lawn	2nd Semi	Claremont 13.10 (88) def East Fremantle 10.14 (74)
			Grand Final	East Fremantle 14.13 (97) def Claremont 13.9 (87)
1938	Premiers	J (Johnny) Leonard	2nd Semi	Claremont 17.19 (121) def East Fremantle 13.18 (96)
			Grand Final	Claremont 13.16 (94) drew East Fremantle 14.10 (94)
			Grand Final Replay	Claremont 14.17 (101) def East Fremantle 11.10 (74)
1939	Premiers	J (Johnny) Leonard	2nd Semi	East Fremantle 15.15 (105) def Claremont 9.14 (68)
			Preliminary	Claremont 10.17(77) def East Perth 11.5 (71)
			Grand Final	Claremont 14.11 (95) def East Fremantle 11.10 (76)
1940	Premiers	J (Johnny) Leonard	2nd Semi	South Fremantle 19.16 (130) def Claremont 17.13 (115)
			Preliminary	Claremont 19.17 (131) def East Fremantle 13.17 (95)
			Grand Final	Claremont 13.13 (91) def South Fremantle 9.20 (74)
1941	Fourth	J (Johnny) Leonard	1st Semi	South Fremantle 15.14 (104) def Claremont 11.21 (87)
1942	Runner-Up	EF (Jack) Reeves	1st Semi	Claremont 7.20 (62) def East Perth 7.7 (49)
			Preliminary	Claremont 11.6 (72) def East Fremantle 9.11 (65)
			Grand Final	West Perth 19.16 (130) def Claremont 11.13 (79)
1952	Third	GL (Sonny) Maffina	1st Semi	Claremont 7.14 (56) def East Perth 6.7 (43)
			Preliminary	South Fremantle 12.11 (83) def Claremont 6.11 (47)
1964	Premiers	JF (Jim) Conway	1st Semi	Claremont 10.13 (73) def Subiaco 8.13 (61)
			Preliminary	Claremont 13.18 (96) def Perth 12.15 (87)
			Grand Final	Claremont 14.18 (102) def East Fremantle 15.8 (98)
1965	Third	JF (Jim) Conway	2nd Semi	Swan Districts 9.14 (68) def Claremont 6.12 (48)
			Preliminary	East Fremantle 9.15 (69) def Claremont 8.8 (56)
1971	Fourth	Denis Marshall	1st Semi	East Fremantle 18.21 (129) def Claremont 11.16 (82)
1972	Runner-Up	Verdun Howell	2nd Semi	East Perth 12.14 (86) def Claremont 11.3 (69)
			Preliminary	Claremont 15.15 (105) def Perth 10.14 (74)
			Grand Final	East Perth 9.17 (71) def Claremont 8.8 (56)
1979	Third	Graham Moss	2nd Semi	South Fremantle 17.21 (123) def Claremont 14.19 (103)
			Preliminary	East Fremantle 19.20 (134) def Claremont 15.17 (107)
1980	Fourth	Graham Moss	1st Semi	East Perth 19.18 (132) def Claremont 15.10 (100)
1981	Premiers	Graham Moss	2nd Semi	Claremont 14.24 (108) def Swan Districts 12.9 (81)
			Grand Final	Claremont 16.15 (111) def South Fremantle 12.24 (96)
1982	Runner-Up	Graham Moss	2nd Semi	Swan Districts 14.26 (110) def Claremont 12.10 (82)
			Preliminary	Claremont 18.23 (131) def West Perth 13.15 (93)
			Grand Final	Swan Districts 18.19 (127) def Claremont 11.12 (78)
1983	Runner-Up	Graham Moss	2nd Semi	Claremont 20.11 (131) def South Fremantle 14.26 (110)
		o 1	Grand Final	Swan Districts 15.14 (104) def Claremont 12.11 (83)
1984	Third	Graham Moss	1st Semi	Claremont 23.10 (148) def East Perth 19.12 (126)
100/			Preliminary	Swan Districts 16.18 (114) def Claremont 14.9 (93)
1986	Fourth	Graham Moss	1st Semi	Perth 24.18 (162) def Claremont 13.11 (89)
1987	Premiers	Gerard Neesham	2nd Semi	Claremont 19.11 (125) def Subiaco 7.13 (55)
1000	Duran an Lin		Grand Final	Claremont 20.20 (140) def Subiaco 10.9 (69)
1988	Runner-Up	Gerard Neesham	2nd Semi Grand Final	Claremont 22.12 (144) def Subiaco 17.17 (119)
1989	Premiers	Gerard Neesham	2nd Semi	Subiaco 19.8 (122) def Claremont 8.12 (60) South Fremantle 16.9 (105) def Claremont 12.17 (89)
1707	Fremiers	Gerard Neesnam		
			Preliminary Grand Final	Claremont 17.14 (116) def East Fremantle 12.13 (85)
1000	Pupper Up	Gorard Nassham	2nd Semi	Claremont 15.16 (106) def South Fremantle 5.9 (39)
1990	Runner-Up	Gerard Neesham	Grand Final	Claremont 10.14 (74) def Swan Districts 9.13 (67) Swan Districts 16 7 (103) def Claremont 10 17 (67)
1991	Premiers	Gerard Neesham	2nd Semi	Swan Districts 16.7 (103) def Claremont 10.17 (67) Claremont 19.20 (134) def Subiaco 10.6 (66)
1771	rienners		Grand Final	Claremont 19.20 (134) del Sublaco 10.8 (86) Claremont 19.18 (132) def Sublaco 8.7 (55)

### **CLAREMONT RECORD OF FINALS APPEARANCE**

	FINISHED	COACH	FINAL	TEAMS & SCORES
1993	Premiers	Gerard Neesham	Qualifying	Claremont 12.12 (84) def Swan Districts 9.7 (61)
			2nd Semi	Claremont 15.12 (102) def West Perth 14.7 (91)
			Grand Final	Claremont 13.12 (90) def West Perth 8.12 (60)
1994	Runner-Up	Gerard Neesham &	2nd Semi	Claremont 17.13 (115) def East Fremantle 11.2 (68)
		Mark Riley	Grand Final	East Fremantle 13.13 (91) def Claremont 10.10 (70)
1996	Premiers	Darrell Panizza	2nd Semi	East Perth 15.6 (96) def Claremont 12.18 (90)
			Preliminary	Claremont 11.16 (82) def East Fremantle 5.10 (40)
			Grand Final	Claremont 13.8 (86) def East Perth 12.12 (84)
2000	Fourth	Don Pyke	1st Semi	East Fremantle 12.9 (81) def Claremont 9.11 (65)
2001	Third	Mark Riley	2nd Semi	East Perth 20.13 (133) def Claremont 9,7 (61)
			Preliminary	South Fremantle 14.9 (93) def Claremont 12.13 (85)
2003	Fourth	Guy McKenna	1st Semi	East Perth 11.9 (75) def Claremont 6.9 (45)
2004	Runner-Up	Ashley Prescott	2nd Semi	Subiaco 19.14 (128) def Claremont 9.14 (68)
		,	Preliminary	Claremont 16.12 (108) def Swan Districts 9.17 (71)
			Grand Final	Subiaco 15.9 (99) def Claremont 7.9 (51)
2005	Runner-Up	Ashley Prescott	1st Semi	Claremont 16.14 (110) def Swan Districts 11.6 (72)
			Preliminary	Claremont 14.12 (96) def Subiaco 11.6 (72)
			Grand Final	South Fremantle 17.8 (110) def Claremont 7.12 (54)
2006	Third	Ashley Prescott	1st Semi	Claremont 21.18 (144) def West Perth 8.10 (58)
2000	mild	Ashley Trescott	Preliminary	South Fremantle 16.13 (109) def Claremont 16.10 (106)
2007	Runner-Up	Ashley Prescott	2nd Semi	Claremont 16.13 (109) def Subiaco 14.10 (94)
2007	Runner op	Ashiey Preseote	Grand Final	Subiaco 15.13 (103) def Claremont 9.8 (62)
2010	Runner-Up	Simon McPhee	2nd Semi	Claremont 17.17 (119) def Swan Districts 10.9 (69)
2010	Runner-op	Simon wich nee	Grand Final	Swan Districts 14.16 (100) def Claremont 14.15 (99)
2011	Premiers	Simon McPhee	2nd Semi	Claremont 23.13 (151) def West Perth 10.6 (66)
2011	Freimers	SITION WICF TIEE	Grand Final	Claremont 19.13 (127) def Subiaco 10.11 (71)
2012	Premiers	Marc Webb	2nd Semi	
2012	Premiers	Marc Webb		Claremont 17.16 (118) def Swan Districts 14.2 (86)
2012	Think	N 4	Grand Final 2nd Semi	Claremont 18.15 (124) def East Fremantle 15.8 (98)
2013	Third	Marc Webb		West Perth 11.21 (87) def Claremont 12.11 (83)
0045	<b>F</b> : 6.1		Preliminary	East Perth 24.12 (156) def Claremont 14.9 (93)
2015	Fifth	Michael Broadbridge	Elimination	East Perth 13.15 (93) def Claremont 9.7 (61)
2018	Fourth	Darren Harris	Elimination	Claremont 12.11 (83) def East Perth 8.7 (66)
			1st Semi	West Perth 19.9 (123) def Claremont 10.10 (70)
2019	Third	Darren Harris	Qualifying	South Fremantle 11.5 (71) def Claremont 9.10 (64)
			1st Semi	Claremont 10.6 (66) def West Coast 8.12 (60)
			Preliminary	South Fremantle 9.9 (63) def Claremont 4.9 (33)
2020	Runner-Up	Darren Harris	2nd Semi	Claremont 10.11 (71) def South Fremantle 3.6 (24)
			Grand Final	South Fremantle 6.10 (46) def Claremont 6.7 (43)
2021	Third	Ashley Prescott	Qualifying	South Fremantle 9.11 (65) def Claremont 9.10 (64)
			1st Semi	Claremont 14.8 (92) def West Perth 10.8 (68)
			Preliminary	South Fremantle 6.7 (43) def Claremont 4.8 (32)
2022	Runner-Up	Ashley Prescott	Qualifying	East Fremantle 16.10 (106) def Claremont 8.10 (58)
			1st Semi	Claremont 16.15 (111) def Peel Thunder 8.4 (52)
			Preliminary	Claremont 10.11 (71) def East Fremantle 6.7 (43)
			Grand Final	West Perth 10.9 (69) def Claremont 8.9 (57)
2023	Fourth	Ashley Prescott	Elimination	Claremont 11.6 (72) def East Perth 9.6 (60)
			1st Semi	Subiaco 12.16 (88) def Claremont 8.1 (49)
2024	Fourth	Ashley Prescott	Elimination	Claremont 12.7 (79) def East Fremantle 7.13 (55)
		-	1st Semi	Peel Thunder 7.7 (49) def Claremont 6.12 (48)

E



### WAFL PREMIERS & POSITIONS

-										
YEAR	PREMIERS	SECOND	THIRD	FOURTH	FIFTH	SIXTH	SEVENTH	EIGTH	NINTH	TENTH
1891	Fremantle	Rovers	West Perth	-	-	-	-	-	-	-
1892	Fremantle	West Perth	Rovers	-	-	-	-	-	-	-
1893	Fremantle	West Perth	Rovers	-	-	-	-	-	-	-
1894	Fremantle	West Perth	Rovers	-	-	-	-	-	-	-
1895	Fremantle	Rovers	West Perth	Imperials	-	-	-	-	-	-
1896	Fremantle	Imperials	West Perth	Rovers	-	-	-	-	-	-
1897	West Perth	Fremantle	Imperials	Rovers	-	-	-	-	-	-
1898	Fremantle	West Perth	Rovers	E Fremantle	-	-	-	-	-	-
1899	West Perth	E Fremantle	Rovers	Fremantle	-	-	-	-	-	-
1900	E Fremantle	S Fremantle	West Perth	Perth	-	-	-	-	-	-
1901	West Perth	E Fremantle	S Fremantle	Perth	N Fremantle	Subiaco	-	-	-	-
	E Fremantle		N Fremantle		S Fremantle		-	-	-	-
	E Fremantle		Perth		S Fremantle		-	-	-	-
	E Fremantle			N Fremantle			-	-	-	-
				S Fremantle		Subiaco	-	-	-	-
	E Fremantle		S Fremantle			M Junction		Subiaco	-	-
	Perth	E Fremantle		S Fremantle			M Junction	Subiaco	-	_
	E Fremantle		S Fremantle		East Perth	N Fremantle		Subiaco	_	_
	E Fremantle		East Perth	S Fremantle		N Fremantle		Subiaco	-	-
-	E Fremantle		S Fremantle		Perth	N Fremantle		M Junction	-	-
-									-	-
	E Fremantle		N Fremantle		S Fremantle		East Perth	-	-	-
	Subiaco			N Fremantle		West Perth	Perth	-	-	-
		Perth		S Fremantle		N Fremantle		-	-	-
	E Fremantle			Perth	East Perth		N Fremantle		-	-
	Subiaco	Perth		East Perth		West Perth		N Fremantle	-	-
	S Fremantle			East Perth	West Perth	M Junction	Subiaco	-	-	-
	S Fremantle			Subiaco	West Perth	East Perth		-	-	-
	E Fremantle		Perth	S Fremantle		West Perth	-	-	-	-
	East Perth	E Fremantle		Perth	West Perth	-	-	-	-	-
-		E Fremantle		Subiaco	West Perth	S Fremantle	-	-	-	-
		E Fremantle		S Fremantle		Perth	-	-	-	-
1922	East Perth	West Perth	E Fremantle	S Fremantle	Subiaco	Perth	-	-	-	-
1923	East Perth	E Fremantle	West Perth	S Fremantle	Subiaco	Perth	-	-	-	-
1924	Subiaco	E Fremantle	East Perth	S Fremantle	Perth	West Perth	-	-	-	-
1925	E Fremantle	Subiaco	East Perth	West Perth	Perth	S Fremantle	-	-	-	-
1926	East Perth	Subiaco	West Perth	E Fremantle	S Fremantle	Perth	Claremont	-	-	-
1927	East Perth	S Fremantle	E Fremantle	Subiaco	Perth	West Perth	Claremont	-	-	-
1928	E Fremantle	East Perth	Subiaco	S Fremantle	West Perth	Perth	Claremont	-	-	-
1929	E Fremantle	S Fremantle	West Perth	Subiaco	Perth	Claremont	East Perth	-	-	-
1930	E Fremantle	S Fremantle	Perth	Subiaco	East Perth	Claremont	West Perth	-	-	-
1931	E Fremantle	Subiaco	East Perth	S Fremantle	West Perth	Perth	Claremont	-	-	-
1932	West Perth	East Perth	E Fremantle	S Fremantle	Subiaco	Perth	Claremont	-	-	-
1933	E Fremantle	Subiaco	West Perth	East Perth	S Fremantle	Perth	Claremont	-	-	-
1934	West Perth	E Fremantle	Perth	East Perth	S Fremantle	Subiaco	S Districts	Claremont	-	-
	West Perth	Subiaco	East Perth		S Districts	S Fremantle	Claremont	Perth	-	-
1936	East Perth	Claremont		Subiaco	West Perth	Perth	S Districts		-	-
		Claremont	East Perth	S Districts	West Perth	Perth		Subiaco	-	-
1938	Claremont	E Fremantle	East Perth	S Districts	S Fremantle	Perth	Subiaco	West Perth	-	-
1939	Claremont	E Fremantle	East Perth	S Fremantle	Perth	S Districts	Subiaco	West Perth	-	-
1940		S Fremantle	E Fremantle	East Perth	West Perth	Subiaco	Perth	S Districts	-	-
			S Fremantle		East Perth	Subiaco	Perth	S Districts	-	-
1942		Claremont	E Fremantle	East Perth	Subiaco	S Fremantle	Perth	-	_	_
		S Districts	Subiaco	West Perth	East Perth	Claremont	Perth	- S Fremantle	-	_
1943	E Fremantie East Perth		Perth	West Perth	Subiaco	S Districts	Claremont	S Fremantle		
									-	-
1743	E Fremantle	SFIElmantie	west renn	S Districts	Subiaco	East Perth	Perth	Claremont	-	-
40	2024 Al		DT							



										<b>P</b>
-	PREMIERS	SECOND	THIRD	FOURTH	FIFTH	SIXTH	SEVENTH	EIGTH	NINTH	TENTH
-	E Fremantle		Subiaco	S Fremantle		East Perth	S Districts	Claremont	-	-
1947	S Fremantle		Perth	E Fremantle	East Perth	Claremont	S Districts	Subiaco	-	-
	S Fremantle		E Fremantle		East Perth	Claremont	Subiaco	S Districts	-	-
	West Perth	Perth		E Fremantle		Claremont	S Districts	Subiaco	-	-
	S Fremantle		West Perth	E Fremantle		East Perth	S Districts	Subiaco	-	-
	West Perth	S Fremantle		E Fremantle		Claremont	Subiaco	S Districts	-	-
-	S Fremantle		Claremont		E Fremantle	Perth	Subiaco	S Districts	-	-
1953	S Fremantle		E Fremantle		East Perth	S Districts	Claremont	Subiaco	-	-
		E Fremantle		Perth	East Perth	Claremont	S Districts	Subiaco	-	-
1955	Perth		S Fremantle			S Districts	Claremont	Subiaco	-	-
	East Perth		E Fremantle		West Perth	Claremont	Subiaco	S Districts	-	-
	E Fremantle		Perth	West Perth	S Fremantle	Subiaco	Claremont	S Districts	-	-
	East Perth	E Fremantle		West Perth	Subiaco	S Fremantle		Claremont	-	-
	East Perth	Subiaco	E Fremantle		West Perth	S Fremantle		S Districts	-	-
	West Perth	East Perth		S Fremantle		Claremont	Perth	S Districts	-	-
	S Districts	East Perth	Subiaco	E Fremantle		Perth	Claremont	S Fremantle	-	-
	S Districts		West Perth	S Fremantle		Subiaco	Perth	Claremont	-	-
	S Districts	E Fremantle		East Perth	West Perth	Subiaco	S Fremantle		-	-
	Claremont	E Fremantle		Subiaco	West Perth	S Districts	S Fremantle		-	-
1965		S Districts	Claremont	West Perth	Perth	East Perth	Subiaco	S Fremantle		-
	Perth	East Perth	West Perth	E Fremantle		S Districts	Subiaco	S Fremantle	-	-
	Perth	East Perth	S Fremantle		Claremont	S Districts	E Fremantle		-	-
1968	Perth	East Perth	West Perth	Subiaco	S Fremantle		E Fremantle	S Districts	-	-
	West Perth	East Perth	Perth	Subiaco	E Fremantle		Claremont	S Fremantle	-	-
	S Fremantle	Perth	East Perth	Subiaco	Claremont		E Fremantle		-	-
	West Perth	East Perth	E Fremantle		Subiaco	S Fremantle		S Districts	-	-
	East Perth	Claremont	Perth	West Perth	E Fremantle	Subiaco	S Districts	S Fremantle	-	-
-	Subiaco	West Perth	East Perth		S Fremantle		Perth	Claremont	-	-
	E Fremantle	Perth	S Districts	Subiaco	S Fremantle		Claremont	West Perth	-	-
	West Perth	S Fremantle		East Perth	E Fremantle		Subiaco	Claremont	-	-
1976		East Perth				Claremont		Subiaco	-	-
1977		E Fremantle		East Perth	S Fremantle		Claremont	S Districts	-	-
1978	East Perth	Perth	S Fremantle	West Perth	Claremont	E Fremantle	Subiaco	S Districts	-	-
1979		S Fremantle		East Perth	S Districts	Perth	West Perth	Subiaco	-	-
	S Fremantle		East Perth	Claremont	West Perth	Perth	E Fremantle		-	-
1981	Claremont	S Fremantle	S Districts	East Perth	Subiaco	West Perth	E Fremantle	Perth	-	-
	S Districts	Claremont	West Perth	East Perth	S Fremantle	E Fremantle	Perth	Subiaco	-	-
	S Districts	Claremont	S Fremantle	E Fremantle	East Perth	West Perth	Subiaco	Perth	-	-
	S Districts	E Fremantle		East Perth	S Fremantle	West Perth	Subiaco	Perth	-	-
	E Fremantle	Subiaco	S Districts	West Perth	Claremont	S Fremantle	Perth	East Perth	-	-
	Subiaco	E Fremantle		Claremont	West Perth	East Perth	S Fremantle	S Districts	-	-
1987	Claremont	Subiaco	E Fremantle		West Perth	Perth	East Perth	S Fremantle	-	-
	Suiaco	Claremont	E Fremantle		Perth	West Perth	East Perth	S Districts	-	-
1989	Claremont	S Fremantle	E Fremantle		S Districts	Subiaco	Perth	East Perth	-	-
	S Districts	Claremont	S Fremantle		East Perth	Perth	Subiaco	West Perth	-	-
1991	Claremont	Subiaco	S Districts	Perth	East Perth		S Fremantle	West Perth	-	-
		S Fremantle		S Districts	Subiaco	Perth	Claremont	West Perth	-	-
1993	Claremont	West Perth	Subiaco	S Districts	S Fremantle	E Fremantle	East Perth	Perth	-	-
1994	E Fremantle	Claremont	West Perth	Subiaco	S Districts	S Fremantle	East Perth	Perth	-	-
1995	West Perth	Subiaco	E Fremantle	S Fremantle	Claremont	East Perth	Perth	S Districts	-	-
1996	Claremont	East Perth	E Fremantle	West Perth	S Districts	S Fremantle	Perth	Subiaco	-	-
1997	S Fremantle	E Fremantle	Perth	East Perth	S Districts	West Perth	Subiaco	Claremont	P Thunder	-
1998	E Fremantle	West Perth	Subiaco	East Perth	Claremont	S Fremantle	S Districts	Perth	P Thunder	-
1999	West Perth	S Fremantle	Subiaco	E Fremantle	Claremont	Perth	S Districts	East Perth	P Thunder	-
2000	East Perth	E Fremantle	Subiaco	Claremont	West Perth	S Districts	S Fremantle	P Thunder	Perth	-
2001	East Perth	S Fremantle	Claremont	Subiaco	West Perth	P Thunder	Perth	E Fremantle	S Districts	-
2002	East Perth	West Perth	Subiaco	E Fremantle	Perth	S Fremantle	Claremont	P Thunder	S Districts	-
								2024 4 4 4	UAL REPORT	49



YEAR	PREMIERS	SECOND	THIRD	FOURTH	FIFTH	SIXTH	SEVENTH	EIGTH	NINTH	TENTH
2003	West Perth	Subiaco	East Perth	Claremont	S Districts	S Fremantle	E Fremantle	Perth	P Thunder	-
2004	Subiaco	Claremont	S Fremantle	S Districts	East Perth	Perth	West Perth	Perth	E Fremantle	-
2005	S Fremantle	Claremont	Subiaco	S Districts	West Perth	East Perth	E Fremantle	Perth	P Thunder	-
2006	Subiaco	S Fremantle	Claremont	West Perth	East Perth	S Districts	Perth	P Thunder	E Fremantle	-
2007	Subiaco	Claremont	S Fremantle	East Perth	West Perth	E Fremantle	S Districts	P Thunder	Perth	-
2008	Subiaco	S Districts	West Perth	S Fremantle	E Fremantle	P Thunder	Perth	Claremont	East Perth	-
2009	S Fremantle	Subiaco	S Districts	West Perth	East Perth	Perth	E Fremantle	Claremont	P Thunder	-
2010	S Districts	Claremont	E Fremantle	East Perth	West Perth	Subiaco	S Fremantle	P Thunder	Perth	-
2011	Claremont	Subiaco	West Perth	S Fremantle	E Fremantle	Perth	East Perth	S Districts	P Thunder	-
2012	Claremont	E Fremantle	S Districts	East Perth	West Perth	S Fremantle	Subiaco	Perth	P Thunder	-
2013	West Perth	East Perth	Claremont	S Districts	E Fremantle	Perth	S Fremantle	Subiaco	P Thunder	-
2014	Subiaco	East Perth	E Fremantle	S Districts	Claremont	West Perth	S Fremantle	P Thunder	Perth	
2015	Subiaco	West Perth	East Perth	P Thunder	Claremont	S Districts	S Fremantle	E Fremantle	Perth	-
2016	P Thunder	Subiaco	S Fremantle	West Perth	East Perth	E Fremantle	Claremont	Perth	S Districts	-
2017	P Thunder	Subiaco	S Fremantle	S Districts	West Perth	East Perth	Claremont	E Fremantle	Perth	-
2018	Subiaco	West Perth	S Fremantle	Claremont	East Perth	Perth	P Thunder	S Districts	E Fremantle	-
2019	Subiaco	S Fremantle	Claremont	West Coast	West Perth	Perth	P Thunder	E Fremantle	East Perth	S Districts
2020	S Fremantle	Claremont	West Perth	Perth	East Perth	Subiaco	S Districts	E Fremantle	P Thunder	-
2021	Subiaco	S Fremantle	Claremont	West Perth	S Districts	E Fremantle	P Thunder	East Perth	Perth	West Coast
2022	West Perth	Claremont	E Fremantle	S Fremantle	P Thunder	S Districts	Subiaco	East Perth	Perth	West Coast
2023	E Fremantle	P Thunder	Subiaco	Claremont	East Perth	West Perth	S Districts	S Fremantle	Perth	West Coast
2024	P Thunder	East Perth	S Districts	Claremont	E Fremantle	S Fremantle	Subiaco	West Perth	Perth	West Coast

### **WAFLW PREMIERS & POSITIONS**

YEAR	PREMIERS	SECOND	THIRD	FOURTH	FIFTH	SIXTH	SEVENTH	EIGTH	NINTH
2019	E Fremantle	S Districts	Subiaco	Claremont	P Thunder	-	-	-	-
2020	P Thunder	Subiaco	E Fremantle	S Districts	Claremont	S Fremantle	-	-	-
2021	P Thunder	S Districts	Subiaco	Claremont	E Fremantle	S Fremantle	-	-	-
2022	Claremont	E Fremantle	S Districts	P Thunder	Subiaco	S Fremantle	West Perth	-	-
2023	E Fremantle	Claremont	S Fremantle	S Districts	Subiaco	West Perth	P Thunder	East Perth	-
2024	Claremont	E Fremantle	West Perth	S Districts	Subiaco	S Fremantle	East Perth	P Thunder	-

## CLAREMONT FOOTBALL CLUB MEMBERSHIPS NOW AVAILABL







**TIGER** INSIDER

FOUR GAME MEMBERSHIP







TIGER FAMILY ULTS AND UP TO 3 KIDS

FOR THE SUPPORTERS FROM AFAR





### **BECOMING A MEMBER IS EASY...**

9384 9200 admin@claremonttigers.com 3 Davies Road, Claremont WA 6010 membership.claremontfc.com.au

naxima

### **CFC PAST & PRESENT OFFICIALS**

					···		
YEAR	PRESIDENT	CEO	TREASURER	COACH	CAPTAIN	VICE CAPTAIN	FINISH
1926	A MacKay	EF Cuffe	EF Cuffe	N McIntosh	N McIntosh	HE Hendy	7
1927	А МасКау	EF Cuffe	EF Cuffe	N McIntosh	N McIntosh	HE Hendy	7
1928	C Stewart	JV Hamley	HE Hendy	HJ Gepp	E Earle	H Church	7
1929	C Stewart	JV Hamley	HE Hendy	HJ Gepp	H Church	F Willox	6
1930	C Stewart	JV Hamley	HE Hendy	HJ Gepp	CJ Sunderland	F Willox	6
1931	C Stewart	JV Hamley	HE Hendy	HJ Gepp	HJ Gepp	EA Lovegrove	7
1932	C Stewart	JV Hamley	HE Hendy	HJ Gepp	EA Lovegrove	EJ Morris	7
1933	C Stewart	JV Hamley	HE Hendy	HJ Gepp	EA Lovegrove	KA Hough	7
1934	C Stewart	J Webb	HE Hendy	HJ Gepp / RP Rodriguez	KA Hough	AS Steward	8
1935	C Stewart	J Webb	HE Hendy	CB Parsons / CJ Hooper	C Parsons / R Moloney	FR Batt / R Moloney	7
1936	H Mercer	HS Leckie	HE Hendy	RT Lawn	G Moloney	R Moloney	2
1937	H Mercer	HS Leckie	HE Hendy	RT Lawn	RT Lawn	G Moloney	2
1938	H Mercer	HS Leckie	F Morris	J Leonard	G Moloney	S Headon	1
1939	H Mercer	HS Leckie	L Brown	J Leonard	G Moloney	S Headon	1
1940	H Mercer	HS Leckie	L Packham	J Leonard	G Moloney	J Reid	1
1941	H Mercer	HS Leckie	L Packham	J Leonard	G Moloney	J Reid	4
1942	H Mercer	HS Leckie	L Packham	J Reeves	RG Thomas	B Oliver	2
1943	H Mercer	HS Leckie	L Packham	GM Moloney	RG Thomas	JM Burke	6
1944	H Mercer	HS Leckie	L Packham	GM Moloney	G Russell	AM Martin	7
1945	H Mercer	HS Leckie	L Packham	GM Moloney	AJ Shaw	W Sutherland	8
1946	H Mercer	HS Leckie	L Packham	J Leonard	J Edmeades	MF Bridgwood	8
1947	H Mercer	HS Leckie	L Packham	W Brophy	W O'Neill	EJ Stewart	6
1948	H Mercer	CR Kemp	L Packham	GM Moloney	W O'Neill	SL McClements	6
1949	H Mercer	CR Kemp	L Packham	GM Moloney	S Young	MF Bridgwood	6
1950	PC Munro	CR Kemp	EG Baker	GM Moloney	L McClements	G Maffina	5
1951	PC Munro	GD McEwan	EG Baker	GM Moloney	G Maffina	MF Bridgwood	6
1952	PC Munro	GD McEwan	EG Baker	GL Maffina	G Maffina	MF Bridgwood	3
1953	TC Brown	J Fleming / AF White	EG Baker	GL Maffina	G Maffina	J Munro	7
1954	TC Brown	AF White	EG Baker	R Richards	J Munro	K Caporn	6
1955	CR Kemp	AF White	EG Baker	R Richards	J Hyde	K Caporn	7
1956	CR Kemp	AF White	R Jeffrey	P Pianto	J Hyde	P Jago	6
1957	RJ Kyle	AF White	R Jeffrey	P Pianto	G Maffina	D Idle	7
1958	RJ Kyle	AF White	R Jeffrey	P Pianto	K Clune	J Hilton	8
1959	RJ Kyle	AF White	R Jeffrey	JF Conway	R Richards	J Hilton	7
1960	RJ Kyle	AF White	R Jeffrey	JF Conway	R Richards / K Clune	K Clune / D Marshall	6
1961	RJ Kyle	AF White	R Jeffrey	JF Conway	P Pianto	K Clune	7
1962	RJ Kyle	AF White	R Jeffrey	JF Conway	P Pianto	D Marshall	8
1963	RJ Kyle	AF White	R Jeffrey	JF Conway	P Pianto	D Marshall	8
1964	RJ Kyle	AF White	R Jeffrey	JF Conway	L Mumme	L Cook	1
1965	RJ Kyle	AF White	R Jeffrey	JF Conway	L Mumme	L Cook	3
1966	RJ Kyle	NRS Martin	R Jeffrey	JF Conway	L Mumme	L Cook	5
1967	RJ Kyle	NRS Martin	R Jeffrey	JF Conway	L Cook	J McIntosh	5
1968	RJ Kyle	NRS Martin	R Jeffrey	JF Conway	L Cook	J McIntosh	6
1969	RJ Kyle	NRS Martin	R Jeffrey	D Marshall	D Marshall	L Cook	7
1970	DG Hooper	NRS Martin	R Jeffrey	D Marshall	D Marshall	L Cook	5
1971	DG Hooper	NRS Martin	R Jeffrey	D Marshall	D Marshall	L Cook	4
1972	EWN Milner	NRS Martin	R Jeffrey	V Howell	L Cook / B Duperouzel	B Duperouzel / G Moss	2
1973	EWN Milner	NRS Martin	R Jeffrey	V Howell	B Douperouzel	D Griffiths	8
1974	EWN Milner	PD Rule	R Jeffrey	V Howell	J Lewis	G Blethyn	7
1975	EWN Milner	PD Rule	R Jeffrey	M Brown	J Lewis	G Blethyn / N Salomons	8
1976	WK Maskiell	PD Rule	R Jeffrey	M Brown	M Brown	J Spry / B Price	6
1977	WK Maskiell	PD Rule	R Jeffrey	G Moss	G Moss	SG Scott	7
1978	WK Maskiell	PD Rule / GW Atherden	R Jeffrey	G Moss	G Moss	B Price	5
1979	WK Maskiell	GW Atherden	R Jeffrey	G Moss	G Moss	R Melville	3
1980	WK Maskiell	GW Atherden	R Jeffrey	G Moss	G Moss	KR Hunter	4
1981	WK Maskiell	GW Atherden	R Jeffrey	G Moss	G Moss	W Blackwell	1
1982	WK Maskiell	GW Atherden	R Jeffrey	G Moss	G Moss	W Blackwell	2
1983	WK Maskiell	GW Atherden	R Jeffrey	G Moss	G Moss	N Morton	2
1984	WK Maskiell	RJ Webster	R Jeffrey	G Moss	N Morton	S Malaxos	3
1985	WK Maskiell	RJ Webster	R Jeffrey	G Moss	N Morton	B Monteath	5
1986	IN Goldie	AR Moore	R Jeffrey	G Moss	S Malaxos	D Panizza	4
			-				



### **CFC PAST & PRESENT OFFICIALS**

YEAR	PRESIDENT	CEO	FOOTBALL OPS	COACH	CAPTAIN	VICE CAPTAIN	FINISH
1987	SG Scott	AR Moore	R Luckman	G Neesham	G Neesham	S Goulding	1
1988	PR Kyle	AR Moore	R Luckman / P Smart	G Neesham	T Beers	C Shepherd	2
1989	PR Kyle	AR Moore	P Smart	G Neesham	J Scott	M Hann	1
1990	LR Mutch	AR Moore	P Smart	G Neesham	M Hann	P Owens	2
1991	LR Mutch	AR Moore	P Smart	G Neesham	M Hann	B Beresford	1
1992	LR Mutch / J O'Connell	R Cox	P Smart	G Neesham	B Beresford	S Edwards	7
1993	J O'Connell	R Cox	P Smart	G Neesham	D Panizza	A Clark	1
1994	J O'Connell	R Cox	P Smart / R Malcolm	G Neesham / M Riley	M Brayshaw	C Wolf	2
1995	J O'Connell	R Cox	R Malcolm	D Panizza	D Klemm	B Green	5
1996	J O'Connell	R Cox	C Knapton	D Panizza	J Smith / J Guard	L Spencer / R Croxford	1
1997	J O'Connell	R Cox	C Knapton / S Calder	D Panizza	J Guard	L Spencer	8
1998	B Johnston	D Russell / R Malone	S Calder	D Panizza	J Guard	L Spencer	5
1999	B Johnston	R Malone	S Calder	D Pyke	L Spencer	P McKenzie	5
2000	B Johnston	R Malone	T Shimmon	D Pyke	D Kowal	L Spencer	4
2001	B Johnston	R Malone / T Shimmon	T Shimmon	M Riley	D Kowal	R Harvey / N Stone / S Nimmo	3
2002	B Johnston	T Shimmon	T Shimmon	M Riley	N Stone	R Harvey / B Wira	7
2003	B Johnston	T Shimmon	B Dawkins	G McKenna	J Crabb	G Harding	4
2004	K Venables	T Shimmon	S Calder	A Prescott	J Crabb	G Harding	2
2005	K Venables	T Shimmon	S Calder	A Prescott	J Crabb	T Carroll / A Jones / M Quinn	2
2006	K Venables	T Shimmon	S Calder	A Prescott	J Crabb	A Jones / M Cousens	3
2007	K Venables	T Shimmon	S Calder	A Prescott	A Jones	M Cousens	2
2008	K Venables	T Shimmon	S Calder	R Kerr	A Jones	M Cousens	8
2009	K Venables	T Shimmon	D Horsington	R Kerr / S McPhee	C Rudeforth	C Jones / M Warren	8
2010	K Venables	T Shimmon	D Horsington	S McPhee	C Rudeforth	A Browne	2
2011	K Venables	T Shimmon	D Horsington	S McPhee	C Rudeforth	A Browne	1
2012	K Venables	T Shimmon	D Horsington	M Webb	A Browne	L Blackwell / K Mitchell	1
2013	K Venables	T Shimmon	D Horsington	M Webb	A Browne	L Blackwell / J Murphy	3
2014	K Somes	T Shimmon	D Horsington	M Broadbridge	J Murphy	L Blackwell / T Handley	5
2015	K Somes	D Horsington	D Coffey	M Broadbridge	J Murphy	R Neates / I Richardson	5
2016	K Somes	G Moss	D Coffey	M Broadbridge	J Murphy	R Neates / I Richardson	7
2017	K Somes	G Moss	D Coffey	D Harris	J Murphy	I Richardson	7
2018	G Povey	G Moss / D Coffey	D Coffey / K Bradley	D Harris	I Richardson	K Mitchell / R Lim	4
2019	G Povey	D Coffey	K Bradley	D Harris	l Richardson / K Mitchell	T Lee	3
2020	G Povey	D Coffey	K Bradley	D Harris	K Mitchell	A Hamp / D Mountford	2
2021	G Povey	D Coffey	K Bradley	A Prescott	D Mountford / J Hardisty	J Bolton	3
2022	G Povey	D Coffey	K Bradley	A Prescott	D Mountford	J Bolton	2
2023	G Povey	D Coffey	K Bradley	A Prescott	D Mountford	R O'Connor	4
2024	G Povey	D Coffey	K Bradley	A Prescott	D Mountford	R O'Connor / O Eastland	4

### LIFE MEMBERS

In Alphabetical Order

TJ Ahern\* M Atkinson EG Baker\* R Barns FR Batt\* **B** Beecroft W Blackwell J Bolton R Bond\* HV Boys\* AW Bradshaw\* MF Bridgwood\* RW Briggs\* W Brophy\* M Buttfield\* KR Caporn\* LJ Carroll K Casellas PJ Cassidy\* **VE** Chambers J Chapman\* RM Chapman\* F Chatel\* L Christopher SC Clarke\* KJ Clune\* HJ Compton\* EB Cook\* LJ Cook LW Cove\* E Coyle J Crabb P Crabb D Crawford C Creed\* JT Cross\* FW Cuzens J Denton

JB Dethridge R Dingwall R Dover\* G Earnshaw\* J Edmeades\* MR Elphick J Firkin\* Dr R Fitzpatrick T Friedlieb B Garner S Garner R Gillies\* R Graffin IT Grieve\* JL Grieve\* J Guard JV Hamley\* A Hamp T Handley M Hann Dr J Harvey\* R Harvey WR Harvey SA Headon\* HE Hendy\* G Hill CJ Hooper\* KA Hough\* AW Hughes\* DL Idle\* P Jago\* **RR** Jeffrey\* **B** Johnston A Jones CR Kemp\* W Kidner\* D Kowal A Kyle

DPR Kyle\* RJ Kyle\* MJ Lasscock HS Leckie\* B Lee\* N Lee\* J Lemmon\* JJ Leonard\* J Lewis L Lim R Lim EA Lovegrove\* EL Lummis\* PC Lushey\* GL Maffina\* **B** Maister S Malaxos D Manea M Manea FJ Mann\* KW Mann EF Marron DC Marshall K Maskiell WK Maskiell\* KM Matthews\* SL McClements\* A McEvoy D McInerney JD McIntosh\* HD McKnee\* R McQueen S Medcalf GE Mell\* S Mell\* RC Melville HM Mercer\* C Millband

K Millband GM Moloney\* **RE Moloney\*** SR Moloney\* FJ Morris\* WH Morris\* NR Morton GF Moss LC Mumme JK Munro\* GJ Neesham C North\* D O'Connell JE O'Connell W O'Neill\* I Oldfield EL Packham\* D Panizza A Parker\* JD Parkinson G Pearce\* **RH** Price\* D Pve W Ralph EJ Reeves\* JB Reid\* SW Reynolds FS Riccelli I Richardson A Robertson **RP** Rodriguez\* **B** Rogers C Rogers DH Rowe\* C Rudeforth J Sale\* M Sale\* **NB** Salomons

ER Sanders\* L Saraceni J Scott\* SG Scott AG Shaw\* AP Skinner\* MA Smart AW Smith\* GB Smith\* PG Smith\* K Somes DW Soutar\* A Stewart\* C Stewart\* JR Stewart\* WH Sutherland\* NA Tame **GK** Thompson\* Dr PB Tunbridge\* K Venables JA Watkins\* L Watkins\* WA Watkins A Webster J Webster\* JF Webster\* AF White\* JA White\* **B** Willett T Wilson B Wira K Worthington K Xanthis S Young\* \*deceased

### **VALE 2024**

The Claremont Football Club pays tribute to the following members of the Tigers "Family" who passed away during 2024

#### **Barry ASHLIN**

Long-serving member of the club's Voluntary Monday Crew (deceased 26th January 2024)

#### **Gerry ATHERDEN**

CFC Committee member 1975 - 1978 Administration Manager 1978 - 1984 Member of the club's Voluntary Monday Crew (deceased 6th February 2024)

#### Peter DAVIDSON

Player No. 789 66 Games 1983 - 1986 Fairest & Best 1985 (deceased 16th April 2024)

#### Scott MISICH

Player No. 971 6 Games 1997 - 1998 (deceased 17th April 2024)

#### **Ray "Splinter" GILLIES**

CFC Life Member Long-serving member of the club's Voluntary Monday Crew (deceased 4th May 2024)

#### Hugh EDWARDS

Player No. 415 10 Games 1954 - 1956 (deceased 10th May 2024)

#### Michael MacDERMOTT

Player No. 540 12 Games 1962 - 1965 (deceased 13th May 2024)

#### Jennifer ELPHICK

Wife of former Player Mick Elphick (deceased 28th August 2024)

#### Wayne DUKE

Player No. 784 9 Games 1983 (deceased 2nd September 2024)

#### Keren GUARD

Player No. 587 111 Games 1959 - 1967 Premiership Player 1964 Father of Jeremy; former captain, Fairest & Best & Premiership Player. (deceased 4th September 2024)

### **MERIT AWARD**

E

Many prominent members of CFC have been honored by the "Merit Award" bestowed by the Board of Directors on those recognised as having rendered outstanding and meritorious service to the club.

1969 1970	F Chatel W Cove E Lummis	1986	P James A Robertson Snr. R Oliver		R Garffin D Manea J Sale	2012	D Malaxos K Millband R Dingwall
1971	S Jeffrey	1987	J Somers	1997	B Lee		S Bicknell
	R Stewart		C North	1998	C Creed	2013	
1972	F Maxwell	1988	J Chapman		K Xanthis	2014	N wilson
	R Robinson		S Watkins		S Leach	2016	Dr. L Lim
1973	B Groenenberg	1989	G Percival	2001	E Coyle		A McEvoy
	A Hughes	1990	L McKenna	2002	P Wells	2018	G Gascoigne
1974	J Watkins		J O'Brien		B Fryer		B Gascoigne
1975	A Kalmund	1991	P Brazier		S Garner	2019	l Haggerty
1976	F Barton		W Bythell	2003	A Hughes	2020	P McGann
1977	T Richardson	1992	Dr. R Fitzpatrick	2005	M Atkinson	2021	B Butterworth
1979	B Currie		Dr. J Harvey	2006	W Gillett	2022	V McClements
1980	M Buttfield	1993	A Webster	2007	D Power		H Rutherford
1981	A Smith		F Riccelli		C Stone	2023	G Weston
1982	T O'Brien		M Lasscock	2008	G Hill		T Naulls
1983	H Gidley		N Tame		S Medcalf		J Fairbrass
	N Gribble	1994	A W Kidner		T Friedlieb		K Sprigg
1984	P Williamson	1995	M Manea		G Graffin		
	G Mell		M Sale	2010	P Ellis		
1985	A Bradshaw		B Garner		T Wilson		

### **2024 PLATINUM TIGERS**

The Claremont Football Club would like to thank the following donors for their contribution to the Club in 2024;

Steven Ahearn Clayton Arnold Andrew Bantock Don Bantock Anthony Begovich Brian Beresford Mark Brayshaw Tim Brown Toby Browne-Cooper Kim Buller Ian Busby Andrew Clayton Lloyd Constantine Ian Costley Grant Davey Darren Dawber Keith Drage David Dye Matt Elliott Tony Evans Alistair Fleming Tony Flynn Leslie Fong Mark Galvin Graeme Gamble Sarah Gardiner Adam Gilchrist Paul Goldie Johnathon Goyder Mark Hann Heidi Hardisty Paul Hardisty Zac Hardisty Peter Higgins Aaron Hood Troy Howie Russell Jameson Steve Johnston Russell Kane Nicole Kerr Damian Kestel Darren Klemm Josh Kreuger Chris Labriola Andrew Lane

Ben MacKinnon David Manuel Tom Martin David McAuliffe Anthony McEvoy Ian Middlemas Thomas Mitchell Andrew Moore Evan Mumme James Murdoch Ian Oldfield Ian Olson Karl Paganin Nita Peploe Grant Povey

•

Don Pyke Dean Riordan Kim Roberts Jarrod Ryan Mick Seah Jeremy Sims Cooper Sims Andrew Smith Travis Smith Andrew Somoff Tim Sullivan Simon Taskunas Timothy Weir Clark Wilmot Dermot Woods



RSDAYS

3 Davies Road, Claremont WA 6010 Upstairs of Claremont Football Club 9384 9200

## ¢

### **2024 MENS LEAGUE STATISTICS**

NAME	GAMES	к	н	D	AVG	м	т	но	FF	FA	G	В
ALVAREZ Samuel	20	216	159	375	18.8	74	65	0	9	13	5	1
BANFIELD Bailey	2	13	16	29	14.5	4	10	0	3	3	0	0
BARRON Mitchell	11	69	51	120	10.9	10	28	0	8	4	1	5
BENNING Eric	5	12	28	40	8.0	9	6	4	1	1	0	0
BOLTON Jye	19	323	159	482	25.4	71	46	2	23	16	9	6
BRYANT Ashton	2	13	21	34	17.0	2	8	0	2	1	0	0
CLARKE Benjamin	1	4	2	6	6.0	2	1	0	0	0	0	0
DAVIS Anthony	20	294	85	379	19.0	110	37	0	17	20	6	8
DAVIS Hamish	7	52	48	100	14.3	19	14	0	0	5	7	3
DELACEY Talon	18	108	102	210	11.7	46	71	0	20	13	13	11
EASTLAND Oliver	20	249	125	374	18.7	79	112	790	39	30	3	5
ELLIOTT Benjamin	16	194	145	339	21.2	53	83	0	21	19	9	6
ENGLAND Callan	20	296	211	507	25.4	72	87	0	19	8	9	5
EVANS Lawrence	1	1	4	5	5.0	0	4	0	0	1	0	0
FREDERICK Manguru	19	178	126	304	16.0	57	41	0	6	6	4	3
GOWDIE Kieran	17	87	62	149	8.8	53	49	117	10	7	19	15
HARDISTY Declan	19	70	68	138	7.3	34	31	0	4	11	0	0
HOWARD Joshua	18	78	106	184	10.2	36	48	0	7	13	0	0
INVERARITY Menno	1	3	6	9	9.0	0	2	0	0	2	0	0
JACKMAN Coen	3	12	4	16	5.3	6	8	12	3	1	3	0
LOVE West	3	10	10	20	6.7	5	8	17	1	1	2	2
MAIBAUM Jack	16	88	65	153	9.6	64	28	0	9	14	0	0
MAINWARING Zac	20	152	76	228	11.4	56	97	0	24	17	17	28
MANUEL Alexander	20	144	45	189	9.5	52	39	0	14	6	31	22
MARTINIS Lachlan	6	82	61	143	23.8	38	18	0	9	6	0	3
MOUNTFORD Declan	13	88	58	146	11.2	28	51	0	7	10	2	3
MUSIKA Jack	18	166	93	259	14.4	44	43	0	17	8	9	4
O'CONNOR Ronin	1	0	3	3	3.0	1	2	0	0	1	0	0
PASSERA Louis	13	79	58	137	10.5	29	19	0	1	1	0	0
PEACE Jasper	14	44	42	86	6.1	28	25	0	6	8	0	0
<b>ROGERS Bailey</b>	20	351	155	506	25.3	74	93	0	31	15	18	12
ROGERS Felix	2	9	7	16	8.0	1	5	0	1	2	0	1
SHELDRICK Oliver	18	102	123	225	12.5	27	68	0	5	3	5	2
SMALLWOOD Tyron	9	65	35	100	11.1	25	21	0	11	4	5	8
TREACY Anthony	1	5	5	10	10.0	2	4	0	1	1	0	0
VAN ROOYEN Samuel	2	12	10	22	11.0	7	2	3	0	0	1	3
WATERMAN Alec	16	102	69	171	10.7	53	33	0	16	8	24	16
WESTERN Joel	9	79	64	143	15.9	33	25	0	1	4	0	4

### **2024 WOMENS LEAGUE STATISTICS**

NAME	GAMES	к	н	D	AVG	м	т	но	FF	FA	G	В
ADAMS Charlotte	10	62	22	84	8.4	16	17	0	4	5	1	0
ANDERSON Bec	14	68	25	93	6.6	34	21	45	10	12	10	16
ARNUP Adele	16	91	73	164	10.3	43	58	10	16	12	16	9
BONSER Emily	9	108	33	141	15.7	27	21	0	7	6	3	3
CAMPO Eva	16	138	65	203	12.7	40	27	0	10	5	4	3
CINANNI Laura	12	86	52	138	11.5	31	58	0	10	17	3	0
COLVIN Hayley	3	13	10	23	7.7	6	6	0	2	0	0	1
ELKINGTON Emily	4	21	20	41	10.3	10	18	0	4	8	1	3
EVANS Amy	5	24	22	46	9.2	8	11	0	6	2	1	2
FREAME Jess	3	22	12	34	11.3	6	6	0	2	2	0	0
GARLICK Bridie	14	89	57	146	10.4	26	43	0	11	15	0	0
GILBEY Ella	6	37	17	54	9.0	9	18	0	6	2	3	3
HARKEN Jayme	16	167	219	386	24.1	57	79	0	20	13	3	2
HUSBAND Matlida	8	26	18	44	5.5	6	11	144	1	7	0	0
HUTSON Tazma	5	24	13	37	7.4	10	14	0	3	3	1	3
HUTTON Lauren	15	23	31	54	3.6	4	18	0	3	5	0	0
KELLY Juliet	12	106	88	194	16.2	34	44	0	9	6	2	2
LOW Jessica	2	14	14	28	14.0	11	5	0	1	3	1	0
MAYNARD Abby	10	30	44	74	7.4	16	11	0	3	3	0	0
MOE Amalie	3	14	2	16	5.3	6	8	12	3	5	0	1
MUIR-THOMPSON Savannah	2	10	7	17	8.5	7	1	0	2	0	2	1
NICHOLS Kobi	17	99	86	185	10.9	21	35	1	7	8	3	1
NICHOLSON May	2	14	4	18	9.0	4	5	0	2	0	0	0
O'DONNELL Eva	13	128	51	179	13.8	29	46	0	11	6	13	13
ORME Kate	13	184	57	241	18.5	39	30	0	5	10	2	2
ORTLEPP Claire	13	139	32	171	13.2	46	17	0	6	4	0	0
ORTLEPP Rachel	4	25	20	45	11.3	9	9	0	0	2	6	0
ORZEL Taylah	12	113	84	197	16.4	33	33	0	5	10	1	2
RAISON Anjelique	13	73	69	142	10.9	32	29	26	5	3	8	8
<b>RITCHIE</b> Jessica	15	83	92	175	11.7	27	55	244	11	6	0	0
TOMPKIN Charlotte	13	86	37	123	9.5	25	42	0	5	11	5	7
TUCKEY Rebecca	11	56	56	112	10.2	31	18	0	8	3	0	0
VALENTINI Jacinta	16	148	87	235	14.7	53	42	0	14	17	5	15
VINEY Sarah	7	51	78	129	18.4	9	44	0	9	9	0	0
WEBB Mackenzie	3	25	15	40	13.3	9	10	0	3	6	0	0
WEBB Georgia	5	40	12	52	10.4	12	9	0	1	2	0	0
WHYTE Brooke	2	13	10	23	11.5	4	2	0	1	0	1	0
WRIGHT Claudia	13	150	61	211	16.2	54	50	0	9	14	3	2

Claremont Football Club Inc. Directors' Report For the year ended 31 October 2024

The Directors present their report, together with the financial statements, of Claremont Football Club Inc. ("Club") for the year ended 31 October 2024.

#### Directors

The following persons were directors of Claremont Football Club Inc. during the financial year and up to the date of this report, unless otherwise stated:

Grant Povey (President) Brian Beresford (Vice President) Tony Evans Jenny Rogers Jeremy Sims Tim Sullivan Rachel Asquith

#### **Principal activities**

The principal activities of the Claremont Football Club Inc. continues to be to promote, develop, manage, educate, train and represent community Australian Rules football, particilarly throughout the Club's metropolitan and country zoned regions.

The fundraising activities and sponsorship of the Club continues to be important in providing much needed cash for the Club to effectively achieve its objectives.

#### **Significant Changes**

No significant change in the nature of these activities occurred during the year.

#### **Operating Result**

The Club had an Operating Surplus for the year of \$241,634 (2023: \$235,616) and a Net Surplus for the year of \$177,885 (2023: \$164,896).

On behalf of the Directors

Grant Povev President

4th December 2024

Brian Beresford Vice President

#### Claremont Football Club Inc. Contents For the year ended 31 October 2024

Statement of profit or loss and other comprehensive income	3
Statement of financial position	4
Statement of changes in equity	5
Statement of cash flows	6
Notes to the financial statements	7
Directors' declaration	20
Independent auditor's report to the members of Claremont Football Club	21

#### General information

The financial statements cover Claremont Football Club Inc. as an individual entity. The financial statements are presented in Australian dollars, which is Claremont Football Club Inc.'s functional and presentation currency.

Claremont Football Club Inc. is a not-for-profit incorporated association.

The financial statements were authorised for issue on 4th December 2024.

#### Claremont Football Club Inc. Statement of profit or loss and other comprehensive income For the year ended 31 October 2024

	Note	2024 \$	2023 \$
Revenue	3	3,622,872	3,419,583
Expenses			
Administration Expense		(634,962)	(585,534)
Bar and Function Expense		(481,512)	(469,590)
Football Operation Expense		(1,153,347)	(1,032,040)
Talent Operation Expense		(433,569)	(398,849)
Facilities Expense		(358,928)	(368,661)
Community Servicing Expense		(74,746)	(98,436)
Fundraising Expense		(159,438)	(148,879)
Marketing Expense		(57,541)	(59,778)
Membership Expenses		(27,195)	(22,200)
Operating Surplus		241,634	235,616
Depreciation of Plant and Equipment		(57,927)	(63,643)
Provision for Leave		(5,822)	(7,077)
Total comprehensive income for the year attributable to the members of Claremont Football Club Inc.		177,885	164,896

The above statement of profit or loss and other comprehensive income should be read in conjunction with the accompanying notes

#### Claremont Football Club Inc. Statement of financial position As at 31 October 2024

	Note	2024 \$	2023 \$
Assets			
Current assets			
Cash and cash equivalents	4	453,366	438,454
Trade and other receivables	5	352,726	143,282
Inventories	6	64,468	49,742
Total Current assets	-	870,560	631,478
Non-Current assets			
Property, Plant and Equipment	7	893,604	929,004
Total Non-Current assets		893,604	929,004
Total assets	-	1,764,164	1,560,482
Liabilities	-		
Trade and other payables	8	236,473	197,888
Employee benefits provisions	9	96,908	103,518
Financial liabilities	10	9,157	15,699
Unearned income	11 _	143,827	135,817
Total current liabilities	_	486,365	452,922
Non-Current liabilities	_		
Financial bearing liabilities	10	-	9,173
Employee benefits provisions	9	2,987	1,461
Total Non-Current Liabilities	-	2,987	10,634
Total liabilities	-	489,353	463,556
Net assets	-	1,274,811	1,096,926
Accumulated Funds / (Losses)	-		
Balance at beginning of year		1,096,926	932,030
Net surplus / (deficit) for the year	_	177,885	164,896
Balance at end of year		1,274,811	1,096,926

The above statement of financial position should be read in conjunction with the accompanying notes

#### Claremont Football Club Inc. Statement of changes in equity For the year ended 31 October 2024

#### Statement of changes in equity

Statement of changes in equity	Retained Surplus/ (Deficit) \$
Balance at 1 November 2022	932,030
Surplus / (deficit) for the year	164,896
Other Movements	
Balance at 31 October 2023	1,096,926
	Retained Surplus/ (Deficit) \$
	1 000 000
Balance at 1 November 2023	1,096,926
Balance at 1 November 2023 Surplus / (deficit) for the year	177,885

The above statement of changes in equity should be read in conjunction with the accompanying notes

Claremont Football Club Inc. Statement of cash flows For the year ended 31 October 2024

	Note	2024 \$	2023 \$
Cash flows from operating activities			
Receipts from customers (inclusive of GST)		2,538,559	2,389,083
Payments to suppliers and employees (inclusive of GST)		(3,368,521)	(3,070,969)
Interest received		222	60
Interest paid		-	-
Government Grant Assistance		-	5,000
WAFC Distributions		882,879	940,413
Net cash from operating activities	4b	53,139	263,587
Cash flows from investing activities			
Payments for Property, Plant and Equipment		(22,528)	(151,444)
Net cash used in investing activities		(22,528)	(151,444)
Cash flows from financing activities			
Repayment of borrowings - Hire Purchase		(15,699)	(15,699)
Net cash from financing activities		(15,699)	(15,699)
Not increase in each and each equivelents			00.444
Net increase in cash and cash equivalents		14,912	96,444
Cash and cash equivalents at the beginning of the financial year		438,454	342,010
Cash and cash equivalents at the end of the financial year	4a	453,366	438,454

The above statement of cash flows should be read in conjunction with the accompanying notes

#### Note 1. Significant accounting policies

The principal accounting policies adopted in the preparation of the financial statements are set out below. These policies have been consistently applied to all the years presented, unless otherwise stated.

#### New or amended Accounting Standards and Interpretations adopted

Claremont Football Club Inc. has adopted all of the new or amended Accounting Standards and Interpretations issued by the Australian Accounting Standards Board ('AASB') that are mandatory for the current reporting period and effective for an accounting period that begins on or after 1 November 2023. Any new revised or amended accounting standards or interpretations that are not set mandatory have not been early adopted.

The adoption of these Accounting Standards and Interpretations did not have any significant impact to the financial performance or position of the Association.

#### **Basis of preparation**

These general purpose financial statements have been prepared in accordance with Australian Accounting Standards - Simplified Disclosure Requirements and Interpretations issued by the Australian Accounting Standards Board ('AASB'), the Associations Incorporation Act 2015 (WA) and associated regulations, as appropriate for not-for-profit oriented entities.

#### Historical cost convention

The financial statements have been prepared under the historical cost convention.

#### Critical accounting estimates

The preparation of the financial statements requires the use of certain critical accounting estimates. It also requires management to exercise its judgement in the process of applying Claremont Football Club Inc.'s accounting policies. The areas involving a higher degree of judgement or complexity, or areas where assumptions and estimates are significant to the financial statements, are disclosed in note 2.

#### Note 1. Significant accounting policies (continued)

#### **Revenue recognition**

Revenue is recognised at an amount that reflects the consideration to which the association is expected to be entitled in exchange for transferring goods or services to a customer. For each contract with a customer, the association: identifies the contract with a customer; identifies the performance obligations in the contract; determines the transaction price which takes into account estimates of variable consideration and the time value of money; allocates the transaction price to the separate performance obligations on the basis of the relative stand-alone selling price of each distinct good or service to be delivered; and recognises revenue when or as each performance obligation is satisfied in a manner that depicts the transfer to the customer of the goods or services promised.

Variable consideration with the transaction price, if any, reflects concessions provided to the customers such as discounts, rebates and refunds, any potential bonuses receivable from the customer and any other contingent events. Such estimates are determined using either the 'expected value' or 'most likely amount' method. The measurement of the variable consideration is subject to a constraining principle whereby revenue will only be recognised to the extent that it is highly probably that a significant reversal in the amount of cumulative revenue recognised will not occur. The measurement constraint continues until the uncertainty associated with the variable consideration is subsequently resolved. Amounts received that are subject to the constraining principle are recognised as a refund liability.

#### Sales revenue

Events, fundraising and raffles are recognised when received or receivable.

#### Donations

Donations are recognised at the time the pledge is made.

#### Grants

Grants are recognised at their fair value where there is a reasonable assurance that the grant will be received and all attached conditions will be complied with.

#### Interest

Interest revenue is recognised as interest accrues using the effective interest method. This is a method of calculating the amortised cost of a financial asset and allocating the interest income over the relevant period using the effective interest rate, which is the rate that exactly discounts estimated future cash receipts through the expected life of the financial asset to the net carrying amount of the financial assets.

#### Other revenue

Other revenue is recognised when it is received or when the right to receive payment is established.

#### **Borrowing Costs**

Borrowing costs are recognised as an expense when incurred.

#### Leases

The determination of whether an arrangement is or contains a lease is based on the substance of the arrangement and requires an assessment of whether the fulfilment of the arrangement is dependent on the use of a specific asset or assets and the arrangement conveys a right to use the asset.

#### (i) Club as a lessee

Finance leases, which transfer to the club substantially all the risks and benefits incidental to ownership of the leased item, are recognised at the inception of the lease at the fair value of the leased property or, if lower, at the present value of the minimum lease payments. Lease payments are apportioned between the finance charges and reduction of the lease liability so as to achieve a constant rate of interest on the remaining balance of the liability. Finance charges are recognised as an expense in profit or loss. Capitalised leased assets are depreciated over the shorter of the estimated useful life of the asset and the lease term if there is no reasonable certainty that the Club will obtain ownership by the end of the lease term.

#### Note 1. Significant accounting policies (continued)

#### Leases (continued)

Operating lease payments associated with short-term leases and leases of low-value assets are recognised on a straight- line basis as an expense in profit or loss. Short term leases are leases with a lease term of 12 months or less. Low-value assets comprise of office equipment.

#### Current and non-current classification

Assets and liabilities are presented in the statement of financial position based on current and non-current classification.

An asset is classified as current when: it is either expected to be realised or intended to be sold or consumed in Claremont Football Club Inc.'s normal operating cycle; it is held primarily for the purpose of trading; it is expected to be realised within 12 months after the reporting period; or the asset is cash or cash equivalent unless restricted from being exchanged or used to settle a liability for at least 12 months after the reporting period. All other assets are classified as non-current.

A liability is classified as current when: it is either expected to be settled in the Claremont Football Club Inc.'s normal operating cycle; it is held primarily for the purpose of trading; it is due to be settled within 12 months after the reporting period; or there is no unconditional right to defer the settlement of the liability for at least 12 months after the reporting period. All other liabilities are classified as non-current.

#### Cash and cash equivalents

Cash and cash equivalents includes cash on hand, deposits held at call with financial institutions, other short-term, highly liquid investments with original maturities of three months or less that are readily convertible to known amounts of cash and which are subject to an insignificant risk of changes in value.

#### Trade and other receivables

Other receivables are recognised at amortised cost, less any provision for impairment.

#### Inventories

Inventories are measured at the lower of cost and net realisable value. Inventories are accounted for at purchase cost on a first in first out basis.

#### Investments and other financial assets

Investments and Financial assets in the scope of AASB 139 *Financial Instruments: Recognition and Measurement* are classified as either financial assets at fair value through profit or loss, available for sale investments or loans and receivables. When financial assets are recognised initially, they are measured at fair value. The Club determines the classification of its financial assets at initial recognition.

#### (i) Classification of financial instruments

The Association classifies its financial assets into the following measurement categories:

- those to be measured at fair value (either through other comprehensive income, or through profit or loss); and
- those to be measured at amortised cost.

The classification depends on the Association's business model for managing financial assets and the contractual terms of the financial assets' cash flows.

The Association classifies its financial liabilities at amortised cost unless it has designated liabilities at fair value through profit or loss or is required to measure liabilities at fair value through profit or loss such as derivative liabilities.

#### (ii) Financial assets measured at amortised cost

#### Debt instruments

Investments in debt instruments are measured at amortised cost where they have:

- · contractual terms that give rise to cash flows on specified dates, that represent solely payments of
- principal and interest on the principal amount outstanding; and
- are held within a business model whose objective is achieved by holding to collect contractual cash flows.

#### Note 1. Significant accounting policies (continued)

#### Investments and other financial assets (continued)

These debt instruments are initially recognised at fair value plus directly attributable transactions costs and subsequently measured at amortised cost. The measurement of credit impairment is based on the three-stage expected credit loss model described below in note (c) Impairment of financial assets.

(a) Financial assets measured at fair value through other comprehensive income

#### Equity instruments

Investment in equity instruments that are neither held for trading nor contingent consideration recognised by the Association in a business combination to which AASB 3 "Business Combination" applies, are measured at fair value through other comprehensive income, where an irrevocable election has been made by management.

Amounts presented in other comprehensive income are not subsequently transferred to profit or loss. Dividends on such investments are recognised in profit or loss unless the dividend clearly represents a recovery of part of the cost of the investment.

#### (b) Items at fair value through profit or loss

Items at fair value through profit or loss comprise:

- \* items held for trading;
- \* items specifically designated as fiar value through profit or loss on initial recognition; and
- \* debt instruments with contractual terms that do not represent solely payments of principal and interest.

Financial instruments held at fair value through profit or loss are initially recognised at fair value, with transaction costs recognised in the income statement as incurred. Subsequently, they are measured at fair value and any gains or losses are recognised in the income statement as they arise.

Where a financial asset is measured at fair value, a credit valuation adjustment is included to reflect the credit worthiness of the counterparty, representing the movement in fair value attributable to changes in credit risk.

#### Financial instruments held for trading

A financial instrument is classified as held for trading if it is acquired or incurred principally for the purpose of selling or repurchasing in the near term, or forms part of a portfolio of financial instruments that are managed together and for which there is evidence of short-term profit making, or it is a derivative not in a qualifying hedge relationship.

#### Financial instruments designated as measured at fair value through profit or loss

Upon initial recognition, financial instruments may be designated as measured at fair value through profit or loss. A financial asset may only be designated at fair value through profit and loss if doing so eliminates or significantly reduces measurement or recognition inconsistencies (i.e. eliminates an accounting mismatch) that would otherwise arise from measuring financial assets or liabilities on a different basis.

A financial liability may be designated at fair value through profit or loss if it eliminates or significantly reduces an accounting mismatch or:

\* if a host contract contains one or more embedded derivatives; or

if financial assets and liabilities are both managed and their performance evaluated on a fair value basis in accordance with a documented risk management or investment strategy.

Where a financial liability is designated at fair value through profit or loss, the movement in fair value attributable to changes in the Association's own credit quality is calculated by determining the changes in credit spreads above the observable market interest rates and is presented separately in other comprehensive income.

#### (c) Impairment of financial assets

The Association applies a three-stage approach to measuring expected credit losses (ECLs) for the following categories of financial assets that are not measured at fair value through profit or loss:

- \* debt instruments measured at amortised cost and fair value through other comprehensive income;
- \* loan commitments; and
- \* financial guarantee contracts.

#### Notes to the financial statements For the year ended 31 October 2024

#### Note 1. Significant accounting policies (continued)

#### Investments and other financial assets (continued)

No ECL is recognised on equity investments.

#### Determining the stage for impairment

At each reporting date, the Association assesses whether there has been a significant increase in credit risk for exposures since initial recognition by comparing the risk of default occurring over the remaining expected life from the reporting date and the date of initial recognition. The Association considers reasonable and supportable information that is relevant and available without undue cost or effort for this purpose. This includes quantitative and qualitative information and also, forward- looking analysis.

An exposure will migrate through the ECL stages as asset quality deteriorates. If, in a subsequent period, asset quality improves and also reverses any previously assessed significant increase in credit risk since origination, then the provision for doubtful debts reverts from lifetime ECL to 12-months ECL. Exposures that have not deteriorated significantly since origination are considered to have a low credit risk. The provision for doubtful debts for these financial assets is based on a 12-months ECL. When an asset is uncollectible, it is written off against the related provision. Such assets are written off after all the necessary procedures have been completed and the amount of the loss has been determined. Subsequent recoveries of amounts previously written off reduce the amount of the expense in the income statement.

The Association assesses whether the credit risk on an exposure has increased significantly on an individual or collective basis. For the purposes of a collective evaluation of impairment, financial instruments are grouped on the basis of shared credit risk characteristics, taking into account instrument type, credit risk ratings, date of initial recognition, remaining term to maturity, industry, geographical location of the borrower and other relevant factors.

#### (d) Recognition and derecognition of financial instruments

A financial asset or financial liability is recognised in the balance sheet when the Association becomes a party to the contractual provisions of the instrument, which is generally on trade date. Loans and receivables are recognised when cash is advanced (or settled) to the borrowers.

Financial assets at fair value through profit or loss are recognised initially at fair value. All other financial assets are recognised initially at fair value plus directly attributable transaction costs.

The Association derecognises a financial asset when the contractual cash flows from the asset expire or it transfers its rights to receive contractual cash flows from the financial asset in a transaction in which substantially all the risks and rewards of ownership are transferred. Any interest in transferred financial assets that is created or retained by the Association is recognised as a separate asset or liability.

A financial liability is derecognised from the balance sheet when the Association has discharged its obligation or the contract is cancelled or expires.

#### (e) Offsetting

Financial assets and liabilities are offset and the net amount is presented in the balance sheet when the Association has a legal right to offset the amounts and intends to settle on a net basis or to realise the asset and settle the liability simultaneously.

#### Property, plant and equipment

Plant and equipment is stated at historical cost less accumulated depreciation and impairment. Historical cost includes expenditure that is directly attributable to the acquisition of the items.

Depreciation is calculated on a straight-line basis to write off the net cost of each item of property, plant and equipment (excluding land) over their expected useful lives as follows:

Buildings	40 years
Leasehold improvements	15 years
Plant and equipment	3-7 years
Motor vehicles	5-7 years
Office equipment	3-5 years

#### Note 1. Significant accounting policies (continued)

#### Property, plant and equipment (continued)

The residual values, useful lives and depreciation methods are reviewed, and adjusted if appropriate, at each reporting date.

An item of property, plant and equipment is derecognised upon disposal or when there is no future economic benefit to the Claremont Football Club Inc. Gains and losses between the carrying amount and the disposal proceeds are taken to profit or loss.

#### Impairment of non-financial assets

Non-financial assets are reviewed for impairment whenever events or changes in circumstances indicate that the carrying amount may not be recoverable. An impairment loss is recognised for the amount by which the asset's carrying amount exceeds its recoverable amount.

Recoverable amount is the higher of an asset's fair value less costs of disposal and value-in-use. The value-in-use is the present value of the estimated future cash flows relating to the asset using a pre-tax discount rate specific to the asset or cash-generating unit to which the asset belongs. Assets that do not have independent cash flows are grouped together to form a cash-generating unit.

#### Interest-bearing loans and borrowings

All loans and borrowings are initially recognised at the fair value of the consideration received less and directly attributable transaction costs.

After initial recognition, interest-bearing loans and borrowings are subsequently measured at amortised cost using the effective interest method.

Gains and losses are recognised in profit or loss when the liabilities are derecognised.

#### Trade and other payables

These amounts represent liabilities for goods and services provided to the Claremont Football Club Inc. prior to the end of the financial year and which are unpaid. Due to their short-term nature they are measured at amortised cost and are not discounted. The amounts are unsecured and are usually paid within 30 days of recognition.

#### **Employee benefits**

#### Short-term employee benefits

Liabilities for wages and salaries, including non-monetary benefits, annual leave and long service leave expected to be settled wholly within 12 months of the reporting date are measured at the amounts expected to be paid when the liabilities are settled.

#### Other long-term employee benefits

The liability for annual leave and long service leave not expected to be settled within 12 months of the reporting date are measured at the present value of expected future payments to be made in respect of services provided by employees up to the reporting date using the projected unit credit method. Consideration is given to expected future wage and salary levels, experience of employee departures and periods of service. Expected future payments are discounted using market yields at the reporting date on national government bonds with terms to maturity and currency that match, as closely as possible, the estimated future cash outflows.

#### Defined contribution superannuation expense

Contributions to defined contribution superannuation plans are expensed in the period in which they are incurred.

#### Note 1. Significant accounting policies (continued)

#### Fair value measurement

When an asset or liability, financial or non-financial, is measured at fair value for recognition or disclosure purposes, the fair value is based on the price that would be received to sell an asset or paid to transfer a liability in an orderly transaction between market participants at the measurement date; and assumes that the transaction will take place either: in the principal market; or in the absence of a principal market, in the most advantageous market.

Fair value is measured using the assumptions that market participants would use when pricing the asset or liability, assuming they act in their economic best interests. For non-financial assets, the fair value measurement is based on its highest and best use. Valuation techniques that are appropriate in the circumstances and for which sufficient data are available to measure fair value, are used, maximising the use of relevant observable inputs and minimising the use of unobservable inputs.

#### Goods and Services Tax ('GST') and other similar taxes

Revenues, expenses and assets are recognised net of the amount of associated GST, unless the GST incurred is not recoverable from the tax authority. In this case it is recognised as part of the cost of the acquisition of the asset or as part of the expense.

Receivables and payables are stated inclusive of the amount of GST receivable or payable. The net amount of GST recoverable from, or payable to, the tax authority is included in other receivables or other payables in the statement of financial position.

Cash flows are presented on a gross basis. The GST components of cash flows arising from investing or financing activities which are recoverable from, or payable to the tax authority, are presented as operating cash flows.

Commitments and contingencies are disclosed net of the amount of GST recoverable from, or payable to, the tax authority.

#### **Comparative Figures**

When required by Accounting Standards, comparative figures have been adjusted to conform to changes in presentation for the current year.

#### Going Concern

The financial statements have been prepared on a going concern basis which contemplates the continuity of normal business activities and the realisation of assets and the settlement of liabilities in the ordinary course of business.

For the year ended 31 October 2024, the Club generated a Net Surplus of \$177,885 (2023: \$164,896) and had cash inflows from operating activities of \$53,139 (2023: \$263,587).

The Board has prepared a budget, which indicates that the Club will have sufficient cash flows to meet all commitments and working capital requirements for the 12 month period from the date of signing this financial report. On this basis the Board is satisfied that the going concern basis of preparation is appropriate.

### Note 2. Critical accounting judgments, estimates and assumptions

The preparation of the financial statements requires management to make judgments, estimates and assumptions that affect the reported amounts in the financial statements. Management continually evaluates its judgments and estimates in relation to assets, liabilities, contingent liabilities, revenue and expenses. Management bases its judgments, estimates and assumptions on historical experience and on other various factors, including expectations of future events, management believes to be reasonable under the circumstances. The resulting accounting judgments and estimates will seldom equal the related actual results. The judgments, estimates and assumptions that have a significant risk of causing a material adjustment to the carrying amounts of assets and liabilities (refer to the respective notes) within the next financial year are discussed below.

### Estimation of useful lives of assets

Claremont Football Club Inc. determines the estimated useful lives and related depreciation and amortisation charges for its property, plant and equipment. The depreciation and amortisation charge will increase where the useful lives are less than previously estimated lives, or technically obsolete or non-strategic assets that have been abandoned or sold will be written off or written down.

Impairment of non-financial assets other than goodwill and other indefinite life intangible assets Claremont Football Club Inc. assesses impairment of non-financial assets other than goodwill and other indefinite life intangible assets at each reporting date by evaluating conditions specific to Claremont Football Club Inc. and to the particular asset that may lead to impairment. If an impairment trigger exists, the recoverable amount of the asset is determined. This involves fair value less costs of disposal or value-in-use calculations, which incorporate a number of key estimates and assumptions.

### Employee benefits provision

As discussed in note 1, the liability for employee benefits expected to be settled more than 12 months from the reporting date are recognised and measured at the present value of the estimated future cash flows to be made in respect of all employees at the reporting date. In determining the present value of the liability, estimates of attrition rates and pay increases through promotion and inflation have been taken into account.

### Note 3. Revenue

	2024	2023
	\$	\$
<i>Sales revenue</i> Bar & Functions	645,785	600,007
Fundraising	244,775	224,711
Marketing and Sponsorship	557,778	524,827
Membership Fees	67,729	63,824
	1,516,067	1,413,369
<i>Other revenue</i> Facilities Income		
	189,714	163,243
Talent Development	89,377	72,567
WAFC Grants	882,879	940,413
Administration Income	58,340	57,084
Football Operations Income	241,727	181,879
Other revenue	644,768	586,028
Government Assistance Grant	-	5,000
	2,106,805	2,006,214
Revenue	3,622,872	3,419,583

### Note 4. Cash and cash equivalents

### 4a. Reconciliation of cash

Cash at the end of the financial year as shown in the statement of cash flows is reconciled to items in the statement of financial position as follows:

	2024	2023
	\$	\$
Cash and cash equivalents	1,830	1,291
Cash at bank and on deposit	451,536	437,163
	453,366	438,454

### 4b. Reconciliation of cash flow from operations with profit

	2024	2023
	\$	\$
Surplus from ordinary Activities Non-cash flows in profit	177,885	164,896
Depreciation Change in Working Capital	57,927	63,644
(Increase)/Decrease in accounts receivable	(209,444)	(9,388)
(Increase)/Decrease in other receivables	6,218	-
(Increase)/Decrease in inventories	(14,726)	4,632
Increase/(Decrease) in accounts payable	32,352	(17,619)
Increase/(Decrease) in provisions	(5,083)	7,077
Increase/(Decrease) in unearned income	8,010	50,346
	53,139	263,588

### Note 5. Trade and other receivables

	2024 \$	2023 \$
Trade receivables	122,277	45,386
Provision for doubtful debts	(3,000)	(3,000)
Other receivables and prepayments	233,449	100,896
	352,726	143,282

### Trade and other receivables ageing summary

	Gross amount	Past due and impaired	<30	31 - 60	61 - 90	> 90	Within initial trade terms
2024	\$	\$	\$	\$	\$	\$	\$
Trade receivables	122,277	-	120,193	-	-	2,085	122,277
Other receivables and prepayments	233,449	-	166,265	-	-	67,183	233,449
-	355,726	-	286,458	-	-	69,268	355,726
	Gross amount	Past due and impaired	<30	31 - 60	61 - 90	> 90	Within initial trade terms
2023	\$	\$	\$	\$	\$	\$	\$
Trade receivables	45,386	-	41,096	2,090	2,200	-	45,386
Other receivables and prepayments	100,896	-	36,616	-	-	64,280	100,896
_	146,282	-	77,712	2,090	2,200	64,280	146,282

(a) Terms and conditions

Terms and conditions relating to the above financial instruments:

Trade receivables are non-interest bearing and generally on 30 day terms. (i)

(ii) Other receivables and prepayments are non-interest bearing and have repayment terms between 30 and 90 days, except for amount related to term deposits associated with Women's football and the EB Cook medal which are of longer duration and attract interest.

Related party receivables are non-interest bearing and are on 30 day terms. (iii)

### Note 6. Inventories 2024 2023 \$ Items held for resale (i) Bar and 47,058 33,864 Canteen Stock Merchandise Stock on Hand 17,411 15,878 64,468 49,742

(i) There is no deed of consignment over inventories as at 31 October 2024 (2023: nil)

\$

### Claremont Football Club Inc. Statement of financial position As at 31 October 2024

### Note 7. Non Current Assets

	2024	2023
	\$	\$
Property, Plant and Eqiupment		
Redevelopment - at cost	544,105	544,105
Less Accumulated depreciation	(94,989)	(83,690)
	449,117	460,415
Furniture and fittings - at cost	383,199	379,266
Less Accumulated depreciation	(72,993)	(59,584)
	310,206	319,682
Plant and equipment - at cost	563,548	544,953
Less Accumulated depreciation	(462,435)	(437,602)
	101,114	107,351
Leased assets - at cost	183,474	183,474
Less Accumulated depreciation	(150,306)	(141,918)
	33,168	41,556
Total property, plant and equipment at written down value	893,604	929,004

### **Reconciliation of movements**

Reconciliation of the carrying amounts of property, plant and equipment at the beginning and end of the current and previous financial year.

Redevelopment		
Carrying amount at beginning	460,415	472,756
Additions	-	(779)
Depreciation expense	(11,298)	(11,562)
Carrying amount at end	449,117	460,415
Furniture and Fittings		
Carrying amount at beginning	319,682	210,231
Additions	3,933	120,800
Depreciation expense	(13,409)	(11,349)
Carrying amount at end	310,206	319,682
Plant and Equipment		
Carrying amount at beginning	107,351	105,789
Additions	18,595	31,423
Depreciation expense	(24,833)	(29,861)
Carrying amount at end	101,114	107,351
Leased Assets		
Carrying amount at beginning	41,556	52,428
Additions	-	-
Depreciation expense	(8,388)	(10,872)
Carrying amount at end	33,168	41,556

### **Redevelopment Activities**

In 2017, the Club completed redevelopment activities at Claremont Oval pursuant to an agreement with LandCorp whereby the parties agreed to the cancellation of the Club's lease, and granted freehold title of the Clubhouse land to the Club on a conditional use basis. Redevelopment Activities were funded by Landcorp, up to an amount of \$16.5m, and have not been reflected in this financial report.

As part of the redevelopment, and pursuant to an agreement between the Club, the Town of Claremont and the purchaser of the land immediately to the north of the Club's facilities, the Club was entitled to 81 car bays. In 2021, the construction of the 81 car bays in the basement of the building to the north of the Club's facilities was completed. The Club made a contribution (funded by Landcorp) of \$1m to the cost of their construction. The value of these car bays has not been reflected in this financial report.

### Maintenance Fund

During 2018, the excess land to the North of the Club facilities was sold by the Government and \$1.5m of the proceeds was granted to the Club pursuant to the terms of a Trust Deed.

Under the terms of the Trust Deed, the Club is required to keep these proceeds, and any interest earned, in an auditable Trust Account. The funds held in the Trust Account (separate to the financial statements) may only be applied to the costs of repairing, maintaining, and renewing the Club's premises in accordance with an Asset Management Plan that has been approved by the Government.

During the year, \$107,456 was expended by the Club on such repairs and maintenance. Of this amount, no funds were sourced from the Trust Account, with the entirety of such repairs and maintenance being funded by operating cashflows. At year end, the closing balance of the Trust Account was \$1,601,716.

### Note 8. Trade and other payables

	2024	2023
	\$	\$
Trade payables	51,117	26,506
BAS payable	88,690	81,448
Accrued expenses	14,643	15,908
Other payables	82,023	74,026
	236,473	197,888

### Note 9. Employee benefits provisions

	2024	2023
	\$	\$
Employee benefits – current	96,908	103,518
Employee benefits – non-current	2,987	1,461
	99,895	104,979

### Note 10. Financial Liabilities

	2024 \$	2023 \$
Hire Purchase - current	9,157	15,699
Hire Purchase - non-current	-	9,173
	9,157	24,872

### Note 11. Unearned Income

	2024	2023
	\$	\$
Income in Advance	143,827	135,817
	143,827	135,817

### Note 12. Contingent Liabilities

Claremont Football Club Inc. had no contingent liabilities as at 31 October 2024 and 31 October 2023.

### Note 13. Related party transactions

### Transactions with related parties

*The following related party transactions were incurred in 2024*. Jeremy Sims \$1,029 paid to Jeremy Sims in relation to reimbursement of repairs and maintenance expenditure and lighting upgrade expenditure

### Receivable from and payable to related parties

There were no trade receivables from or trade payables to related parties (excluding payroll related items) at the current and previous reporting date.

### Loans to/from related parties

There were no loans to or from related parties at the current and previous reporting date.

### Note 14. Events after the reporting period

No matter or circumstance has arisen since 31 October 2024 that has significantly affected or may significantly affect Claremont Football Club Inc.'s operations, the results of those operations, or Claremont Football Club Inc.'s state of affairs in future financial years.

### Claremont Football Club Inc. Directors' Declaration For the year ended 31 October 2024

In the Directors' opinion:

- the attached financial statements and notes comply with the Australian Accounting Standards - Simplified Disclosure Requirements, the Associations Incorporation Act 2015 (WA) and associated regulations;
- the attached financial statements and notes give a true and fair view of Claremont Football Club Inc.'s financial position as at 31 October 2024 and of its performance for the financial year ended on that date; and
- there are reasonable grounds to believe that Claremont Football Club Inc. will be able to pay its debts as and when they become due and payable.

On behalf of the Directors

C Grant Pove President

Brian Beresford Vice President

4th December 2024 Perth

### HALL CHADWICK

### INDEPENDENT AUDITOR'S REPORT TO THE MEMBERS OF CLAREMONT FOOTBALL CLUB INC

### **Qualified Opinion**

We have audited the accompanying financial report, of Claremont Football Club Inc ("the Club"), which comprises the statement of financial position as at 31 October 2024, statement of changes in equity, the statement of profit or loss and other comprehensive income and the statement of cash flows for the year ended on that date, notes comprising a summary of significant accounting policies and other explanatory information, and the directors' declaration.

In our opinion, except for the matters described in the Basis for Qualified Opinion section of our report, the financial report of Claremont Football Club Inc is in accordance with the club constitution, including:

- (i) giving a true and fair view of the company's financial position as at 31 October 2024 and of its performance for the year ended on that date; and
- (ii) complying with Australian Accounting Standards Simplified Disclosure Requirements, the Associations Incorporation Act 2015 (WA) and associated regulations.

### **Basis for Qualified Opinion**

### **Revenue Recognition**

As is common for organisations of this type, it is not practicable for the Club to maintain an effective system of internal control over cash receipts and payments until their initial entry in the accounting records. Our audit relating to these items was therefore limited to the amounts recorded in the accounts.

### **Redevelopment Activities**

We draw attention to Note 7 in the financial report with respect to the Club's redevelopment activities completed in 2017. The funds received and spent on these activities have not been accounted for in this financial report, as such our audit procedures have been limited to that presented in the financial report. As a result, we have not obtained appropriate audit evidence to provide a basis for an audit opinion on the redevelopment activities and the effect of these has not been determined on the financial performance, position and cash flows of the Club.

We conducted our audit in accordance with Australian Auditing Standards. Those standards require that we comply with relevant ethical requirements relating to audit engagements and plan and perform the audit to obtain reasonable assurance about whether the financial report is free from material misstatement. Our responsibilities under those standards are further described in the *Auditor's Responsibilities for the Audit of the Financial Report* section of our report. We are independent of the Club in accordance with the ethical requirements of the Accounting Professional and Ethical Standards Board's *APES 110 Code of Ethics for Professional Accountants* (the Code) that are relevant to our audit of the financial report in Australia. We have also fulfilled our other ethical responsibilities in accordance with the Code.

We believe that the audit evidence we have obtained is sufficient and appropriate to provide a basis for our qualified opinion.



An Association of Independent

A Member of PrimeGlobal

Accounting Firms

PERTH • SYDNEY • MELBOURNE • BRISBANE • ADELAIDE • DARWIN Hall Chadwick WA Audit Pty Ltd ABN 33 121 222 802 28 Liability limited by a scheme approved under Professional Standards Legislation. Hall Chadwick Association is a national group of independent Chartered Accountants and Business Advisory firms.

PO Box 1288 Subiaco WA 6904 283 Rokeby Rd Subiaco WA 6008 T: +61 8 9426 0666

### HALL CHADWICK

### Other Information

The directors are responsible for the other information. The other information comprises the information included in the Club's annual report for the year ended 31 October 2024, but does not include the financial report and our auditor's report thereon.

Our opinion on the financial report does not cover the other information and accordingly we do not express any form of assurance conclusion thereon.

In connection with our audit of the financial report, our responsibility is to read the other information and, in doing so, consider whether the other information is materially inconsistent with the financial report or our knowledge obtained in the audit or otherwise appears to be materially misstated.

If, based on the work we have performed, we conclude that there is a material misstatement of this other information, we are required to report that fact. We have nothing to report in this regard.

### Directors' Responsibility for the Financial Report

The directors of the Club are responsible for the preparation of the financial report that gives a true and fair view and have determined that the basis of preparation described in Note 1 to the financial report is appropriate to meet the requirements of the Club's constitution and Associations Incorporation Act (WA) 2015 and is appropriate to meet the needs of the members. The directors' responsibility also includes such internal control as the directors determine is necessary to enable the preparation of the financial report that gives a true and fair view and is free from material misstatement, whether due to fraud or error.

In preparing the financial report, the directors are responsible for assessing the ability of the Club to continue as a going concern, disclosing, as applicable, matters related to going concern and using the going concern basis of accounting unless the directors either intend to liquidate the Club or to cease operations, or has no realistic alternative but to do so.

Those charged with governance are responsible for overseeing the entity's financial reporting process.

### Auditor's Responsibilities for the Audit of the Financial Report

Our responsibility is to express an opinion on the financial report based on our audit. Our objectives are to obtain reasonable assurance about whether the financial report as a whole is free from material misstatement, whether due to fraud or error, and to issue an auditor's report that includes our opinion. Reasonable assurance is a high level of assurance, but is not a guarantee that an audit conducted in accordance with the Australian Auditing Standards will always detect a material misstatement when it exists. Misstatements can arise from fraud or error and are considered material if, individually or in the aggregate, they could reasonably be expected to influence the economic decisions of users taken on the basis of this financial report.

As part of an audit in accordance with the Australian Auditing Standards, we exercise professional judgement and maintain professional scepticism throughout the audit. We also:

 Identify and assess the risks of material misstatement of the financial report, whether due to fraud or error, design and perform audit procedures responsive to those risks, and obtain audit evidence that is sufficient and appropriate to provide a basis for our opinion. The risk of not detecting a material misstatement resulting from fraud is higher than for one resulting from error, as fraud may involve collusion, forgery,



intentional omissions, misrepresentations, or the override of internal control.

- Obtain an understanding of internal control relevant to the audit in order to design audit procedures that
  are appropriate in the circumstances, but not for the purpose of expressing an opinion on the effectiveness
  of the Club's internal control.
- Evaluate the appropriateness of accounting policies used based on the accounting policies disclosed in Note 1 and the reasonableness of accounting estimates and related disclosures made by the directors.
- Conclude on the appropriateness of the directors' use of the going concern basis of accounting and, based on the audit evidence obtained, whether a material uncertainty exists related to events or conditions that may cast significant doubt on the Club's ability to continue as a going concern. If we conclude that a material uncertainty exists, we are required to draw attention in our auditor's report to the related disclosures in the financial report or, if such disclosures are inadequate, to modify our opinion. Our conclusions are based on the audit evidence obtained up to the date of our auditor's report. However, future events or conditions may cause the Club to cease to continue as a going concern.
- Evaluate the overall presentation, structure and content of the financial report, including the disclosures, and whether the financial report represents the underlying transactions and events in a manner that achieves fair presentation.
- Obtain sufficient appropriate audit evidence regarding the financial information of the entities or business activities within the Club to express an opinion on the financial report. We are responsible for the direction, supervision and performance of the Club audit. We remain solely responsible for our audit opinion.

We communicate with the directors regarding, among other matters, the planned scope and timing of the audit and significant audit findings, including any significant deficiencies in internal control that we identify during our audit.

We also provide the directors with a statement that we have complied with relevant ethical requirements regarding independence, and to communicate with them all relationships and other matters that may reasonably be thought to bear on our independence, and where applicable, related safeguards.

Gall Chadwick

HALL CHADWICK WA AUDIT PTY LTD

Bell

D M BELL CA Director

Dated this 4th day of December 2024



To the Board of Directors,

### AUDITOR'S INDEPENDENCE DECLARATION UNDER S.80 OF THE ASSOCIATIONS INCORPORATIONS ACT 2015

As lead audit director for the audit of the financial statements of Claremont Football Club Inc for the year ended 31 October 2024, I declare that to the best of my knowledge and belief, there have been no contraventions of:

- the auditor independence requirements of the Associations Incorporation Act (WA) 2015 in relation to the audit; and
- any applicable code of professional conduct in relation to the audit.

Yours Faithfully

Gall Chadwick

HALL CHADWICK WA AUDIT PTY LTD

Dated this 4<sup>th</sup> day of December 2024 Perth, Western Australia

Bell.

D M BELL CA Director

Independent Member of

PERTH • SYDNEY • MELBOURNE • BRISBANE • ADELAIDE • DARWIN

28 Liability limited by a scheme approved under Professional Standards Legislation. Hall Chadwick Association is a national group of independent Chartered Accountants and Business Advisory firms.

PO Box 1288 Subiaco WA 6904 283 Rokeby Rd Subiaco WA 6008 T: +61 8 9426 0666

The Association of Advisory and Accounting Firms

**Prime**Global

hallchadwickwa.com.au



### CLAREMONT FOOTBALL CLUB'S BY THE NUMBERS 2024



e-newsletter compared to 2023

### 2024 LEAGUE PLAYING SQUAD



BACK ROW	Declan Hardisty, Jasper Peace, Jack Maibaum, Anthony Davis, West Love, Kieran Gowdie, Ben Clarke, Sam Van Rooyen, Coen Jackman, Louis Passera
STANDING	Kepler Bradley (Football Operations Manager), Alec Waterman, Oliver Sheldrick, Josh Howard, Hamish Davis, Alex Manuel, Bailey Rogers, Callan England, Anthony Jones (Backline Coach), Keith Millband (Team Manager)

- SEATED Glenn McCallum (Fowardline Coach), Chloe Phelps (Physiotherapist), Sam Alvarez, Ronin O'Connor (Vice Captain), Oliver Eastland (Vice Captain), Ashley Prescott (Senior Coach), Declan Mountford (Captain), Ben Elliott, Jye Bolton, Katie Hanrahan (Head Trainer), Ben Dyer (Stoppages/Senior Assistant Coach).
- FRONT ROW Joel Western, Tyron Smallwood, Manguru Frederick, Menno Inverarity, Talon Delacey, Bailey Banfield, Mitch Barron, Zac Mainwaring, Jack Musika

### 2024 RESERVES PLAYING SQUAD



BACK ROW Zane Sumich, Jack Maibaum, Ben Clarke, George Graham, Max Rohr, Jack Burton, West Love, Kieran Gowdie, Dylan Mulligan, Sam Van Rooyen, Jasper Peace.

- **STANDING** Mark Cossom (Assistant Coach), Heath Ravenhill, Darcy Redman, Sam Gilbey, Ronin O'Connor, Coen Jackman, Tristan Ballard, Riley Disisto, Joe Matthews, Harry Cole, Louis Passera, Zane Verbruggen, Keith Millband (Team Manager)
- SEATED Chloe Phelps (Physiotherapist), Kai Dehavilland, Bailey Van der Struyf, Talon Delacey, Sean Williams, Kepler Bradley (Football Operations Manager), Menno Inverarity, Sullivan Moody, Louis Wilson, Ben Elliott, Katie Hanrahan (Head Trainer)
- FRONT ROW Jack Musika, Edward Greenaway, Tyron Smallwood, Oliver Sheldrick, Bailey Banfield, Mitch Barron, Max Mumme, Ben Evans, Kim Kantilla

### 2024 COLTS PLAYING SQUAD



- BACK ROW Brady Foster, Jaxon Douglas, Nicholas Cameron, Clay Michael, Campbell Knox, Joseph Hopkyns, Clancy Dennis, Lucas Ravenhill, Aiden Riddle, Cody Curtin, Oliver Pentony, Blake Panizza, Zac Morphett, Charlie Banfield, Rory Luscombe, Tait Hartfield, George Stoney
- STANDING Charlie Cossom, Jezurahn Balacky, Noah Blakeney, Cody Angove, Jed Hewitt, Samson Jennings-Hopkins, Noah Mellody, Will Duplock, Oscar Willis, Hugh Boxshall, Baxter Robertson, Liam Mcdonnell, Zac Strickland, Zach Palmer, Tom Massey, Lachlan Cattalini, Joshua Grahame, Max Eldon, Kyle Rowstron, Sam Bevan (Assistant Coach)
- SEATED Andie Fagan (Assistant Coach), Jordan Smith (Talent Manager), Will Hayes, Will Wildberger, Harper Banfield, Cambell Johnston, Hamish Davis (Captain), Ricki Smith (Head Coach), Austin Van Der Struyf (Captain), Wim Parker, James Taskunas, Max Burbury, Jackson Cattalini, Beth Ewens (Head Trainer), Owen Thomas (Runner)
- FRONT ROW Max Hansen-Knarhoi, Carter Bryant, Jackson Muir, Reuben Keane, Luke Pynes, Massey Doolan, Kody Katauskas, Charlie Cotter, Aidan Kavanagh, Tom Cossom, Patrick Mcauliffe, William Thomas, Lachlan Cale
  - ABSENT Charlie Anning, Bailey Banfield, Hamish Brogan, Val Davies, West Jones, Nicolas Langsford, Will Malajczuk, Ben Mansell, Fletcher Mcintosh, Sullivan Moody, Damien Newry, Preston Patrick, Jett Sibosado, Cooper Trovarello, Jaezari Wynne, Mika Berman (S&C Coach), Jack Bradshaw (Assistant Coach), Ritchie Hore (Assistant Coach), Ben Rushforth (Physiotherapist), Adam Spencer (Assistant Coach), Bern Willett (Team Manager)

### 2024 FUTURES PLAYING SQUAD



BACK ROW	Harry Brooks,	Merlin Bew,	Campbell Elliott,	Zane Levy,	Oscar Hams,	Charlie	Bedbrook,	Benji Van	Rooyen,	Ryan	Warner,	Linkin	Eaton,	Seb
	Solomon, Jake	Daw, Elijah I	wn.				,		2					

- **STANDING** Ben Stone, Griffin Naisbitt, Sam Irving, Linus Keane, Sonny Garlick, Marley Pomare, Noah Blakeney, Joshua Engelhard, Tom Ahern, Ashton Gibson, Toby Hewitt, Harry Prentice, Ezra Fejo, Zachary Pentony.
- SEATED Andie Fagan (Asst. Coach), Brett Wenn (Asst. Coach), Isaac Spencer, Ciaran Doyle, Fletcher Farr, Harper Banfield, George Gale, Ben Willett (Head Coach), Tom Brown, Sam Gallagher, Tyson Edwards, Beau Katauskas, Thomas Frediani, Ben Thomasian (S&C Coach), Jordan Smith (Talent Manager)
- FRONT ROW Hudson Ramm, Kai Bardetta, Jed Elson, Noah Braun, Heath Mellody, Jackson Muir, Damien Newry, Cooper Trovarello, Tom Sadgrove, Elwood Wade, Maxim Albrecht, Ben MacGregor
  - ABSENT Sonny Gosling, Yousef Maitieg, Alec Waterman (Asst. Coach).

### 2024 WOMENS PLAYING SQUAD



- BACK ROW Cindy Farinosi (Rogers Cup Team Manager), India Bonadeo, Estella Weir, Hannah Seaborn, Brooke Whyte, Lauren Hutton, Bec Anderson, Jenna Hawker, Laura Bruen, Amalie Moe, Anjelique Raison, Claudia Wright, Eva Campo, Abby Maynard, Savannah Muir-Thompson, Lili-May Rowbotham, Evie Edwards, Darren Rosenberg (Mindset Coach)
- **STANDING** Sharon Mulligan (Development Coach), Charmaine Rogers (Assistant Coach), Jessie McCarthy, Lucy Breeze, Sienna McLaren, Charlotte Tompkin, Charlotte Adams, Bridie Garlick, Emma Linton, Hayley Colvin, Mia Jackson, Juliet Kelly, Tazma Hutson, Laura Cinanni, Eva O'Donnell, Jade Boekeman, Skye Sutherland, Rio Angus, Jess Rava, Natalie Szelid (Rogers Cup Coach), Jodie Mills (Team Manager)
- SEATED ROW Lucinda Fransen (Rogers Cup Assistant Coach), Claire Ortlepp, Kate Orme, Emily Bonser, Matilda Husband, Jayme Harken, Rachel Ortlepp (Co-Captain), Jack Schwarze (Coach), Adele Arnup (Co-Captain), Jacinta Valentini, Taylah Orzel, Kobi Nichols, Bec Tuckey, Daniel Kadlec (High Performance Manager), Rhianna Burgess (S&C Coach), Beau McCormack (Assisstant Coach).
- KNEELING Zoe Spanghero (Runner), Amberly Osborne, Nevada Croft, Jemimah Port, Ella Gilbey, April Armstrong, Georgie Gibbs, Jess Freame, Lucy Short (Rogers Cup Runner), Ruby Bell, Amy Evans, Jayde Musika, Jasmine Cookson (Rogers Cup Assistant Coach)
- FRONT ROW Annalise Fielding, Sophia Fasolo, Cailyn Bennett, May Nicholson, Sophia Nardi, Esther Cooney, Charlotte Viney



### MARGARET RIVER'S FOUNDING WINE ESTATE

Proudly supporting Claremont Football Club

TASTING BAR • WINE LOUNGE • RESTAURANT • THE VAULT • ART GALLERY • TOURS Open Daily 10AM - 5PM Caves Road (Cnr Tom Cullity Drive), Cowaramup WA 6284 Phone 9756 5000 Restaurant Reservations 9756 5050 Website vassefelix.com.au





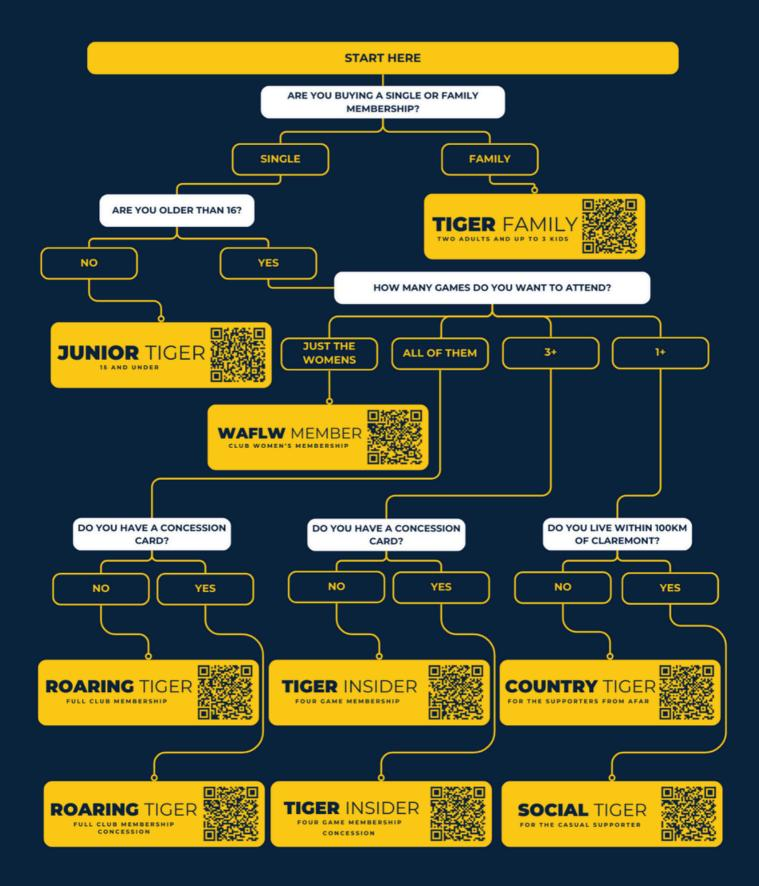
- Eva Campo, Bridie Garlick, Kate Orme, Rebecca Tuckey, Bec Anderson, Matilda Husband, Jess Ritchie, Kobi Nichols, Lauren Hutton, Laura Cinanni, Juliet Kelly, Sarah Viney **BACK ROW** 
  - Jayme Harken, Charlotte Adams, Emily Bonser, Taylah Orzel, Rachel Ortlepp (Co-Captain), Jack Schwarze (Coach), Adele Arnup (Co-Captain), Jacinta Valentini, Claudia Wright, Claire Ortlepp FRONT ROW

# 2024 CLAREMONT COLTS' PREMIERSHIP TEAM



FRONT ROW Max Hansen-Knaroi, Luke Pynes, Will Wildberger, Tom Cossom, Hamish Davis (Co-Captain), Ricki Smith (Coach), Austin van der Struyf (Co-Captain), Charlie Cotter, Rory Luscombe, Jett Sibosado

### WHICH TIGER ARE YOU? TAKE OUR 30 SECOND QUIZ TO FIND OUT





## RESS

Proud partners of the Claremont Football Club since 2017